

MSUD valve plug CI-9.4mm with cable

PVC 3x0.75 gy 10m

MSUD Form CI (9.4 mm) 24 V AC/DC ±25% LED and suppression

Further cable lengths on request.

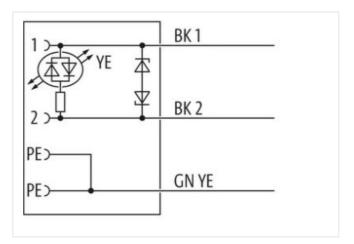
Plastic housings with good resistance against chemicals and oils.

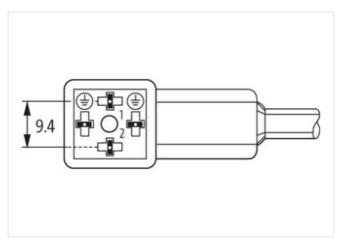
The resistance to aggressive media should be individually tested for your application. Further details on request.

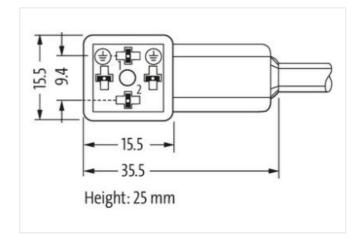
Link to Product

Illustration









Product may differ from Image



Cable length 10 m

Side 1

0,4 Nm Tightening torque

The information in this Product-PDF has been compiled with the utmost care.

Liability for the correctness completeness and topicality of the information is restricted to gross negligence. Version: 2024-06-18



Thread МЗ Commercial data ECLASS-6.0 27279218 ECLASS-7.0 27279218 ECLASS-8.0 27279218 ECLASS-9.0 27060311 ECLASS-10.1 27060312 ECLASS-11.1 27060312 ECLASS-12.0 27060312 ETIM-5.0 EC001855 85444290 customs tariff number GTIN 4048879115377 Packaging unit **Electrical data** Drop-out delay time max. 20 ms Electrical data | Supply Operating voltage AC 24 V Operating voltage AC min. 19,2 V Operating voltage AC max. 28,8 V Operating voltage DC 24 V Operating voltage DC min. 18 V Operating voltage DC max. 30 V Cut-off peak voltage max. 55 V Current operating per contact max. 4 A Device protection | Electrical Degree of protection (EN IEC 60529) IP67 Additional condition protection degree inserted, screwed Rated surge voltage 0,8 kV Mechanical data | Material data Color housing black Material housing Plastic Mechanical data | Mounting data Mounting method inserted, screwed Environmental characteristics | Climatic Operating temperature min. -25 °C Operating temperature max. 85 °C Additional condition temperature range depending on cable quality Important installation notes Note on strain relief Protect the connectors by suitable measures from mechanical loads, e.g. by the usage of cable ties. Attention: Observe the permissible bending radii when laying cables, as the IP protection class can be Note on bending radius endangered by excessive bending forces. Installation | Cable wire arrangement black 1, black 2, green-yellow Cable identification 216 Cable Type Printing color of wire insulation white (isolation black) Jacket Color gray Amount stranding Stranding 3 wires twisted black 1, black 2, green-yellow wire arrangement

The information in this Product-PDF has been compiled with the utmost care.

Cable weigth

Liability for the correctness completeness and topicality of the information is restricted to gross negligence. Version: 2024-06-18

63,8 g/m



Material jacket	PVC
Shore hardness jacket	80 ± 5 Shore A
Freedom from ingredients (jacket)	lead-free, cadmium-free, CFC-free, silicone-free
Outer-diameter (jacket)	5,9 mm
Tolerance outer diameter (sheath)	±5%
Material wire insulation	PVC
Amount wires	3
Outer diameter insulation	1,8 mm
Outer diameter tolerance core insulation	±5%
Shore hardness wire insulation	43 ± 5 Shore D
Material properties wire insulation	good machinability
Ingredient freeness wire insulation	lead-free, cadmium-free, CFC-free, silicone-free
Printing color of wire insulation	white (isolation black)
Amount strands (wire)	24
Diameter of single wires	0,2 mm
Conductor crosssection (wire)	0,75 mm²
Material conductor wire	Stranded copper wire, bare
Conductor type (wire)	Strand class 5
Max. rated voltage (conductor - conductor)	500 V
Max. rated voltage (conductor - ground)	300 V
Current load capacity (standard)	to DIN VDE 0298-4
Current load capacity min. wire	12 A
Electrical resistance line constant wire	26 Ω/km @ 20 °C
AC withstand voltage (wire - wire)	3 kV @ 60 s
Power frequency withstand voltage (wire - jacket)	3 kV @ 60 s
Min. operating temperature (static)	-30 °C
Max. operating temperature (fixed)	70 °C
Operating temperature min. (dynamic)	-5 ℃
Operating temperature max. (dynamic)	70 °C
Flame resistance	UL 1581 § 1090 IEC 60332-2-2 UL 1581 § 1100 FT2
chemical resistance	Good, application-related testing
Gasoline resistance	Good, application-related testing
Oil resistance	Good, application-related testing DIN EN 60811-404
Bending radius (fixed)	5 x Outer diameter
Bending radius (dynamic)	10 x Outer diameter