## SIEMENS

## Data sheet

## 3SU1153-0AB40-1BA0



Illuminated pushbutton, 22 mm, round, metal, shiny, green, pushbutton, flat, momentary contact type, with holder, 1 NO, LED module with integrated LED 110 V AC, screw terminal

product brand name	SIRIUS ACT				
product designation	Illuminated pushbuttons				
design of the product	Complete unit				
product type designation	3SU1				
product line	Metal, shiny, 22 mm				
manufacturer's article number					
<ul> <li>of supplied contact module at position 1</li> </ul>	<u>3SU1400-1AA10-1BA0</u>				
of supplied LED module	<u>3SU1401-1BC40-1AA0</u>				
<ul> <li>of the supplied holder</li> </ul>	<u>3SU1550-0AA10-0AA0</u>				
<ul> <li>of the supplied actuator</li> </ul>	<u>3SU1051-0AB40-0AA0</u>				
number of command points	1				
Actuator					
design of the actuating element	Button, flat				
principle of operation of the actuating element	momentary contact type				
product extension optional light source	Yes				
color of the actuating element	green				
material of the actuating element	plastic				
shape of the actuating element	round				
outer diameter of the actuating element	29.45 mm				
number of contact modules	1				
Front ring					
product component front ring	Yes				
design of the front ring	Standard				
material of the front ring	Metal, high gloss				
color of the front ring	silver				
Holder					
material of the holder	Plastic				
Display					
number of LED modules	1				
General technical data					
product function positive opening	No				
product component light source	Yes				
insulation voltage rated value	320 V				
degree of pollution	3				
type of voltage of the operating voltage	AC/DC				
surge voltage resistance rated value	4 kV				
protection class IP	IP66, IP67, IP69(IP69K)				
of the terminal	IP20				
degree of protection NEMA rating	1, 2, 3, 3R, 4, 4X, 12, 13				
shock resistance					

according to IEC 60068-2-27	sinusoidal half-wave 15g / 11 ms
vibration resistance	10 - 500 Hz; 5z
according to IEC 60068-2-6	10 500 Hz: 5g
operating frequency maximum	3 600 1/h 3 000 000
mechanical service life (operating cycles) typical	10 000 000
electrical endurance (operating cycles) typical thermal current	10 A
reference code according to IEC 81346-2	S
continuous current of the C characteristic MCB	10 A; for a short-circuit current smaller than 400 A
continuous current of the guick DIAZED fuse link	10 A
continuous current of the DIAZED fuse link gG	10 A
Substance Prohibitance (Date)	10/01/2014
operating voltage	
• at AC	
— at 50 Hz rated value	5 500 V
— at 60 Hz rated value	5 500 V
• at DC rated value	5 500 V
Power Electronics	
contact reliability	One maloperation per 100 million (17 V, 5 mA), one maloperation per 10 million
0	(5 V, 1 mA)
Supply voltage	40
type of voltage of the supply voltage of the light source	AC
supply voltage of the light source at AC	110.1/
<ul> <li>at 50 Hz rated value</li> <li>at 60 Hz rated value</li> </ul>	110 V 110 V
at 60 HZ rated value Control circuit/ Control	
inrush current of LED module maximum	3 A
Auxiliary circuit	
design of the contact of auxiliary contacts	Silver alloy
number of NC contacts for auxiliary contacts	0
number of NO contacts for auxiliary contacts	1
Connections/ Terminals	
type of electrical connection	screw-type terminals
<ul> <li>of modules and accessories</li> </ul>	Screw-type terminal
type of connectable conductor cross-sections	
	2x (0.5 0.75 mm²)
type of connectable conductor cross-sections	2x (0.5 0.75 mm²) 2x (1.0 1.5 mm²)
type of connectable conductor cross-sections <ul> <li>solid with core end processing</li> </ul>	
<ul> <li>type of connectable conductor cross-sections</li> <li>solid with core end processing</li> <li>solid without core end processing</li> </ul>	2x (1.0 1.5 mm <sup>2</sup> )
<ul> <li>type of connectable conductor cross-sections</li> <li>solid with core end processing</li> <li>solid without core end processing</li> <li>finely stranded with core end processing</li> </ul>	2x (1.0 1.5 mm <sup>2</sup> ) 2x (0.5 1.5 mm <sup>2</sup> )
<ul> <li>type of connectable conductor cross-sections</li> <li>solid with core end processing</li> <li>solid without core end processing</li> <li>finely stranded with core end processing</li> <li>finely stranded without core end processing</li> </ul>	2x (1.0 1.5 mm <sup>2</sup> ) 2x (0.5 1.5 mm <sup>2</sup> ) 2x (1,0 1,5 mm <sup>2</sup> )
<ul> <li>type of connectable conductor cross-sections</li> <li>solid with core end processing</li> <li>solid without core end processing</li> <li>finely stranded with core end processing</li> <li>finely stranded without core end processing</li> <li>for AWG cables</li> </ul>	2x (1.0 1.5 mm <sup>2</sup> ) 2x (0.5 1.5 mm <sup>2</sup> ) 2x (1,0 1,5 mm <sup>2</sup> ) 2x (18 14)
<ul> <li>type of connectable conductor cross-sections</li> <li>solid with core end processing</li> <li>solid without core end processing</li> <li>finely stranded with core end processing</li> <li>finely stranded without core end processing</li> <li>for AWG cables</li> <li>tightening torque of the screws in the bracket</li> </ul>	2x (1.0 1.5 mm <sup>2</sup> ) 2x (0.5 1.5 mm <sup>2</sup> ) 2x (1,0 1,5 mm <sup>2</sup> ) 2x (18 14) 1 1.2 N·m
type of connectable conductor cross-sections         • solid with core end processing         • solid without core end processing         • finely stranded with core end processing         • finely stranded without core end processing         • finely stranded without core end processing         • for AWG cables         tightening torque of the screws in the bracket         tightening torque with screw-type terminals	2x (1.0 1.5 mm <sup>2</sup> ) 2x (0.5 1.5 mm <sup>2</sup> ) 2x (1,0 1,5 mm <sup>2</sup> ) 2x (18 14) 1 1.2 N·m
type of connectable conductor cross-sections         • solid with core end processing         • solid without core end processing         • finely stranded with core end processing         • finely stranded without core end processing         • for AWG cables         tightening torque of the screws in the bracket         tightening torque with screw-type terminals         Lamp         type of light source         color of the light source	2x (1.0 1.5 mm <sup>2</sup> ) 2x (0.5 1.5 mm <sup>2</sup> ) 2x (1,0 1,5 mm <sup>2</sup> ) 2x (18 14) 1 1.2 N·m 0.8 0.9 N·m LED green
type of connectable conductor cross-sections         • solid with core end processing         • solid without core end processing         • finely stranded with core end processing         • finely stranded without core end processing         • finely stranded without core end processing         • for AWG cables         tightening torque of the screws in the bracket         tightening torque with screw-type terminals         Lamp         type of light source         color of the light source         light intensity	2x (1.0 1.5 mm <sup>2</sup> ) 2x (0.5 1.5 mm <sup>2</sup> ) 2x (1,0 1,5 mm <sup>2</sup> ) 2x (18 14) 1 1.2 N·m 0.8 0.9 N·m
type of connectable conductor cross-sections         • solid with core end processing         • solid without core end processing         • finely stranded with core end processing         • finely stranded without core end processing         • for AWG cables         tightening torque of the screws in the bracket         tightening torque with screw-type terminals         Lamp         type of light source         color of the light source         light intensity         Ambient conditions	2x (1.0 1.5 mm <sup>2</sup> ) 2x (0.5 1.5 mm <sup>2</sup> ) 2x (1,0 1,5 mm <sup>2</sup> ) 2x (18 14) 1 1.2 N·m 0.8 0.9 N·m LED green
type of connectable conductor cross-sections         • solid with core end processing         • solid without core end processing         • finely stranded with core end processing         • finely stranded without core end processing         • for AWG cables         tightening torque of the screws in the bracket         tightening torque with screw-type terminals         Lamp         type of light source         color of the light source         light intensity         Ambient conditions         ambient temperature	2x (1.0 1.5 mm <sup>2</sup> ) 2x (0.5 1.5 mm <sup>2</sup> ) 2x (1,0 1,5 mm <sup>2</sup> ) 2x (18 14) 1 1.2 N·m 0.8 0.9 N·m LED green 900 1 800 mcd
type of connectable conductor cross-sections         • solid with core end processing         • solid without core end processing         • finely stranded with core end processing         • finely stranded without core end processing         • for AWG cables         tightening torque of the screws in the bracket         tightening torque with screw-type terminals         Lamp         type of light source         color of the light source         light intensity         Ambient conditions         ambient temperature         • during operation	2x (1.0 1.5 mm <sup>2</sup> ) 2x (0.5 1.5 mm <sup>2</sup> ) 2x (1,0 1,5 mm <sup>2</sup> ) 2x (18 14) 1 1.2 N·m 0.8 0.9 N·m LED green 900 1 800 mcd
type of connectable conductor cross-sections         • solid with core end processing         • solid without core end processing         • finely stranded with core end processing         • finely stranded without core end processing         • finely stranded without core end processing         • for AWG cables         tightening torque of the screws in the bracket         tightening torque with screw-type terminals         Lamp         type of light source         color of the light source         light intensity         Ambient conditions         ambient temperature         • during operation         • during storage	2x (1.0 1.5 mm <sup>2</sup> ) 2x (0.5 1.5 mm <sup>2</sup> ) 2x (1,0 1,5 mm <sup>2</sup> ) 2x (18 14) 1 1.2 N·m 0.8 0.9 N·m LED green 900 1 800 mcd -25 +70 °C -40 +80 °C
type of connectable conductor cross-sections         • solid with core end processing         • solid without core end processing         • finely stranded with core end processing         • finely stranded without core end processing         • for AWG cables         tightening torque of the screws in the bracket         tightening torque with screw-type terminals         Lamp         type of light source         color of the light source         light intensity         Ambient conditions         ambient temperature         • during operation	2x (1.0 1.5 mm <sup>2</sup> ) 2x (0.5 1.5 mm <sup>2</sup> ) 2x (1,0 1,5 mm <sup>2</sup> ) 2x (18 14) 1 1.2 N·m 0.8 0.9 N·m LED green 900 1 800 mcd
type of connectable conductor cross-sections         • solid with core end processing         • solid without core end processing         • finely stranded with core end processing         • finely stranded without core end processing         • for AWG cables         tightening torque of the screws in the bracket         tightening torque with screw-type terminals         Lamp         type of light source         color of the light source         light intensity         Ambient conditions         ambient temperature         • during operation         • during storage         environmental category during operation according to IEC	2x (1.0 1.5 mm <sup>2</sup> ) 2x (0.5 1.5 mm <sup>2</sup> ) 2x (1,0 1,5 mm <sup>2</sup> ) 2x (18 14) 1 1.2 N·m 0.8 0.9 N·m LED green 900 1 800 mcd -25 +70 °C -40 +80 °C 3M6, 3S2, 3B2, 3K6 (with relative air humidity of 10 95%, no condensation in
type of connectable conductor cross-sections         • solid with core end processing         • solid without core end processing         • finely stranded with core end processing         • finely stranded without core end processing         • finely stranded without core end processing         • for AWG cables         tightening torque of the screws in the bracket         tightening torque with screw-type terminals         Lamp         type of light source         color of the light source         light intensity         Ambient conditions         ambient temperature         • during operation         • during storage         environmental category during operation according to IEC 60721	2x (1.0 1.5 mm <sup>2</sup> ) 2x (0.5 1.5 mm <sup>2</sup> ) 2x (1,0 1,5 mm <sup>2</sup> ) 2x (18 14) 1 1.2 N·m 0.8 0.9 N·m LED green 900 1 800 mcd -25 +70 °C -40 +80 °C 3M6, 3S2, 3B2, 3K6 (with relative air humidity of 10 95%, no condensation in
type of connectable conductor cross-sections         • solid with core end processing         • solid without core end processing         • finely stranded with core end processing         • finely stranded without core end processing         • for AWG cables         tightening torque of the screws in the bracket         tightening torque with screw-type terminals         Lamp         type of light source         color of the light source         light intensity         Ambient conditions         ambient temperature         • during operation         • during storage         environmental category during operation according to IEC 60721         Installation/ mounting/ dimensions	2x (1.0 1.5 mm <sup>2</sup> ) 2x (0.5 1.5 mm <sup>2</sup> ) 2x (1,0 1,5 mm <sup>2</sup> ) 2x (18 14) 1 1.2 N·m 0.8 0.9 N·m LED green 900 1 800 mcd -25 +70 °C -40 +80 °C 3M6, 3S2, 3B2, 3K6 (with relative air humidity of 10 95%, no condensation in operation permitted for all devices behind front panel)
type of connectable conductor cross-sections         • solid with core end processing         • solid without core end processing         • finely stranded with core end processing         • finely stranded without core end processing         • finely stranded without core end processing         • for AWG cables         tightening torque of the screws in the bracket         tightening torque with screw-type terminals         Lamp         type of light source         color of the light source         light intensity         Ambient conditions         ambient temperature         • during operation         • during storage         environmental category during operation according to IEC 60721         Installation/ mounting/ dimensions         fastening method	2x (1.0 1.5 mm <sup>2</sup> ) 2x (0.5 1.5 mm <sup>2</sup> ) 2x (1,0 1,5 mm <sup>2</sup> ) 2x (18 14) 1 1.2 N·m 0.8 0.9 N·m LED green 900 1 800 mcd -25 +70 °C -40 +80 °C 3M6, 3S2, 3B2, 3K6 (with relative air humidity of 10 95%, no condensation in operation permitted for all devices behind front panel) front plate mounting
type of connectable conductor cross-sections         • solid with core end processing         • solid without core end processing         • finely stranded with core end processing         • finely stranded without core end processing         • finely stranded without core end processing         • for AWG cables         tightening torque of the screws in the bracket         tightening torque with screw-type terminals         Lamp         type of light source         color of the light source         light intensity         Ambient conditions         ambient temperature         • during operation         • during storage         environmental category during operation according to IEC 60721         Installation/ mounting/ dimensions         fastening method         • of modules and accessories	2x (1.0 1.5 mm <sup>2</sup> ) 2x (0.5 1.5 mm <sup>2</sup> ) 2x (1,0 1,5 mm <sup>2</sup> ) 2x (18 14) 1 1.2 N·m 0.8 0.9 N·m LED green 900 1 800 mcd -25 +70 °C -40 +80 °C 3M6, 3S2, 3B2, 3K6 (with relative air humidity of 10 95%, no condensation in operation permitted for all devices behind front panel) front plate mounting Front plate mounting Front plate mounting
type of connectable conductor cross-sections         • solid with core end processing         • solid without core end processing         • finely stranded with core end processing         • finely stranded without core end processing         • for AWG cables         tightening torque of the screws in the bracket         tightening torque with screw-type terminals         Lamp         type of light source         color of the light source         light intensity         Ambient conditions         ambient temperature         • during operation         • during storage         environmental category during operation according to IEC 60721         Installation/ mounting/ dimensions         fastening method         • of modules and accessories         height         width         shape of the installation opening	2x (1.0 1.5 mm <sup>2</sup> ) 2x (0.5 1.5 mm <sup>2</sup> ) 2x (1,0 1,5 mm <sup>2</sup> ) 2x (18 14) 1 1.2 N·m 0.8 0.9 N·m LED green 900 1 800 mcd -25 +70 °C -40 +80 °C 3M6, 3S2, 3B2, 3K6 (with relative air humidity of 10 95%, no condensation in operation permitted for all devices behind front panel) front plate mounting Front plate mounting Front plate mounting 40 mm 30 mm round
type of connectable conductor cross-sections         • solid with core end processing         • solid without core end processing         • finely stranded with core end processing         • finely stranded without core end processing         • for AWG cables         tightening torque of the screws in the bracket         tightening torque with screw-type terminals         Lamp         type of light source         color of the light source         light intensity         Ambient conditions         ambient temperature         • during operation         • during storage         environmental category during operation according to IEC 60721         Installation/ mounting/ dimensions         fastening method         • of modules and accessories         height         width         shape of the installation opening         mounting diameter	2x (1.0 1.5 mm <sup>2</sup> ) 2x (0.5 1.5 mm <sup>2</sup> ) 2x (1,0 1,5 mm <sup>2</sup> ) 2x (18 14) 1 1.2 N·m 0.8 0.9 N·m LED green 900 1 800 mcd -25 +70 °C -40 +80 °C 3M6, 3S2, 3B2, 3K6 (with relative air humidity of 10 95%, no condensation in operation permitted for all devices behind front panel) front plate mounting Front plate mounting 40 mm 30 mm round 22.3 mm
type of connectable conductor cross-sections         • solid with core end processing         • solid without core end processing         • finely stranded with core end processing         • finely stranded without core end processing         • for AWG cables         tightening torque of the screws in the bracket         tightening torque with screw-type terminals         Lamp         type of light source         color of the light source         light intensity         Ambient conditions         ambient temperature         • during operation         • during storage         environmental category during operation according to IEC 60721         Installation/ mounting/ dimensions         fastening method         • of modules and accessories         height         width         shape of the installation opening	2x (1.0 1.5 mm <sup>2</sup> ) 2x (0.5 1.5 mm <sup>2</sup> ) 2x (1,0 1,5 mm <sup>2</sup> ) 2x (18 14) 1 1.2 N·m 0.8 0.9 N·m LED green 900 1 800 mcd -25 +70 °C -40 +80 °C 3M6, 3S2, 3B2, 3K6 (with relative air humidity of 10 95%, no condensation in operation permitted for all devices behind front panel) front plate mounting Front plate mounting Front plate mounting 40 mm 30 mm round

installation width		29.5	mm		
installation depth		49.7	mm		
Certificates/ approvals					
General Product App	roval				Declaration of Con- formity
() E	<u>Confirmation</u>			EHC	CE EG-Konf.
Declaration of Con- formity	Test Certificates		Marine / Shipping		
UK CA	Type Test Certific- ates/Test Report	<u>Special Test Certific-</u> <u>ate</u>	ABS	Llovd's Register us	PRS
Marine / Shipping	other	Environment			
RINA	<u>Confirmation</u>	Environmental Con- firmations			

## Further information

Siemens has decided to exit the Russian market (see here).

ind-down-russian-business https://pres /global/en/pres

Siemens is working on the renewal of the current EAC certificates.

Please contact your local Siemens office on the status of validity of the EAC certification if you intend to import or offer to supply these products to an EAC relevant market (other than the sanctioned EAEU member states Russia or Belarus).

Information on the packaging

https://support.industry.siemens.com/cs/ww/en/view/109813875

Information- and Downloadcenter (Catalogs, Brochures,...)

https://www.siemens.com/ic10

Industry Mall (Online ordering system) https://mall.industry.siemens.com/mall/en/en/Catalog/product?mlfb=3SU1153-0AB40-1BA0

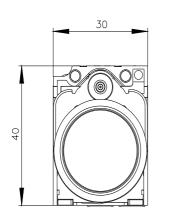
Cax online generator

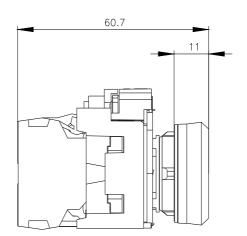
http://support.automation.siemens.com/WW/CAXorder/default.aspx?lang=en&mlfb=3SU1153-0AB40-1BA0

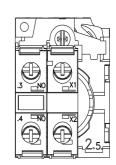
Service&Support (Manuals, Certificates, Characteristics, FAQs,...)

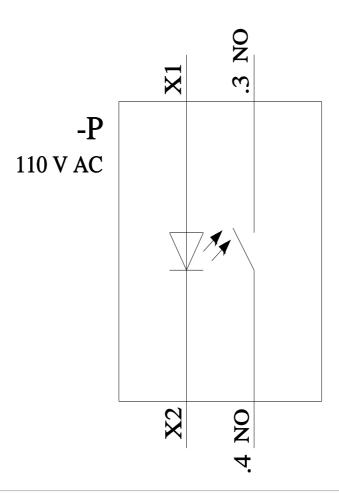
https://support.industry.siemens.com/cs/ww/en/ps/3SU1153-0AB40-1BA0

Image database (product images, 2D dimension drawings, 3D models, device circuit diagrams, EPLAN macros, ...) http://www.automation.siemens.com/bilddb/cax\_de.aspx?mlfb=3SU1153-0AB40-1BA0&lang=en











1/26/2022 🖸

3SU11530AB401BA0 Page 4/5

7/10/2023

Subject to change without notice © Copyright Siemens