# 224CNQ SERIES



**Technical Data** Data Sheet N1198, Rev. C



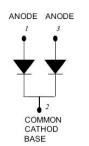
# 224CNQ035/224CNQ040/224CNQ045 SCHOTTKY RECTIFIER



#### Features

- 125℃ T<sub>J</sub> operation
- Center tap module
- High purity, high temperature epoxy encapsulation for
- enhanced mechanical strength and moisture resistance
- Low forward voltage drop
- High frequency operation
- Guard ring for enhanced ruggedness and long term • reliability
- Baseplate: Nickel plated; Terminals: Nickel plated •
- This is a Pb Free Device
- All SMC parts are traceable to the wafer lot
- Additional testing can be offered upon request

### **Circuit Diagram**



## Applications

- High current switching power supply •
- Plating power supply •
- **Free-Wheeling diodes** •
- **Reverse battery protection** •
- Converters
- **UPS System**
- Welding

## **Maximum Ratings:**

Characteristics	Symbol	Condition	Max.		Units
Peak Repetitive Reverse Voltage	VRRM	-	35	220CMQ035	
Working Peak Reverse Voltage	V <sub>RWM</sub>		40 220CMQ040		V
DC Blocking Voltage	VR		45	220CMQ045	
Average Rectified Forward Current	I <sub>F(AV)</sub>	50% duty cycle @T <sub>c</sub> =81°C,	110(Per Leg)		A
		rectangular wave form	220(Per Device)		
Peak One Cycle Non-Repetitive Surge Current (Per Leg)	IFSM	8.3 ms, half Sine pulse	2880		А
Non-Repetitive Avalanche Energy(Peg Leg)	E <sub>AS</sub>	TJ=25℃,IAS=20A,L=0.67mH	135		mJ
Repetitive Avalanche Current (Peg Leg)	I <sub>AR</sub>	Current decaying linearly to zero in 1 $\mu$ sec Frequency limited by T <sub>J</sub> max. V <sub>A</sub> =1.5 $\times$ V <sub>R</sub> typical	20		A

• China - Germany - Korea - Singapore - United States •

http://www.smc-diodes.com - sales@ smc-diodes.com -



#### Technical Data Data Sheet N1198, Rev. C

# 224CNQ SERIES

RoHS 🕑

## **Electrical Characteristics:**

Characteristics	Symbol	Condition	Тур.	Max.	Units
Forward Voltage Drop(Per Leg)*	V <sub>F1</sub>	@ 110A, Pulse, TJ = 25 °C @ 220A, Pulse, TJ = 25 °C	0.48 -	0.52 0.68	V
	V <sub>F2</sub>	@ 110A, Pulse, TJ = 125 °C @ 220A, Pulse, TJ = 125 °C	0.42 -	0.50 0.68	V
Reverse Current(Per Leg)*	I <sub>R1</sub>	$@V_R = rated V_{R, T_J} = 25 \circ C$	2	10	mA
	I <sub>R2</sub>	$@V_R = rated V_{R, T_J} = 125 \circ C$	1500	2000	mA
Junction Capacitance(Per leg)	Ст	@V <sub>R</sub> = 5V, T <sub>C</sub> = 25 °C f <sub>SIG</sub> = 1MHz	4300	5200	pF
Voltage Rate of Change	dv/dt	-	-	10,000	V/μs

\* Pulse width < 300 μs, duty cycle < 2%

## **Thermal-Mechanical Specifications:**

Characteristics	Symbol	Condition	Specifi	Units	
Junction Temperature	TJ	-	-55 to +125		°C
Storage Temperature	T <sub>stg</sub>	-	-55 to +125		°C
Typical Thermal Resistance Junction to Case(Per leg)	R <sub>0JC</sub>	DC operation	0.50		°C/W
Typical Thermal Resistance Junction to Case(Per package)	$R_{ ext{ heta}JC}$	DC operation	0.25		°C/W
Typical Thermal Resistance, case to Heat Sink	$R_{ hetacs}$	Mounting surface, smooth and greased	0.10		°C/W
Mounting Torque	T <sub>M</sub>	-	Mounting Torque Terminal	24(min) 35(max) 35(min)	Kg-cm
			Torque	46(max)	
Approximate Weight	wt	-	79 g		
Case Style	PRM4 Non-Isolated				

• http://www.smc-diodes.com - sales@ smc-diodes.com •



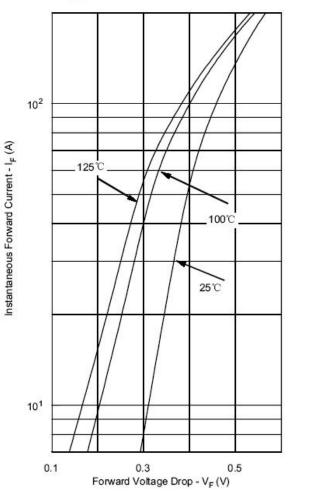
# 224CNQ SERIES

Technical Data Data Sheet N1198, Rev. C

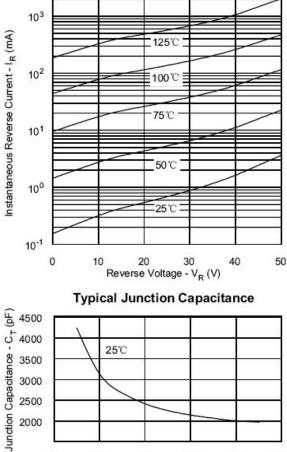


50

## **Ratings and Characteristics Curves**



#### **Typical Forward Characteristics**



20

Reverse Voltage - V<sub>R</sub> (V)

30

40

10

#### **Typical Reverse Characteristics**

China - Germany - Korea - Singapore - United States
http://www.smc-diodes.com - sales@ smc-diodes.com

0

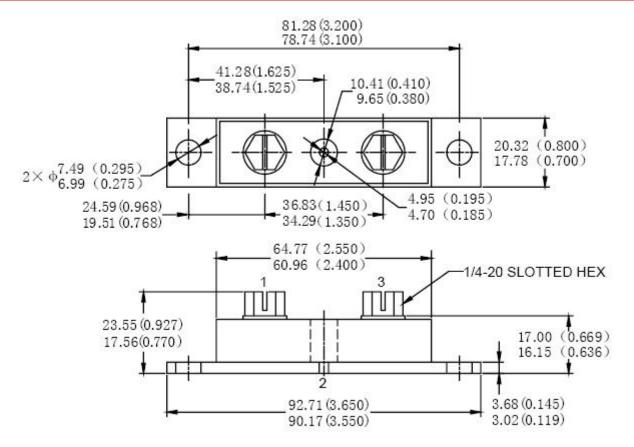


# 224CNQ SERIES

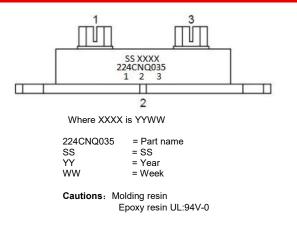
#### Technical Data Data Sheet N1198, Rev. C

RoHS PO

Mechanical Dimensions PRM4 Non-Isolated(Millimeters/Inches)



#### **Marking Diagram**



## **Ordering Information**

Device	Package	Shipping	
224CNQ SERIES	PRM4(Non- Isolated) (Pb-Free)	9 pcs/box	

For information on tape and reel specifications, including part orientation and tape sizes, please refer to our tape and reel packaging specification.

http://www.smc-diodes.com - sales@ smc-diodes.com •



#### Technical Data Data Sheet N1198, Rev. C

# 224CNQ SERIES



#### DISCLAIMER:

1- The information given herein, including the specifications and dimensions, is subject to change without prior notice to improve product characteristics. Before ordering, purchasers are advised to contact the SMC Diode Solutions sales department for the latest version of the datasheet(s).

2- In cases where extremely high reliability is required (such as use in nuclear power control, aerospace and aviation, traffic equipment, medical equipment, and safety equipment), safety should be ensured by using semiconductor devices that feature assured safety or by means of users' fail-safe precautions or other arrangement.

3- In no event shall SMC Diode Solutions be liable for any damages that may result from an accident or any other cause during operation of the user's units according to the datasheet(s). SMC Diode Solution assumes no responsibility for any intellectual property claims or any other problems that may result from applications of information, products or circuits described in the datasheets.
 4- In no event shall SMC Diode Solutions be liable for any failure in a semiconductor device or any secondary damage resulting from use

at a value exceeding the absolute maximum rating.

5- No license is granted by the datasheet(s) under any patents or other rights of any third party or SMC Diode Solutions. 6- The datasheet(s) may not be reproduced or duplicated, in any form, in whole or part, without the expressed written permission of SMC Diode Solutions.

7- The products (technologies) described in the datasheet(s) are not to be provided to any party whose purpose in their application will hinder maintenance of international peace and safety nor are they to be applied to that purpose by their direct purchasers or any third party. When exporting these products (technologies), the necessary procedures are to be taken in accordance with related laws and regulations..

http://www.smc-diodes.com - sales@ smc-diodes.com •