

June 2015

Multilayer Band Pass Filter

For 2400-2500MHz

DEA202450BT-1283A2

2.0x1.25mm [EIA 0805]* * Dimensions Code JIS[EIA]



The products in this catalog will be or have been stopped production

Discontinue Issue Date	Jun. 3, 2022	
Last Purchase Order Date	Mar. 31, 2023	
Last Shipment Date	Mar. 31, 2024	

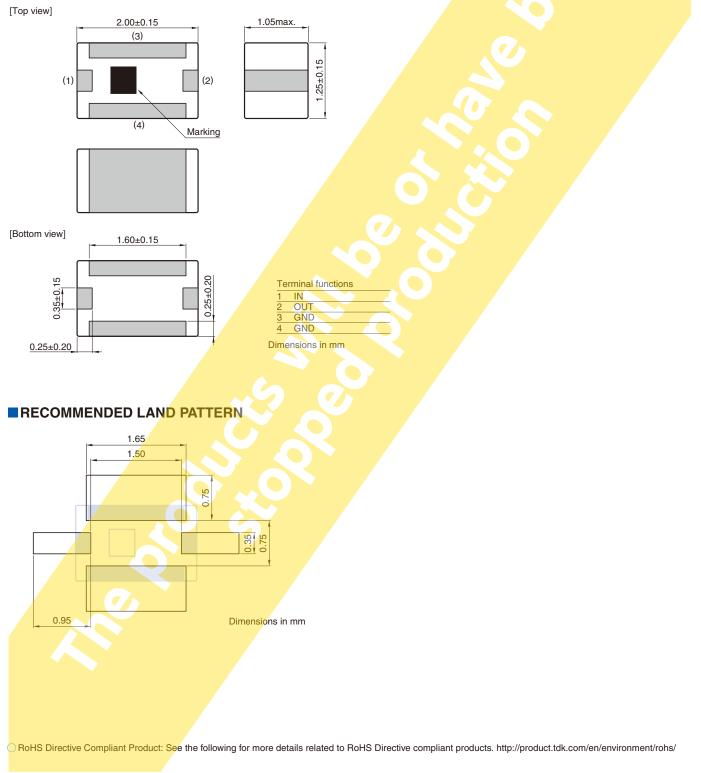
Please refer to our Web site about replacement information.

Multilayer Band Pass Filter For 2400-2500MHz

Conformity to RoHS Directive

DEA202450BT-1283A2

SHAPES AND DIMENSIONS



• All specifications are subject to change without notice.

• Before using these products, be sure to request the delivery specifications.

DEA202450BT-1283A2

ELECTRICAL CHARACTERISTICS

Item	Frequency Range (MHz)	Min.	Тур.	Max.
Insertion Loss (dB)	2400 to 2500	—	1.04	1.3
	2400 to 2500	—	—	1.6 (-40 to +85°C)
Return Loss (dB)	2400 to 2500	10	18.4	
Attenuation (dB)	1600	22	24.8	_
	3200	30	38.3	—
	4800 to 5000	20	26.1	
Characteristic Impedance (Ω))		50 (Nominal)	

• Ta: +25±5°C

TEMPERATURE RANGE

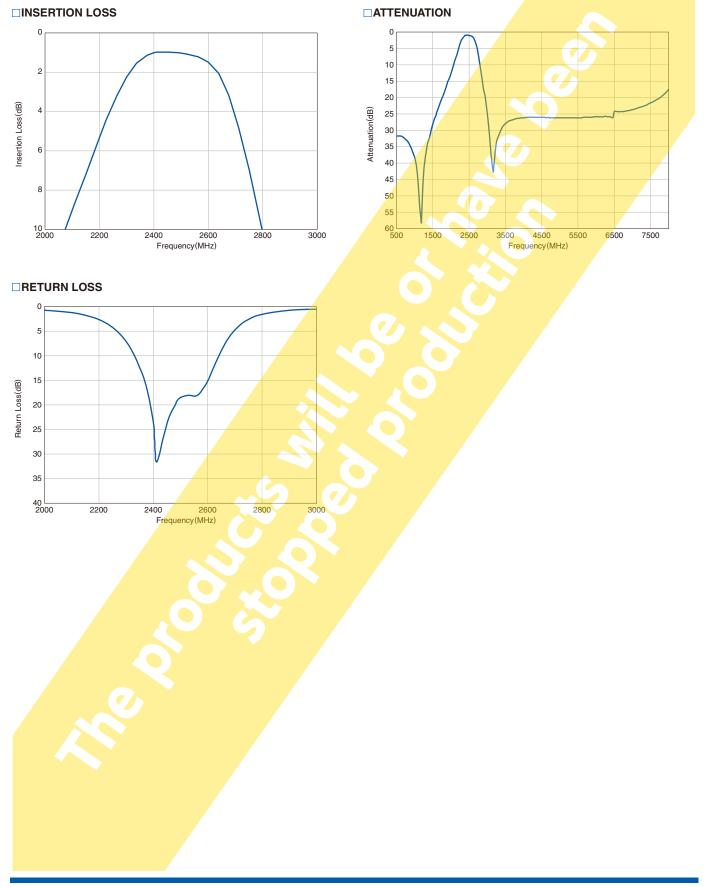
perating temperature	Storage temperature	
Operating temperature (°C)	(°C)	
-40 to +85	-40 to +85	

All specifications are subject to change without notice.

[•] Before using these products, be sure to request the delivery specifications.

DEA202450BT-1283A2

FREQUENCY CHARACTERISTICS

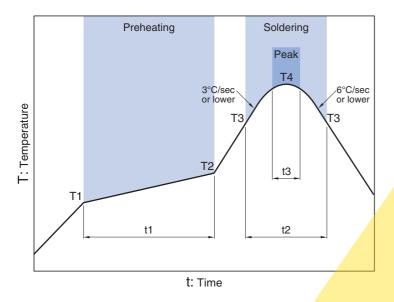


• All specifications are subject to change without notice.

• Before using these products, be sure to request the delivery specifications.

RF Components

RECOMMENDED REFLOW PROFILE



Preheating			Soldering			
Tenedding		Critical zone (T3 to T4)		Peak	Peak	
Temp.		Time	Temp.	Time	Temp.	Time
T1	T2	t1	ТЗ	t2	T4	t3*
150°C	200°C	60 to 120sec	217°C	60 to 120s	ec 240 to 260°C	30sec max.

*t3 : Time within 5°C of actual peak temperature

The maximum number of reflow is 3.



All specifications are subject to change without notice.Before using these products, be sure to request the delivery specifications.

⊗TDK

REMINDERS FOR USING THESE PRODUCTS

Before using these products, be sure to request the delivery specifications.

SAFETY REMINDERS

Please pay sufficient attention to the warnings for safe designing when using these products.

▲ REMINDERS

The products listed on this catalog are intended for use in general electronic equipment (AV equipment, telecommunications equipment, home appliances, amusement equipment, computer equipment, personal equipment, office equipment, measurement equipment, industrial robots) under a normal operation and use condition.

The products are not designed or warranted to meet the requirements of the applications listed below, whose performance and/or quality require a more stringent level of safety or reliability, or whose failure, malfunction or trouble could cause serious damage to society, person or property.

Please understand that we are not responsible for any damage or liability caused by use of the products in any of the applications below or for any other use exceeding the range or conditions set forth in this catalog.

- (1) Aerospace/Aviation equipment
- (2) Transportation equipment (cars, electric trains, ships, etc.)
- (3) Medical equipment
- (4) Power-generation control equipment
- (5) Atomic energy-related equipment
- (6) Seabed equipment
- (7) Transportation control equipment

- (8) Public information-processing equipment
- (9) Military equipment
- (10) Electric heating apparatus, burning equipment
- (11) Disaster prevention/crime prevention equipment
- (12) Safety equipment
- (13) Other applications that are not considered general-purpose applications

When using this product in general-purpose applications, you are kindly requested to take into consideration securing protection circuit/ equipment or providing backup circuits, etc., to ensure higher safety.

• All specifications are subject to change without notice.

• Before using these products, be sure to request the delivery specifications.