

Product Search Data Sheet

Note: This datasheet may be out of date.

Please download the latest datasheet of NTPAA2R2LDNB0 from the official website of Murata Manufacturing Co., Ltd.

http://www.murata.com/en-us/products/productdetail?partno=NTPAA2R2LDNB0

NTPAA2R2LDNB0



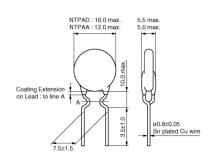






Appearance & Shape





(in mm)



Features

- 1. Lead is not contained in the ceramic element, the terminations, the solder for inner connection and the coating resin.
- 2. Most suitable for power supplies of less than 100W
- 3. Excellent recovery characteristics due to resin coating with excellent heat characteristics



Applications

Limited Usage Consumer Grade



Packaging Information

Packaging		Standard Packing Quantity
В0	Bulk(Bag)	300

1 of 3

Attention

- 1. This datasheet is downloaded from the website of Murata Manufacturing Co., Ltd. Therefore, it's specifications are subject to change or our products in it may be discontinued without advance notice. Please check with our sales representatives or product engineers before ordering.
- 2. This datasheet has only typical specifications because there is no space for detailed specifications.
- Therefore, please review our product specifications or consult the approval sheet for product specifications before ordering.





Product Search Data Sheet

Note: This datasheet may be out of date. $\label{thm:please download} Please download the latest datasheet of NTPAA2R2LDNB0 from the official website of Murata$ Manufacturing Co., Ltd.

http://www.murata.com/en-us/products/productdetail?partno=NTPAA2R2LDNB0

NTPAA2R2LDNB0



Specifications

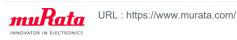
Resistance (25°C)	2.2Ω		
Resistance Value Tolerance	±15%		
(at 25°C)	15%		
Permissible Max. Current	3.7A		
(25°C)	3.7A		
Permissible Max. Current	3.2A		
(55°C)	S.ZA		
Thermal Time Constant	70s		
Typical Dissipation Constant	13.5mW/°C		
(25°C)	13.5IIIV/ C		
Permissible Electrolytic	1400µF		
Capacitor	1400μΓ		
Measure Condition of			
Permissible Electrolytic	at 100V		
Capacitor			
Operating Temperature	-20°C to 160°C		
Range	-20 C to 100 C		
Lead Shape	Lead Wire type		
Shape	Lead		
Mass	0.96g		
MSL	N		

2 of 3

1. This datasheet is downloaded from the website of Murata Manufacturing Co., Ltd. Therefore, it's specifications are subject to change or our products in it may be discontinued without advance notice. Please check with our sales representatives or product engineers before ordering.

2. This datasheet has only typical specifications because there is no space for detailed specifications.

Therefore, please review our product specifications or consult the approval sheet for product specifications before ordering.



Product Search Data Sheet

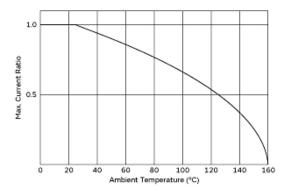
Note: This datasheet may be out of date. Please download the latest datasheet of NTPAA2R2LDNB0 from the official website of Murata Manufacturing Co., Ltd.

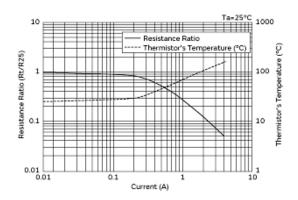
http://www.murata.com/en-us/products/productdetail?partno=NTPAA2R2LDNB0

NTPAA2R2LDNB0

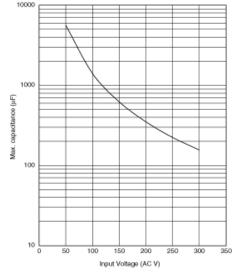


Product Data





Permissible Maximum Current Derating Curve



Permissible Electrolytic Capacitor

Current-R ratio(Rt/R25), Current-Temperature Characteristics

3 of 3

- 1. This datasheet is downloaded from the website of Murata Manufacturing Co., Ltd. Therefore, it's specifications are subject to change or our products in it may be discontinued without advance notice. Please check with our sales representatives or product engineers before ordering.
- 2. This datasheet has only typical specifications because there is no space for detailed specifications.
- Therefore, please review our product specifications or consult the approval sheet for product specifications before ordering.

