

Switch Mode Power Supplies Single Output AC/DC Power Supply with PFC

ABU125-360

Description:

The ABU125-360 is a single output power supply. This power supply is designed for a wide variety applications where high reliability is desired, including applications for the industrial and telecommunications markets. Excellent performance specifications are provided, together with compliance to European EMC (EN55022, Class B and EN61000-3-2), and Low Voltage directive.

Specifications (@25C)

Input Characteristics:

Input Voltage: 90-264VAC, 127-373VDC

Input Frequency Range:

Input Current: 1.6A @ 115VAC, 0.8A @ 230VAC typ. 30A@115VAC, 60A@230VAC at cold start >0.95/230VAC, >0.98/115VAC at full load Max Inrush Current: Power Factor:

Leakage Current: <2.4mA/240Vac

Output Characteristics:

Output Voltage: 36VDC±2.0%Vdc

Output Current (Convection): 0-2.78A **Output Power (Convection):** 100W

Adjustable Output Range: 34.2 - 37.8V. Output voltage can be adjusted at VR51

Ripple & Noise1: 200mVp-p Load Regulation: ±1.0% Line Regulation: ±0.5% Efficiency: 87.5%

Start-up Time: 1500ms/230VAC, 3000ms/115VAC, full load 30ms/230VAC, 30ms/115VAC, full load 14ms/230VAC, 14ms/115VAC, full load Rise-up Time: Hold-up Time:

Over Current Protection: 3.85 - 5.25A. Hiccup mode. Resets automatically once the fault condition is

removed

41.4 - 48.6VDC. **Over Voltage Protection:**

General Specifications:

Dimension (LxWxH): 127(5.0) x 76.2(3.0) x 27.0(1.05) mm (in)

Weight:

Cooling: Natural Convection or FAN at 15CFM

I/P-O/P, I/P-FG, O/P-FG: 500VDC/100M Ohms **Isolation Resistance:** Dielectric Strength: I/P-O/P:3KVAC; I/P-FG:1.5KVAC; O/P-FG:0.5KVAC

Warrantv: 3 vears

MTBF: 200K hrs. min. MIL-HDBK-217F (25°C)

Environmental Specifications:

Operating Temperature: -20° to 50°C at full load (Refer to output load derating curve)

Operating Humidity: 20 to 90% RH, non-condensing -40 to 85°C

Storage Temperature:

Storage Humidity: 10 to 95% RH, non-condensing

Temperature Drift: <0.04%/°C (0-50°C)

Vibration: 10-500Hz, 2G 10min/cycle, period of 60min, each X, Y & Z axis

EMC & Safety Specifications²:

EMI Emissions: Compliance to EN55022, CISPR22 Class B (Conducted & Radiated)

Harmonic Current: Compliance to EN61000-3-2, 3

EMS Immunity: Compliance to EN61000-4-2, 3-6, 8 & 11; EN55024 heavy, light

industry level, criteria A

Safety Approval: UL 60950-1, (insulation class -1)





Publish Date: September 20, 2021

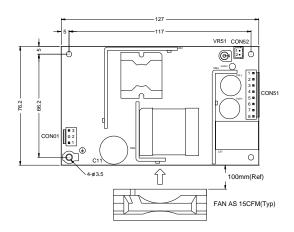
Ripple and noise are measured at 20MHz of bandwidth by using a 12" twisted-pair wire termination with a 0.1uF & 47uF parallel capacitors.

The power supply is considered a component which will be installed into a final equipment. The final equipment must be re-confirmed that it still meets EMC directives.



Switch Mode Power Supplies Single Output AC/DC Power Supply with PFC

Outline Dimensions (mm):



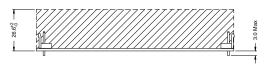
NOTE:

- All I/O connection shall
 Follow specified Model Label.
- 2. Temp =+50°C (max) at full load.

Connections:

AC Input Connector (CON1)

| JST B3P-VH or equivalent | |
|--------------------------|------------|
| | Assignment |
| P1 | AC/N |
| Р | (N.C.) |
| P3 | AC/L |

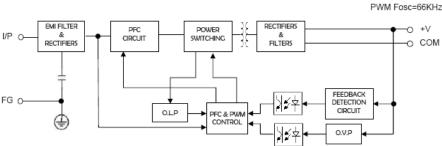


| | nnector (CON51 |
|--------------|----------------|
| JST B8P-VH o | or equivalent |
| | Assignment |
| P1~P4 | COM |
| P5~P8 | V+ |

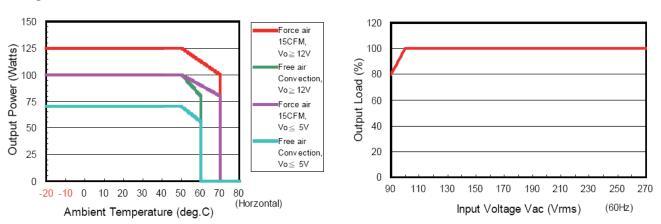
DC Output Connector (ON52-Optional) JST B2B-XH

| | Assignment |
|----|------------|
| P1 | Vs+ |
| P2 | Vs- |

Block Diagram:



Derating Curve:



RoHS Compliance: As of manufacturing date February 2016, all standard products meet the requirements of 2015/863/EU, known as the RoHS 3 initiative.

Web: www.TriadMagnetics.com Phone 951-277-0757 Fax 951-277-2757

460 Harley Knox Blvd. Perris, California 92571

Publish Date: September 20, 2021

^{*} Upon printing, this document is considered "uncontrolled". Please contact Triad Magnetics' website for the most current version.