SM0402YC

- Industry Standard 0402 Package
- RoHS Compliant
- Small Package and Footprint
- Water Clear Lens
- Wide Viewing Angle
- Ideal for Status Indication, Display, and Backlighting

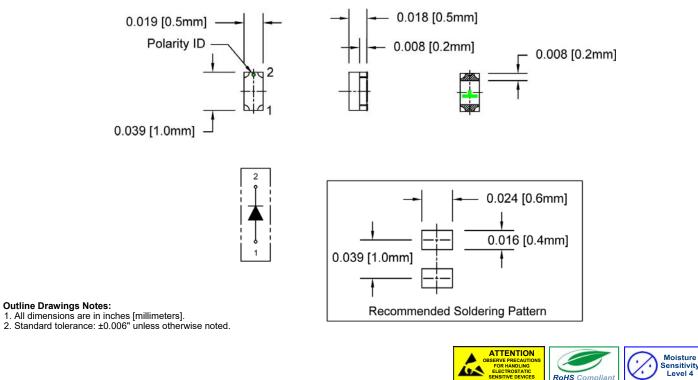


BIAVB

Bivar Surface Mount 0402 package LED can be used in nearly any lighting or indication application. It's ultra-miniature packaging makes it ideal for smaller handheld devices, small back panel displays, and any other size constraint applications. Low power consumption and excellent long life reliability makes it excellent for battery powered equipment and applications. Bivar offers water clear LED lens for maximum luminous intensity. The SM0402 LED is packaged in standard tape and reels for pick and place assemblers.

F	Part Number	Material	Emitted Color	Peak Wavelength λp (nm) TYP.	Lens Appearance	Luminous Intensity (mcd) TYP.	Viewing Angle	
	SM0402YC	AlGaInP	YELLOW	593	Water Clear	145	130°	

Outline Dimensions



Bivar reserves the right to make changes at any time without notice.



Absolute Maximum Ratings

 T_A = 25°C unless otherwise noted

Power Dissipation	78 mW			
Continuous Forward Current	30 mA			
Peak Forward Current ¹	100 mA			
Reverse Voltage	5 V			
Derating Linear From 25°C	0.4 mA/°C			
Electrostatic Discharge (HBM)	2000 V			
Operating Temperature Range	-30 ~ +80°C			
Storage Temperature Range	-40 ~ +85°C			
Lead Soldering Temperature ²	260°C			

Notes: $1. \le 10\%$ Duty Cycle, Pulse Width ≤ 0.1 msec.

2. Solder time less than 5 seconds at temperature extreme.

Electrical / Optical Characteristics

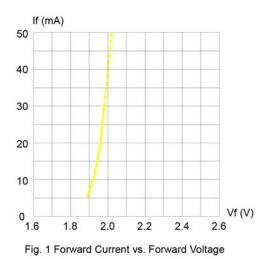
 $T_A = 25^{\circ}C \& I_F = 20 \text{ mA}$ unless otherwise noted

Part Number	Forward Voltage (V)			Recommend Forward Current (mA)		Reverse Current (µA)	Dominant		Luminous Intensity Iv (mcd)			Viewing Angle 2 O ½ (deg)		
	MIN	ΤΥΡ	MAX	ΜΙΝ	TYP	MAX	MAX	MIN	ΤΥΡ	MAX	MIN	ΤΥΡ	MAX	ТҮР
SM0402YC	/	2.0	2.6	/	20	/	10	/	592	/	90	145	/	130

Bivar reserves the right to make changes at any time without notice.



Typical Electrical / Optical Characteristics T_A = 25°C unless otherwise noted



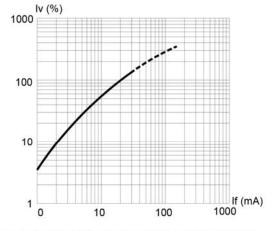
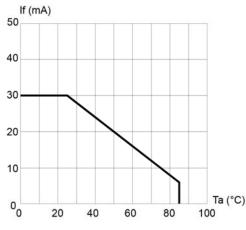


Fig. 2 Relative Luminous Intensity vs. Forward Current





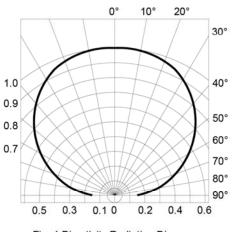
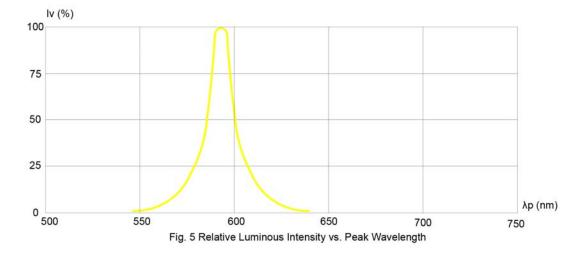
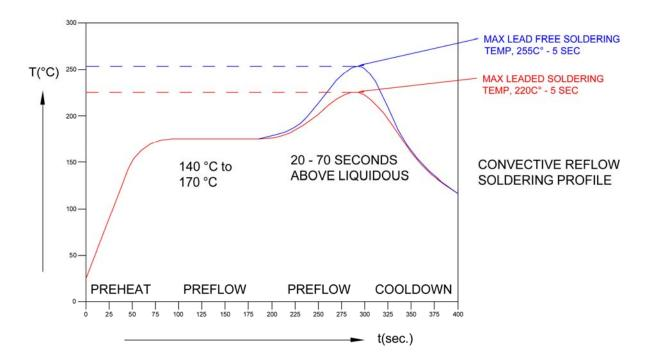


Fig. 4 Directivity Radiation Diagram

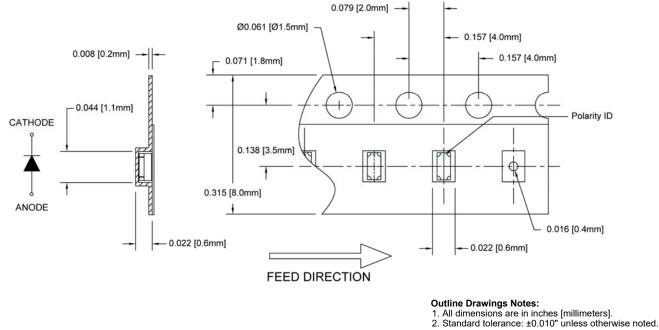




Recommended Soldering Conditions

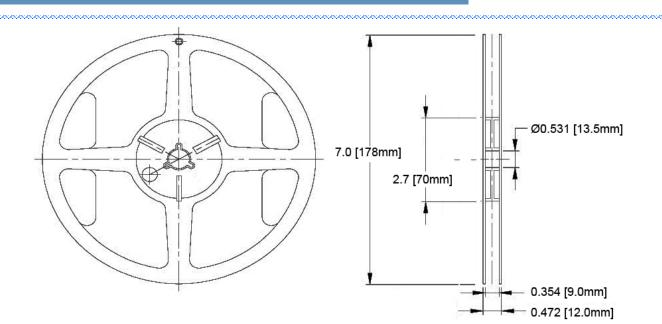


Tape and Reel Dimensions Note: 5000 pcs / Reel



Bivar reserves the right to make changes at any time without notice

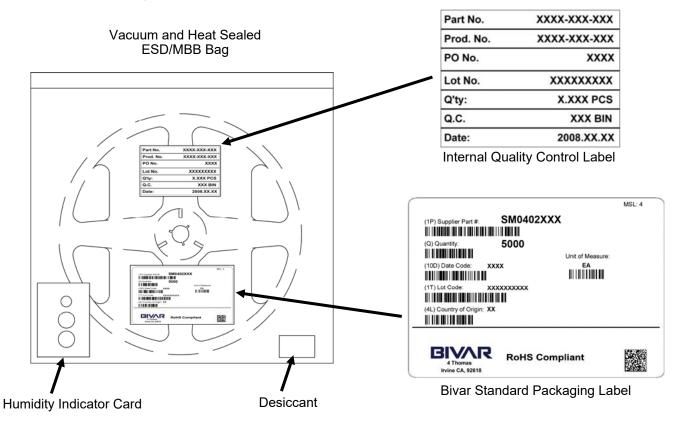




Outline Drawings Notes:

 All dimensions are in inches [millimeters].
Standard tolerance unless otherwise noted: X.XXX ± 0.010" X.X ± 0.1"

Packaging and Labeling Plan Note: 1 Reel / Bag



ivar reserves the right to make changes at any time without notice.