Ruggedized



- Fully integrated 10BASE-T module for adapter, hub, and motherboard applications.
- Designed to meet IEEE802.3i-1993 10BASE-T specifications.
- Low profile surface mount package
- Moisture Sensitivity Level: 3
- Parts can be screened to MIL-T-21038 and other military specific requirements

Electrical Specifications @ 25 °C – Operating Temperature – 40 °C to +85 °C												
Part Number	Insertion Loss 1-10MH z (dB max) ¹	Attenuation XMIT (dB min) ¹			Return Loss 5 to 10 MHZ (dB min)		Crosstalk (dB min)	Common Mode Rejection (dB min)				Pri-Sec Isolation
		30 MHz	50 MHz	50 MHz	100 ohms	98 ±13 ohms	5-10 MHz	5-10 MHz	50 MHz	100 MHz	200 MHz	(Vrms min)
10B-2001	-1.0	-30	-35	-35	-18	-15	-35	-60	-55	-50	-45	1500

NOTES:

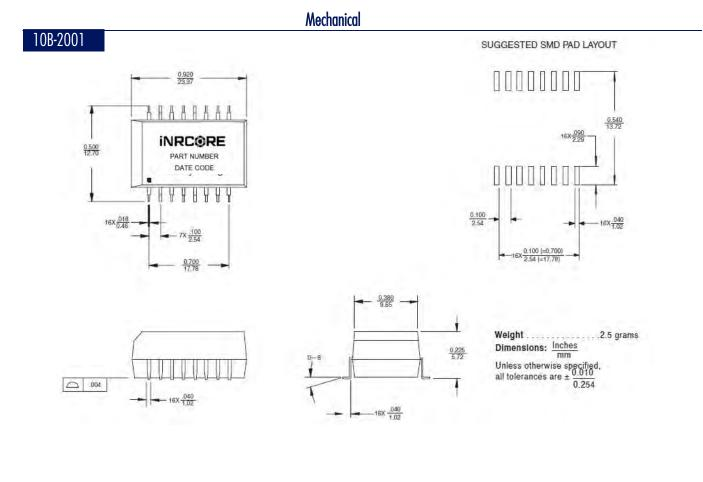
1. Receive and transmit sides meet IEEE 8023i-1993 specification, transmit side is enhanced for FCC/VDE class B system emissions requirement.

2. Specifications reflect filter sections, additional attenuation is due to pre-distortion resistors.

3. A RoHS compliant version part is available. (10B-2001NL)

MILITARY GRADE 10BASE-T

INTERFACE MODULE



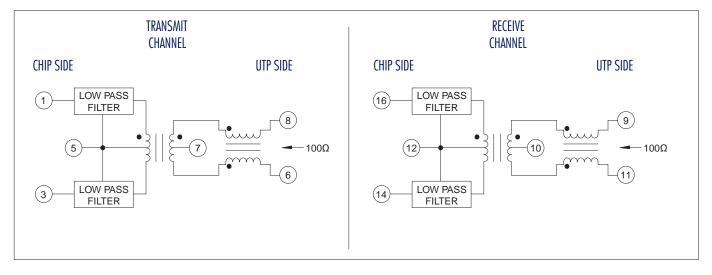
www.inrcore.com

MILITARY GRADE 10BASE-T INTERFACE MODULE Ruggedized



Application Notes

The module contains low pass filters, isolation transformers, and common mode chokes. These components provide impedance matching, equipment isolation, and EMI compression to comply with IEEE requirements. User compliance with FCC/CSPR class B requirements can be achieved by applying rigorous design guidelines to suppress noise mechanisms. Attention to high frequency signal paths, proper PCB grounding techniques, and component placement is critical. Pins 5 and 12, when grounded, provide noise return paths. At least one of these (typically pin 12) must be coupled with bypass capacitor. Recommended module orientation with respect to RJ45 connector is illustrated in the application circuit. Output pins 6 through 11 should be routed with short, matched traces to the connector for optimum EMI performance. The robust mechanical package withstands IR reflow temperatures up to 235°C. Compliant leads provide excellent solder-joint reliability with K.002 coplanarity. Modules are shipped in tubes.

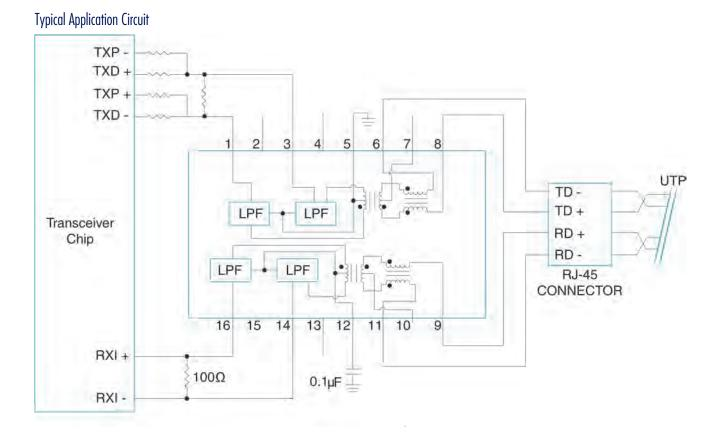


Schematic



MILITARY GRADE 10BASE-T INTERFACE MODULE Ruggedized





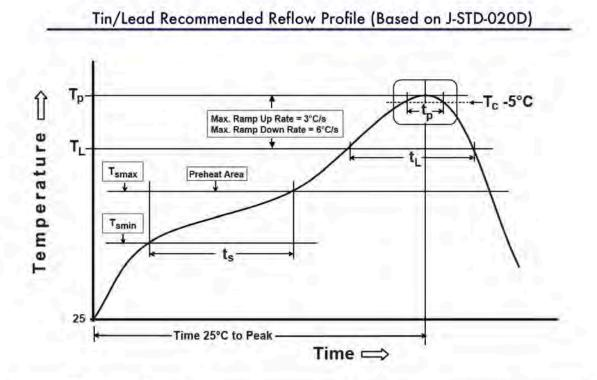


M156.G (07/20)

MILITARY GRADE 10BASE-T INTERFACE MODULE



Ruggedized



T _{SMIN} T _{SMAX} (°C) (°C)			T _P (°C MAX)	ts (s)	t _L (s)	t _P (s MAX)	Ramp-up rate (T _L to T _P)	Ramp-down rate (T _P to T _L)	Time 25°C to peak temperature (s MAX)		
100	150	183	235	60-120	60-150	20	3°C/s MAX	6°C/s MAX	360		

Notes:

1. All temperatures measured on the package leads.

2. Maximum times of reflow cycle: 2.

For More Information

iNRCORE,LLC 311 Sinclair Road Bristol, PA 19007-6812 U.S.A Tel: + 1.215.781.6400 Fax: +1.215.7816430

Global Sales Representatives and Locations: http://www.inrcore.com

Performance warranty of products offered on this data sheet is limited to the parameters specified. Data is subject to change without notice. Other brand and product names mentioned herein may be trademarks or registered trademarks of their respective owners. © Copyright, 2020. iNRCORE, LLC. All rights reserved.



www.inrcore.com

M156.G (07/20)