# I/O CONNECTORS

# Standard I/O, 15 Position, XX-9157





The 9157 series was specifically designed for portable equipment.

KYOCERA AVX now offers this two-part system as a standard product. The fixed SMT socket is designed to be housed within the confined dimensional constraints of the portable device.

The plug/cover connector has sprung contacts and is designed for termination to access sory equipment. The connector is designed to house fifteen signal contacts on a 1mm pitch rated at 1.5A. There is the option to include a switching RF coax.

A cradle SMT plug connector for docking applications is also available asstandard and has the option of including a SMT RF coax.

Whatever your requirements, the 9157 series can also be customized to suit your application.

#### **APPLICATIONS**

- · Mobile Phones
- PDA
- Medical
- Docking/Charging for any portable device

#### FEATURES AND BENEFITS

- Patented 20° angled face on the socket gives self-cleaning face when mated with plug.
- Metal Latching area integral to socket which saves PCB real estate.
- Integral to socket is a mechanical  $50\Omega$  switching coax for SMT termination.
- Single sprung plug contact design gives ten thousand mating cycles and cleaning/wip- ing action.
- Customer has option to terminate own RF coax using KYOCERA AVX custom tooling: 06-9157-7116-01-000.
- SMT plug has unique location pyramids that give positive alignment to portable device, and assist blind mating.
- · RoHS Compliant.

## **ELECTRICAL**

- Current Rating: 1.5 Amps / Contact
- Voltage Rating: 125 VAC

#### **ENVIRONMENTAL**

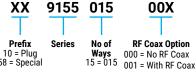
· Operating Temperature: -55°C to +125°C

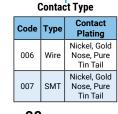
#### MECHANICAL

- · Insulator Material: Glass-Filled Nylon 46; UL94 V-O
- Contact Material: Beryllium Copper (plug) Phosphor Bronze (socket)
- · Plating: Gold over Nickel Durability: 10,000 Cycles

#### **HOW TO ORDER**

#### Plug Options - Example





Standard

00X





# Socket Options - Example

7	915/	015	UUX	006
Prefix		No of	RF Coax Option	Contact
20 = Socket		Ways	000 = No RF Coax	Type
58 = Special		15 = 015	001 = With RF Coax	006 = SMT

# **Cover Options - Example**



Cover Kit Press and Screw Assembly

Code	Description	Qty
9700	Cover Side	1
	Cover Body	1
	Latch Button	2
	Metal Latch	2
	Fixing Screw	2

# 00 OXX

**Grommet Variation** 

Code	Description	Qty
000	No Grommet	NA
035	3.5mm Grommet	1
050	5.0mm Grommet	1
000	o.ommi orominet	

#### PACKING DETAILS Kit to be ordered in multiples of 580

Item	Packing	Parts packed in bags of
Cover Side		580
Cover Body		580
Latch Button	Pack Parts in Bags Qty as	1160
Metal Latch		1160
Grommet	Column 3	580
Fixing Screw		1160 When Required



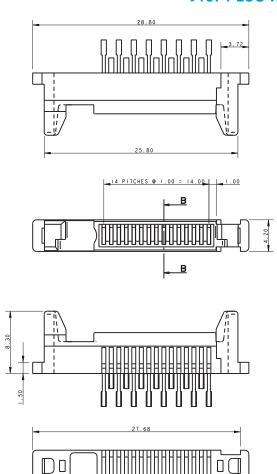
Patent: 2276285 5540599



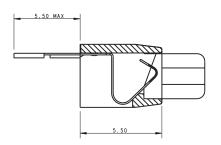
☑ KU□CER∃ | The Important Information/Disclaimer is incorporated in the catalog where these specifications came from or available online at www.avx.com/disclaimer/ by reference and should be reviewed in full before placing any order.



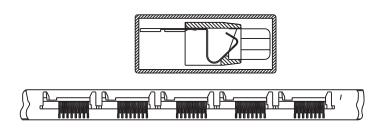
## 9157 PLUG WIRE WITHOUT COAX



# **SECTION B-B**



#### **PACKING DETAILS**

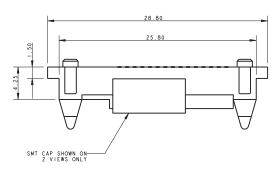


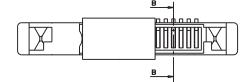
#### NOTES:

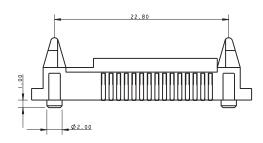
- 1. ALL DIMENSIONS SHOWN ARE REFERENCE DIMENSIONS.
- 2. PACKED IN TUBES, 20 PIECES PER TUBE.
- 3. MINIMUM ORDER QUANTITY 580 PIECES, THEREAFTER TO BE SUPPLIED IN MULTIPLES OF 580.
- 4. FOR FULL PRODUCT INFORMATION REFER TO ELCO SPECIFICATION 201-01-079.

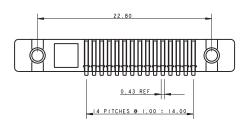


## 9157 PLUG SMT WITHOUT COAX

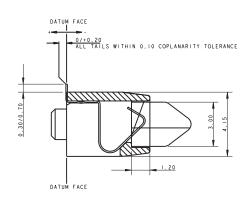


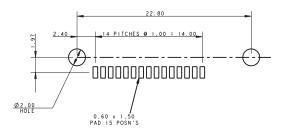




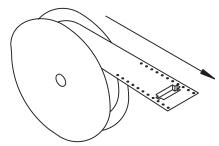


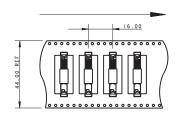
## **SECTION B-B**





#### **PACKING DETAILS**





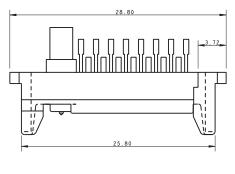
#### NOTES:

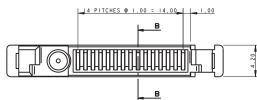
- 1. ALL DIMENSIONS SHOWN ARE REFERENCE DIMENSIONS.
- PACKED IN TAPE AND REEL, 300 PIECES PER REEL.
- FOR FULL PRODUCT INFORMATION REFER TO ELCO SPECIFICATION 201-01-079.

KYDEER3 | The Important Information/Disclaimer is incorporated in the catalog where these specifications came from or available online at www.avx.com/disclaimer/ by reference and should be reviewed in full before placing any order.

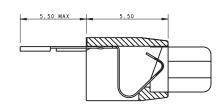


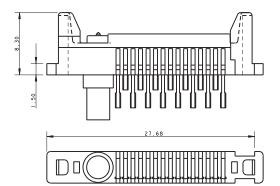
#### 9157 PLUG WIRE WITH COAX





#### **SECTION B-B**



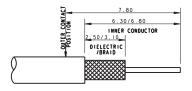


#### **CRIMPING DETAILS**

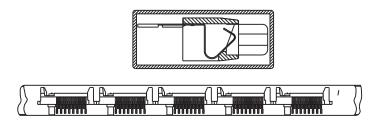








#### **PACKING DETAILS**



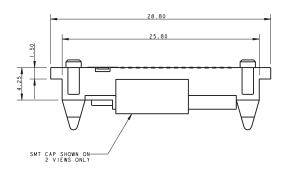
#### NOTES:

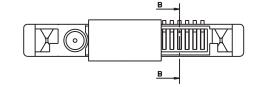
- 1. TOOL TO CRIP BARREL ELECO PART NUMBER 06-9157-7117-01-000.
- ALL DIMENSIONS SHOWN ARE REFERENCE DIMENSIONS.
- 3. PACKED IN TUBES, 20 PIECES PER TUBE.
- MINIMUM ORDER QUANTITY 580 PIECES, THEREAFTER TO BE SUPPLIED IN MULTIPLES OF 580.
- FOR FULL PRODUCT INFORMATION REFER TO ELCO SPECIFICATION 201-01-079.

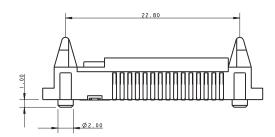
KYDEER3 | The Important Information/Disclaimer is incorporated in the catalog where these specifications came from or available online at www.avx.com/disclaimer/ by reference and should be reviewed in full before placing any order.

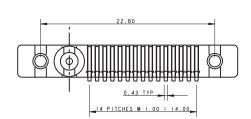


## 9157 PLUG SMT WITHOUT COAX

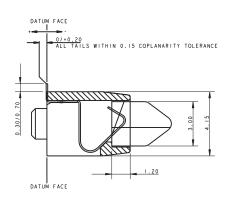




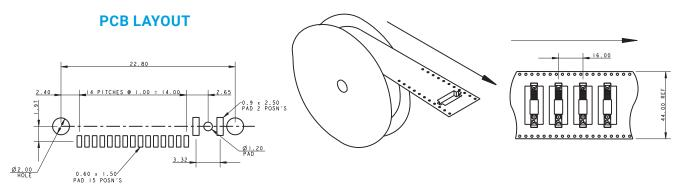




## **SECTION B-B**



# **PACKING DETAILS**



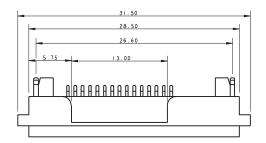
# NOTES:

- 1. ALL DIMENSIONS SHOWN ARE REFERENCE DIMENSIONS UNLESS TOLERANCED.
- PACKED IN TAPE AND REEL, 300 PIECES PER REEL.
- FOR FULL PRODUCT INFORMATION REFER TO ELCO SPECIFICATION 201-01-079.

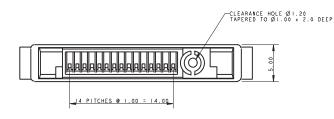


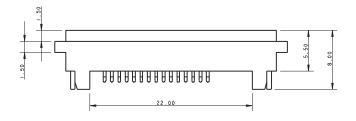


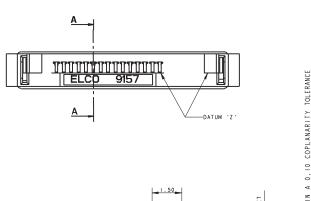
## 9157 SOCKET WITHOUT COAX

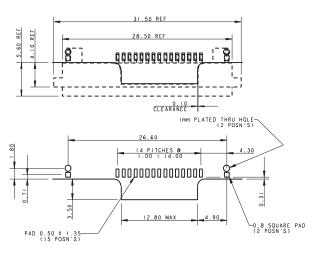




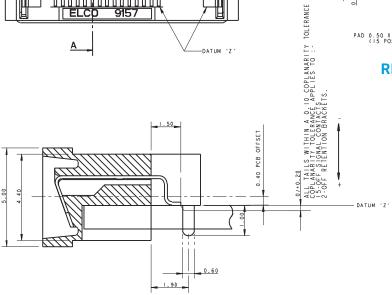








#### **RECOMMENDED PCB LAYOUT**



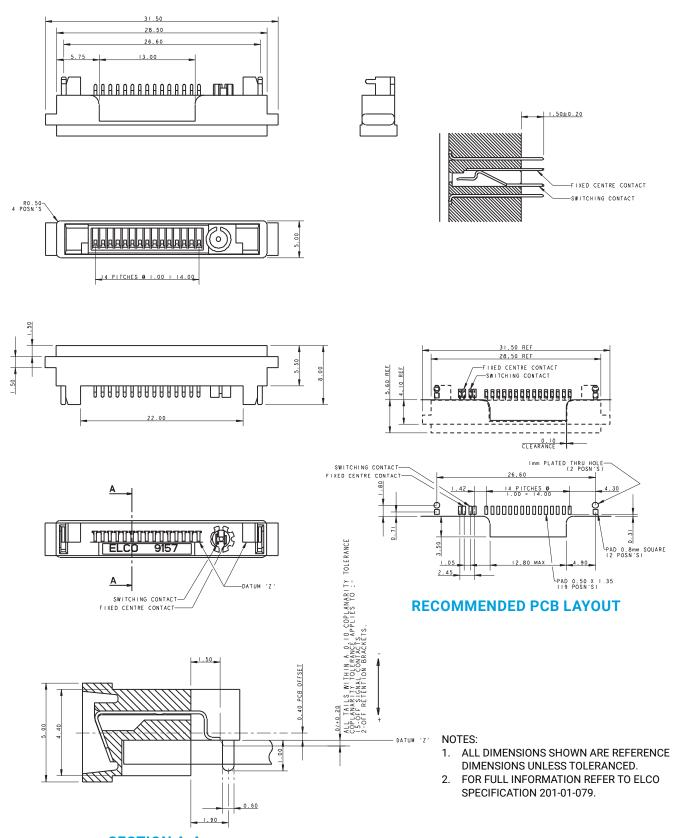
- ALL DIMENSIONS SHOWN ARE REFERENCE DIMENSIONS UNLESS TOLERANCED.
- FOR FULL INFORMATION REFER TO ELCO SPECIFICATION 201-01-079.

**SECTION A-A** 

KYDEER3 | The Important Information/Disclaimer is incorporated in the catalog where these specifications came from or available online at www.avx.com/disclaimer/ by reference and should be reviewed in full before placing any order.



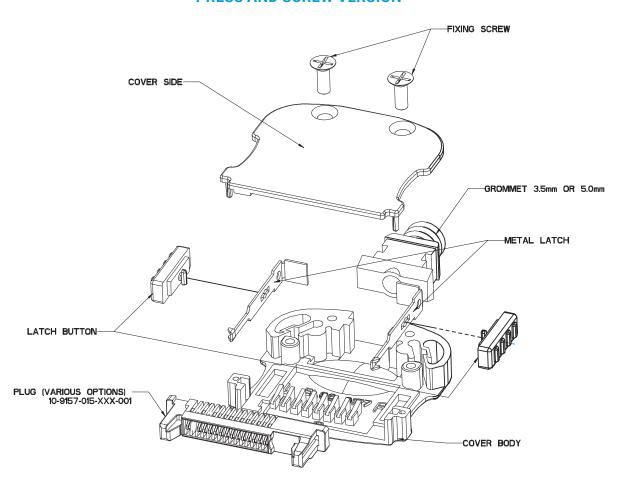
## 9157 SOCKET WITH COAX



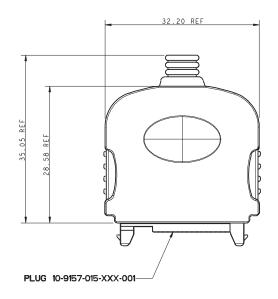
**SECTION A-A** 

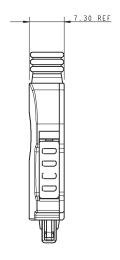


# 30-9157-9700-00-XXX PRESS AND SCREW VERSION



# **COVER KIT SHOWN FULL ASSEMBLED** WITH PLUG ASSEMBLY 10-91557-015-XXX-001





NOTES: ELCO SPECIFICATION 201-01-079.