

POWER TRANSFORMER **CHASSIS MOUNT: Isolation**

N-67A

Electrical Specifications (@25°C)

1. Maximum Power: 150 VA

2. Input Voltage:

Parallel: 115V@50/60Hz Series:230V@50/60Hz 3. Output Voltage: 115V + 5% 4. Full Secondary Load: 1.3 Amps RMS

5. Voltage Regulation: 5 % TYP @ full load to no load

Description:

The N-67A is a power transformer for isolating equipment from direct connection to the powerline. The primary and secondary coils are concentrically wound providing excellent magnetic coupling. Having good magnetic coupling between windings helps reduce leakage flux and phase shift.

Safety:

These units are designed with 2100V isolation between winding to winding and between winding and core. Materials and construction are rated for Class B insulation system.

Dimensions: Unit: In inches

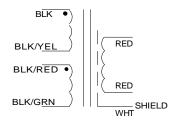
Α	В	С	D	Е	F
3.875	3.281	3.875	2.50	3.00	2.00

Weight: 7.0 Lbs.

Mounting Holes: .375 x .187"

Connections: 10.0±1" leads, 0.250±0.062" Skin & Tin

Schematic:



INPUT - Series: BLK to BLK/GRN, JUMPER BLK/YEL to BLK/RED

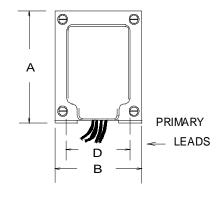
Parallel: BLK to BLK/YEL, JUMPER BLK to BLK/RED and BLK/YEL to BLK/GRN

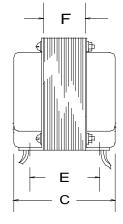
OUTPUT: RED to RED SHIELD: WHT

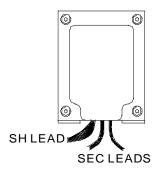
RoHS Compliance: As of manufacturing date February 2016, all standard products meet the requirements of 2015/863/EU, known as the RoHS 3 initiative.

* Upon printing, this document is considered "uncontrolled". Please contact Triad Magnetics' website for the most current version.









Publish Date: May 31, 2019