

1A, 100V - 200V Ultra Fast Surface Mount Rectifier

FEATURES

- Glass passivated chip junction
- Ideal for automated placement
- Low profile package
- Ultra Fast recovery time for high efficiency
- Moisture sensitivity level: level 1, per J-STD-020
- RoHS Compliant
- Halogen-free according to IEC 61249-2-21

APPLICATIONS

- DC to DC converter
- Switching mode converters and inverters
- Lighting application
- Snubber
- Freewheeling application

MECHANICAL DATA

- Case: DO-214AC (SMA)
- Molding compound meets UL 94V-0 flammability rating
- Terminal: Matte tin plated leads, solderable per J-STD-002
- Meet JESD 201 class 2 whisker test
- Polarity: Indicated by cathode band
- Weight: 0.060g (approximately)

KEY PARAMETERS			
PARAMETER	VALUE	UNIT	
I _F	1	Α	
V_{RRM}	100 - 200	V	
I _{FSM}	30	Α	
T_{JMAX}	175	°C	
Package	DO-214AC (SMA)		
Configuration	Single die		









DO-214AC (SMA)



ABSOLUTE MAXIMUM RATINGS (T _A = 25°C unless otherwise noted)					
PARAMETER	SYMBOL	ESH1B	ESH1C	ESH1D	UNIT
Marking code on the device		ESH1B	ESH1C	ESH1D	
Repetitive peak reverse voltage	V_{RRM}	100	150	200	V
Reverse voltage, total rms value	$V_{R(RMS)}$	70	105	140	V
Forward current	l _F	1		А	
Peak forward surge current, 8.3ms single half sine-wave superimposed on rated load	I _{FSM}	30		А	
Junction temperature	T_J	- 55 to +175		°C	
Storage temperature	T _{STG}	- 55 to +175		°C	

1



THERMAL PERFORMANCE			
PARAMETER	SYMBOL	TYP	UNIT
Junction-to-lead thermal resistance	$R_{\Theta JL}$	35	°C/W
Junction-to-ambient thermal resistance	R _{OJA}	85	°C/W

ELECTRICAL SPECIFICATIONS (T _A = 25°C unless otherwise noted)					
PARAMETER	CONDITIONS	SYMBOL	TYP	MAX	UNIT
Forward voltage ⁽¹⁾	I _F = 1A, T _J = 25°C	V _F	-	0.9	V
D (2)	T _J = 25°C	I _R	-	1	μΑ
Reverse current @ rated V _R ⁽²⁾	T _J = 125°C		-	25	μΑ
Junction capacitance	1MHz, V _R = 4.0V	CJ	16	-	pF
Reverse recovery time	$I_F = 0.5A, I_R = 1.0A,$ $I_{rr} = 0.25A$	t _{rr}	-	15	ns

Notes:

- 1. Pulse test with PW = 0.3ms
- 2. Pulse test with PW = 30ms

ORDERING INFORMATION			
ORDERING CODE(1)	PACKAGE	PACKING	
ESH1x	DO-214AC (SMA)	7,500 / Tape & Reel	

Notes:

1. "x" defines voltage from 100V(ESH1B) to 200V(ESH1D)



CHARACTERISTICS CURVES

 $(T_A = 25^{\circ}C \text{ unless otherwise noted})$

Fig.1 Forward Current Derating Curve

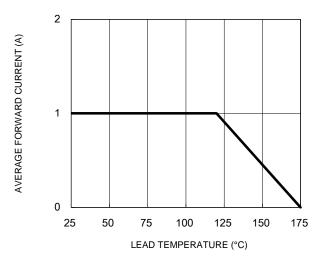


Fig.3 Typical Reverse Characteristics

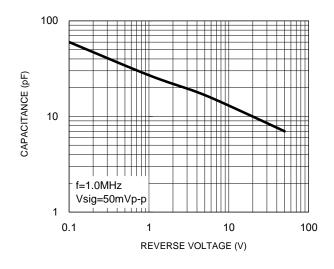
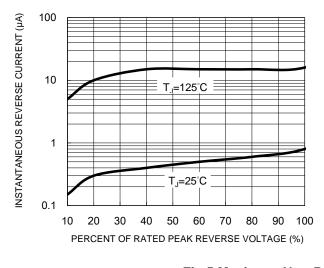


Fig.2 Typical Junction Capacitance

Fig.4 Typical Forward Characteristics



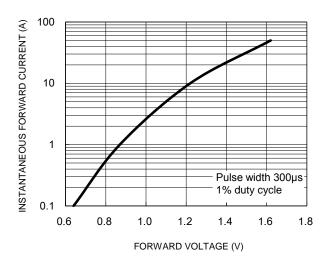
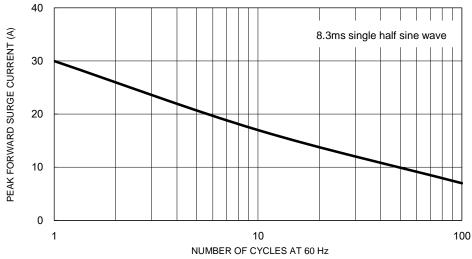


Fig.5 Maximum Non-Repetitive Forward Surge Current



3

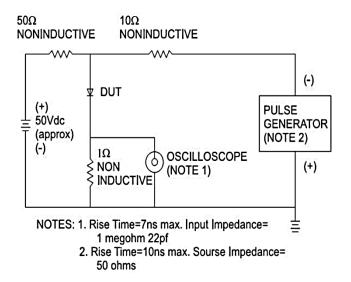


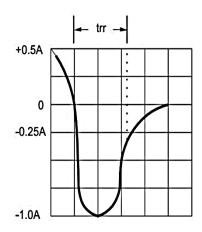
Taiwan Semiconductor

CHARACTERISTICS CURVES

 $(T_A = 25^{\circ}C \text{ unless otherwise noted})$

Fig.6 Reverse Recovery Time Characteristic and Test Circuit Diagram



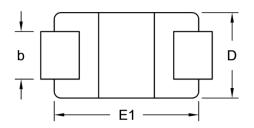


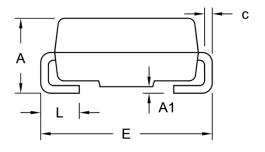




PACKAGE OUTLINE DIMENSIONS

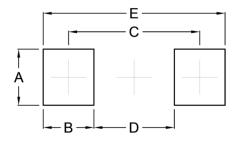
DO-214AC (SMA)





DIM.	Unit (mm)		Unit (Unit (inch)	
Dilvi.	Min.	Max.	Min.	Max.	
Α	1.99	2.50	0.078	0.098	
A1	0.10	0.20	0.004	0.008	
b	1.27	1.58	0.050	0.062	
С	0.15	0.31	0.006	0.012	
D	2.29	2.83	0.090	0.111	
E	4.95	5.33	0.195	0.210	
E1	4.06	4.60	0.160	0.181	
L	0.90	1.41	0.035	0.056	

SUGGESTED PAD LAYOUT



Symbol	Unit (mm)	Unit (inch)
Α	1.68	0.066
В	1.52	0.060
С	3.93	0.155
D	2.41	0.095
E	5.45	0.215

MARKING DIAGRAM



= Marking Code P/N G = Green Compound

= Date Code ΥW F = Factory Code





Notice

Specifications of the products displayed herein are subject to change without notice. TSC or anyone on its behalf, assumes no responsibility or liability for any errors or inaccuracies.

Purchasers are solely responsible for the choice, selection, and use of TSC products and TSC assumes no liability for application assistance or the design of Purchasers' products.

Information contained herein is intended to provide a product description only. No license, express or implied, to any intellectual property rights is granted by this document. Except as provided in TSC's terms and conditions of sale for such products, TSC assumes no liability whatsoever, and disclaims any express or implied warranty, relating to sale and/or use of TSC products including liability or warranties relating to fitness for a particular purpose, merchantability, or infringement of any patent, copyright, or other intellectual property right.

The products shown herein are not designed for use in medical, life-saving, or life-sustaining applications. Customers using or selling these products for use in such applications do so at their own risk and agree to fully indemnify TSC for any damages resulting from such improper use or sale.