HB-IP-2X6-WWW

~100° wide beam

TECHNICAL SPECIFICATIONS:

Dimensions 71.4 x 173.0 mm

Height 11.4 mm

Fastening screw

Ingress protection classes IP67

ROHS compliant yes 1



MATERIAL SPECIFICATIONS:

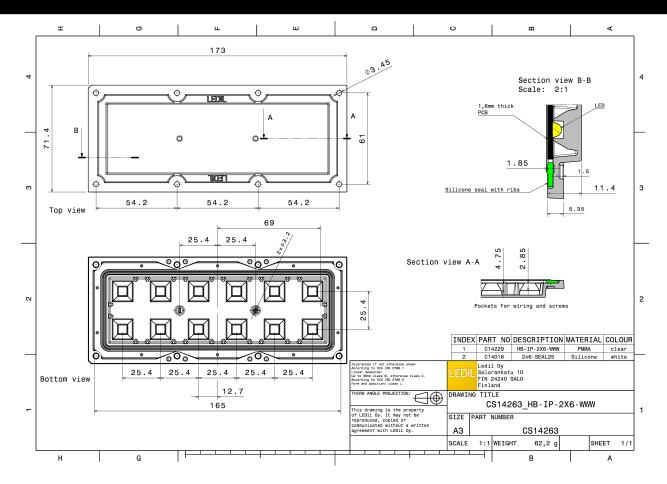
ComponentTypeMaterialColourFinishHB-IP-2X6-WWWMulti-lensPMMAclear2X6-SEAL25SealSiliconewhite

ORDERING INFORMATION:

ComponentQty in boxMOQMPQBox weight (kg)CS14263_HB-IP-2X6-WWWMulti-lens12040408.3


» Box size: 476 x 273 x 247 mm






See also our general installation guide: www.ledil.com/installation_guide






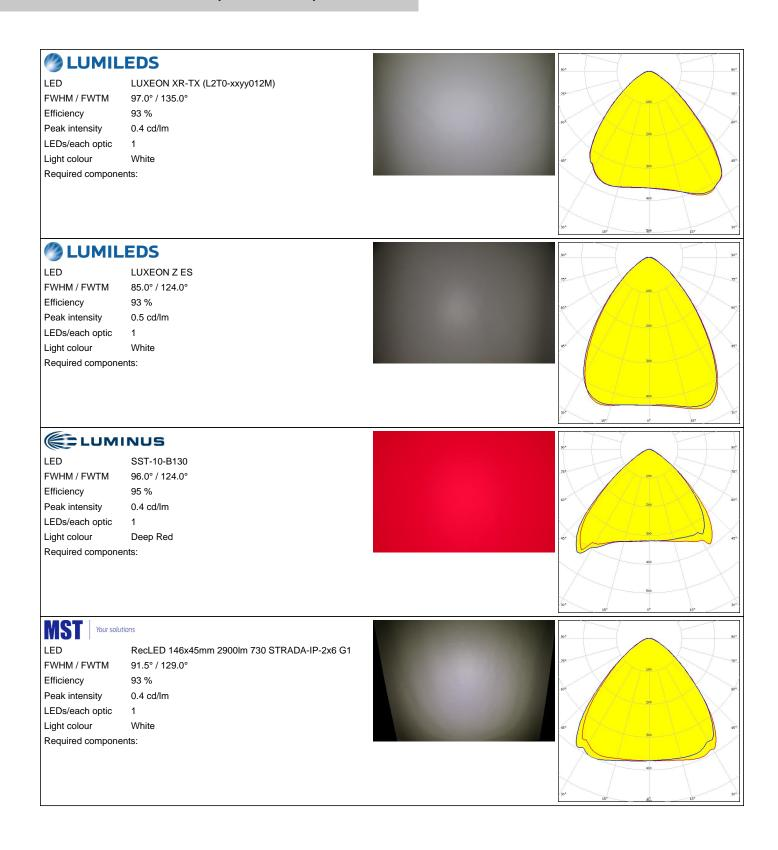









PHOTOMETRIC DATA (MEASURED):

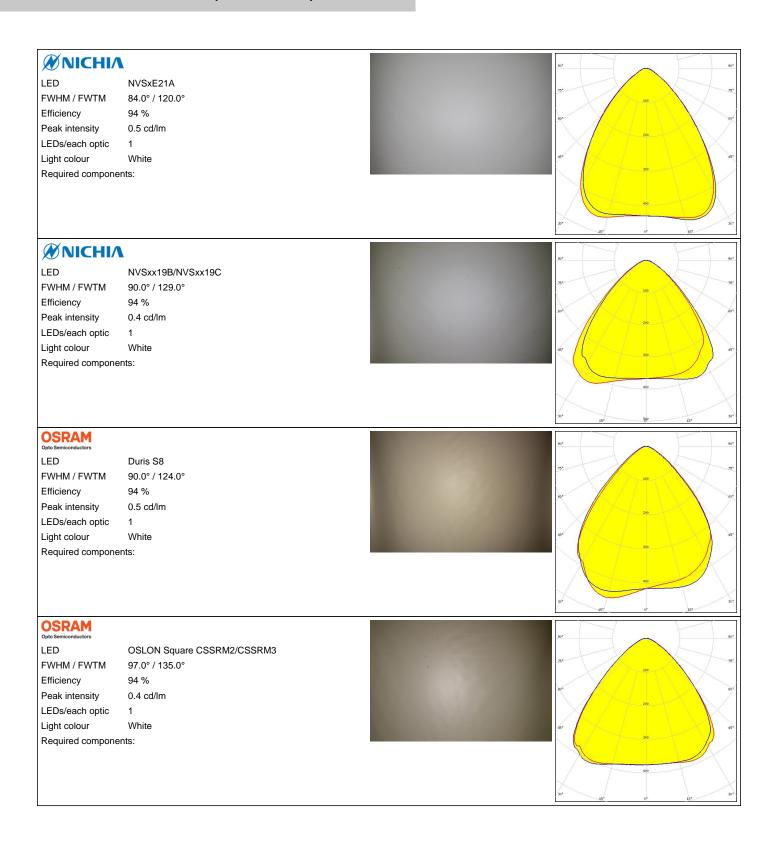



6/21









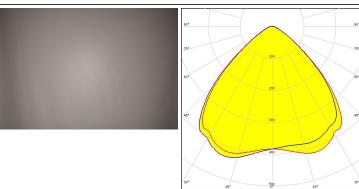


PHOTOMETRIC DATA (MEASURED):

PHILIPS LED For

LED Fortimo FastFlex LED 2x6 DP HE

FWHM / FWTM 93.0° / 122.0°
Efficiency 97 %
Peak intensity 0.5 cd/lm
LEDs/each optic 1
Light colour White
Required components:

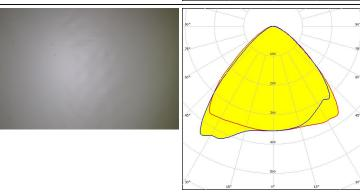


SAMSUNG

LED HILOM RH12 (LH351C)

FWHM / FWTM 94.0° / 130.0°
Efficiency 93 %
Peak intensity 0.4 cd/lm
LEDs/each optic 1

LEDs/each optic 1
Light colour White
Required components:

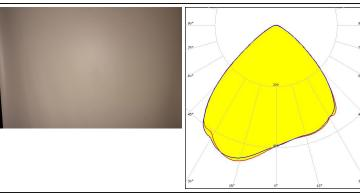


SAMSUNG

LED HiLOM RM12 ZP (LH502C)

FWHM / FWTM 92.0° / 122.0°
Efficiency 96 %
Peak intensity 0.5 cd/lm
LEDs/each optic 1

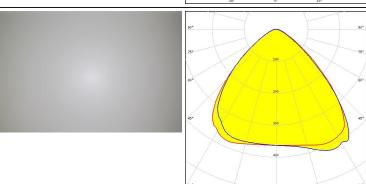
Light colour White Required components:



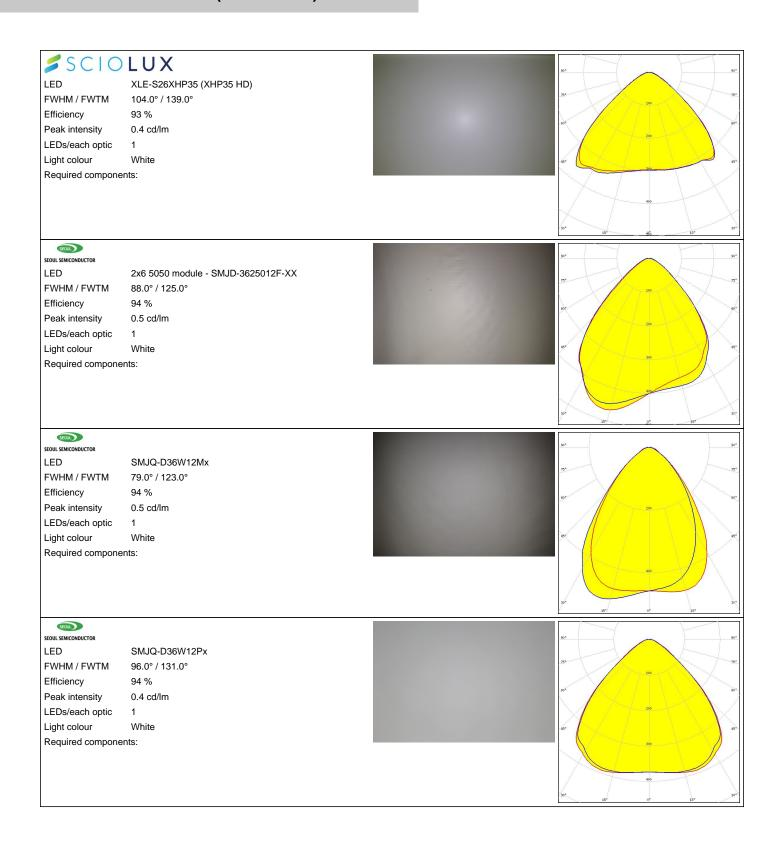
SCIOLUX

LED XLE-S22C4XTEHE (XT-E HE)


FWHM / FWTM 95.0° / 129.0°
Efficiency 94 %
Peak intensity 0.4 cd/lm
LEDs/each optic 1
Light colour White
Required components:














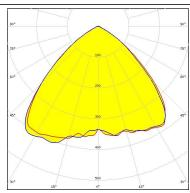


CREE + LED

LED J Series 5050 Round LES

FWHM / FWTM 98.0° / 130.0°
Efficiency 94 %
Peak intensity 0.4 cd/lm
LEDs/each optic 1
Light colour White

Required components:

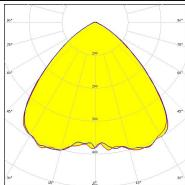


CREE \$\(\phi\) LED

LED J Series 5050 Square LES

FWHM / FWTM 94.0° / 123.0°
Efficiency 96 %
Peak intensity 0.4 cd/lm
LEDs/each optic 1
Light colour White

Required components:

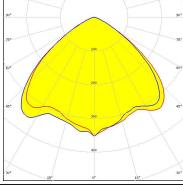


CREE + LED

LED MHB-A/B FWHM / FWTM 106.0° / 131.0°

Efficiency 87 %
Peak intensity 0.4 cd/lm
LEDs/each optic 1
Light colour White

Light colour
Required components:

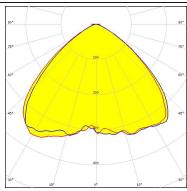


CREE - LED

LED XHP35 HD FWHM / FWTM 101.0° / 129.0°

Efficiency 91 %
Peak intensity 0.4 cd/lm
LEDs/each optic 1
Light colour White

Required components:



PHOTOMETRIC DATA (SIMULATED):



LED XP-E

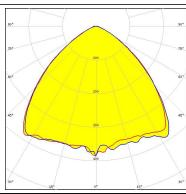
FWHM / FWTM 99.0° / 129.0°

Efficiency 94 %

Peak intensity 0.4 cd/lm

LEDs/each optic 1
Light colour White

Required components:



CREE - LED

LED XP-G2 HE

FWHM / FWTM 108.0° / 140.0°

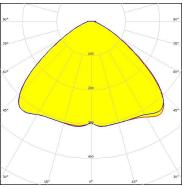
Efficiency 93 %

Peak intensity 0.3 cd/lm

LEDs/each optic 1

Light colour White

Required components:



CREE - LED

LED XP-G3

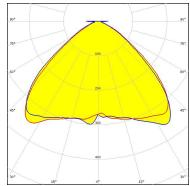
FWHM / FWTM 95.0° / 145.0°

Efficiency 91 %

Peak intensity 0.4 cd/lm

LEDs/each optic 1
Light colour White

Required components:



MUMILEDS

LED LUXEON 5050 Round LES

FWHM / FWTM 92.0° / 125.0°

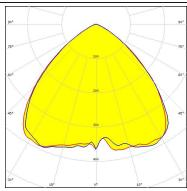
Efficiency 93 %

Peak intensity 0.4 cd/lm

Light colour White

Required components:

LEDs/each optic

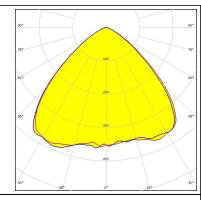




LED LUXEON 5050 Round LES

FWHM / FWTM 98.0° / 130.0°
Efficiency 90 %
Peak intensity 0.4 cd/lm
LEDs/each optic 1
Light colour White
Required components:

Protective plate, glass



MUMILEDS

LED LUXEON 5050 Square LES

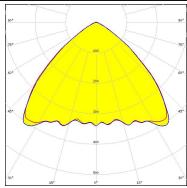
FWHM / FWTM 90.0° / 122.0°
Efficiency 96 %
Peak intensity 0.5 cd/lm
LEDs/each optic 1
Light colour White

Required components:

WNICHIA

LED NV4WB35AM
FWHM / FWTM 98.0° / 123.0°
Efficiency 96 %
Peak intensity 0.4 cd/lm
LEDs/each optic 1
Light colour White

Required components:

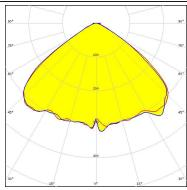


WNICHIA

LED NVSW219F FWHM / FWTM 110.0° / 132.0°

Efficiency 92 %
Peak intensity 0.3 cd/lm
LEDs/each optic 1
Light colour White

Required components:



PHOTOMETRIC DATA (SIMULATED):

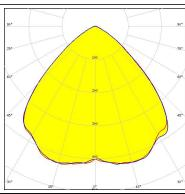


LED NVSxE21A $\mathsf{FWHM}\,/\,\mathsf{FWTM}$ 94.0° / 122.0°

Efficiency 95 % Peak intensity 0.4 cd/lm LEDs/each optic

Light colour White

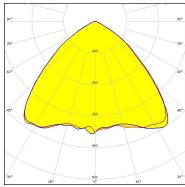
Required components:



LED PrevaLED Brick HP IP 2x6

FWHM / FWTM 98.0° / 124.0° Efficiency 96 % Peak intensity 0.4 cd/lm LEDs/each optic 1 White Light colour

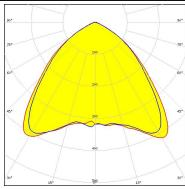
Required components:



OSRAM Opto Semiconductors

LED OSCONIQ P 3030 FWHM / FWTM 94.0° / 126.0° Efficiency 96 % Peak intensity 0.4 cd/lm LEDs/each optic 1 Light colour White

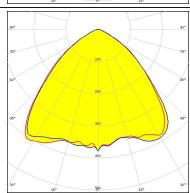
Required components:



OSRAM

LED OSCONIQ P 3737 (2W version)

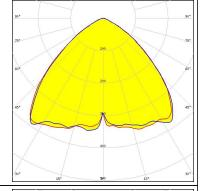
FWHM / FWTM 95.0° / 127.0° Efficiency 94 % Peak intensity 0.4 cd/lm LEDs/each optic White Light colour Required components:



OSRAM

LED OSCONIQ P 3737 (3W version)

FWHM / FWTM 98.0° / 127.0°
Efficiency 94 %
Peak intensity 0.4 cd/lm
LEDs/each optic 1
Light colour White



OSRAM

Required components:

Opto Semiconductor

LED OSCONIQ P 3737 Flat

FWHM / FWTM 94.0° / 126.0°

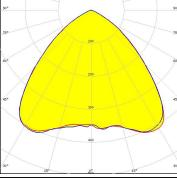
Efficiency 96 %

Peak intensity 0.4 cd/lm

LEDs/each optic 1

Light colour White

Required components:



PHILIPS

LED Fortimo FastFlex LED 2x6 DPX G4

FWHM / FWTM 105.0° / 92.0°

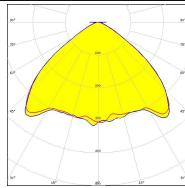
Efficiency 94 %

Peak intensity 0.4 cd/lm

LEDs/each optic 1

Light colour White

Required components:



SAMSUNG

LED LH181B
FWHM / FWTM 90.0° / 124.0°
Efficiency 96 %

Peak intensity 0.4 cd/lm LEDs/each optic 1 Light colour White Required components:



SAMSUNG

LH351B

FWHM / FWTM 100.0° / 130.0°

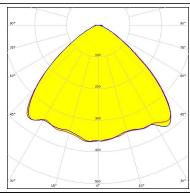
Efficiency 94 %

0.4 cd/lm

Peak intensity

LEDs/each optic Light colour White

Required components:



SAMSUNG

LED LH351D

FWHM / FWTM 107.0° / 145.0°

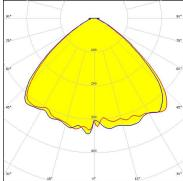
Efficiency 92 %

Peak intensity 0.4 cd/lm

LEDs/each optic 1

White Light colour

Required components:



SAMSUNG

LED LH502C

FWHM / FWTM 96.0° / 124.0°

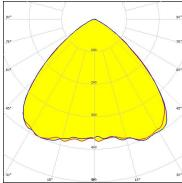
Efficiency 96 %

Peak intensity 0.4 cd/lm

LEDs/each optic 1

Light colour White

Required components:



SEOUL SEOUL SEMICONDUCTOR

LED Z5M4

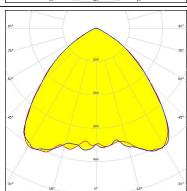
FWHM / FWTM 94.0° / 125.0°

Efficiency 96 %

Peak intensity 0.4 cd/lm

LEDs/each optic White Light colour

Required components:







LED

Z8Y22T

FWHM / FWTM

93.0° / 131.0° 94 %

Efficiency Peak intensity

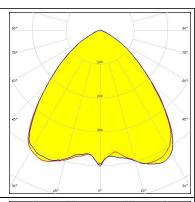
0.5 cd/lm

LEDs/each optic

Light colour

White

Required components:



TOSHIBA

LED TL1L2

FWHM / FWTM

100.0° / 125.0°

Efficiency

91 %

Peak intensity

0.4 cd/lm

LEDs/each optic

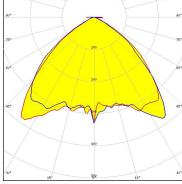
1

Light colour

White

White

Required components:



TOSHIBA

LED

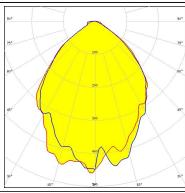
TL1L3 $\mathsf{FWHM}\,/\,\mathsf{FWTM}$ Asymmetric

Efficiency 84 %

Peak intensity 0.5 cd/lm

LEDs/each optic 1

Light colour Required components:





GENERAL INFORMATION:

NOTE: The typical beam angle will be changed by different color, chip size and chip position tolerance. The typical total beam angle is the full angle measured where the luminous intensity is half of the peak value.

MATERIALS:

As part of our continuous research and improvement processes, and to ensure the best possible quality and availability of our products, LEDiL reserves the right to change material grades without notice.

PRODUCT DATA USER AGREEMENT AND DISCLAIMER:

The measured data in the provided downloadable LEDiL Product Datasheets and Mechanical 2D-Drawings is rounded and provided as reference for planning. LEDiL Oy's optical specifications have been verified by conducting performance testing of the products in accordance with the company's quality system. The reported data are averaged results of multiple measurements with typical variation. LEDiL Oy reserves the right to without prior notification make changes and improvements to its products.

LEDiL Oy assumes neither warranty, nor guarantee nor any other liability of any kind for the contents and correctness of the provided data. The provided data has been generated with highest diligence but the provided data may in reality not represent the complete possible variation range of all intrinsic parameters. Therefore, in certain cases a deviation from the provided data could occur.

LEDiL Oy reserves the right to undertake technical changes of its products without further notification which could lead to changes in the provided data. LEDiL Oy assumes no liability of any kind for the possible deviation from any provided data or any other damage resulting from the usage of the provided data.

The user agrees to this disclaimer and user agreement with the download or usage of the provided files.

LEDIL Oy

Joensuunkatu 13 FI-24240 SALO Finland

LEDiL Inc.

228 West Page Street Suite D Sycamore IL 60178 USA

Ledil Optics Technology (Shenzhen) Co., Ltd.

405 , Block B Casic Motor Building Shenzhen 518057 P.R.CHINA

Local sales and technical support

www.ledil.com/ where_to_buy

Shipping locations

Salo, Finland Hong Kong, China

Distribution Partners

21/21

www.ledil.com/ where_to_buy