STRADA-IP-2X6-VSM

IESNA Type V (square) beam for wide area lighting such as car parks

TECHNICAL SPECIFICATIONS:

Dimensions	173.0 x 71.4 mm
Height	8 mm
Fastening	screw
Ingress protection classes	IP67
ROHS compliant	yes 🕕



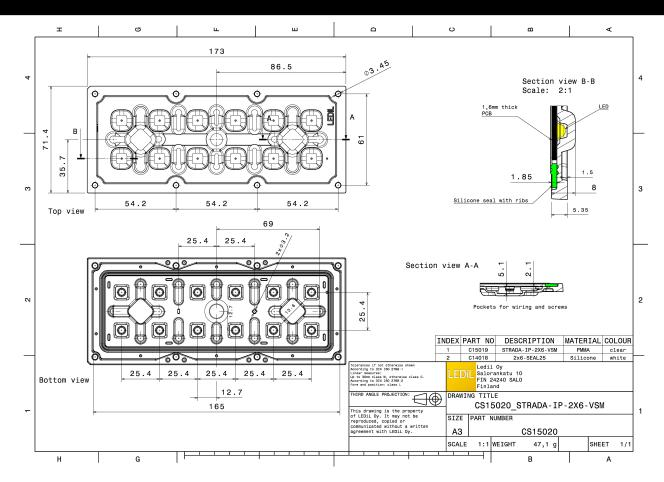
MATERIAL SPECIFICATIONS:

Component	Type	Material	Colour	Finish
STRADA-IP-2X6-VSM	Multi-lens	PMMA	clear	
2X6-SEAL25	Seal	Silicone	white	

ORDERING INFORMATION:

Component		Qty in box	MOQ	MPQ	Box weight (kg)
CS15020_STRADA-IP-2X6-VSM	Multi-lens	120	40	40	6.6
» Box size: 476 x 273 x 247 mm					





See also our general installation guide: www.ledil.com/installation_guide

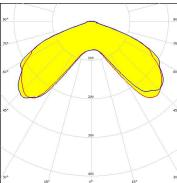




LED Bridgelux SMD 5050 FWHM / FWTM 136.0° / 146.0°

Efficiency 94 %
Peak intensity 0.4 cd/lm
LEDs/each optic 1
Light colour White

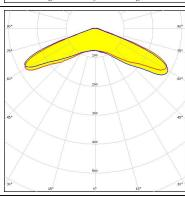
Required components:



COMET

LED QUICK FLUX 2x6 LED XG xxx G7+

FWHM / FWTM Asymmetric
Efficiency 94 %
Peak intensity 0.5 cd/lm
LEDs/each optic 1
Light colour White
Required components:

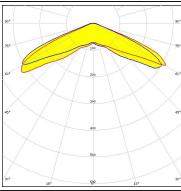


CONET

LED QUICK FLUX 2x6 LED XT xxx G5

FWHM / FWTM 136.0° / 149.0° Efficiency 94 %

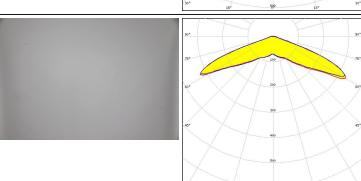
Peak intensity 0.5 cd/lm LEDs/each optic 1
Light colour White Required components:



CREE - LED

LED XP-G2

FWHM / FWTM 140.0° / 146.0°



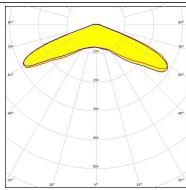


CREE \$\text{LED}

LED XP-G3 FWHM / FWTM 141.0° / 153.0°

Efficiency 94 %
Peak intensity 0.5 cd/lm

LEDs/each optic 1
Light colour White
Required components:

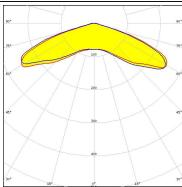


CREE - LED

LED XP-L HD

FWHM / FWTM 145.0° / 154.0°
Efficiency 94 %
Peak intensity 0.4 cd/lm
LEDs/each optic 1

Light colour White Required components:

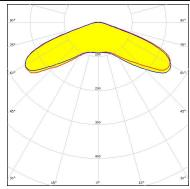


CREE - LED

LED XP-L2

FWHM / FWTM 142.0° / 159.0°

Efficiency 94 %
Peak intensity 0.4 cd/lm
LEDs/each optic 1
Light colour White

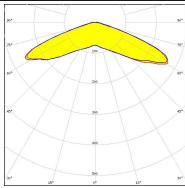


CREE - LED

Required components:

LED XT-E

FWHM / FWTM 142.0° / 158.0°

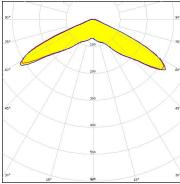




CREE \$\text{LED}

LED XT-E HE FWHM / FWTM 132.0° / 145.0°

Efficiency 94 %
Peak intensity 0.5 cd/lm
LEDs/each optic 1
Light colour White

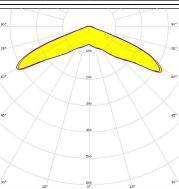


MUMILEDS

Required components:

LED LUXEON T FWHM / FWTM 137.0° / 142.0°

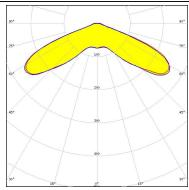
Efficiency 94 %
Peak intensity 0.5 cd/lm
LEDs/each optic 1
Light colour White
Required components:



MATERIAL PROPERTY OF THE PROP

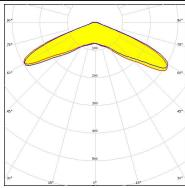
LED LUXEON V FWHM / FWTM 139.0° / 149.0°

Efficiency 94 %
Peak intensity 0.4 cd/lm
LEDs/each optic 1
Light colour White
Required components:



DESCRIPTION LUMILEDS

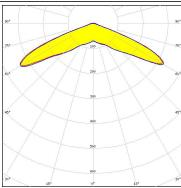
LED LUXEON V2 FWHM / FWTM 136.0° / 144.0°





LED LUXEON XR-TX (L2T0-xxyy012M)

FWHM / FWTM 137.0° / 145.0°
Efficiency 94 %
Peak intensity 0.5 cd/lm
LEDs/each optic 1
Light colour White



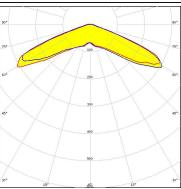
ELUMINUS

Required components:

LED SST-10-B130 FWHM / FWTM 138.0° / 146.0°

Efficiency 96 %
Peak intensity 0.5 cd/lm
LEDs/each optic 1

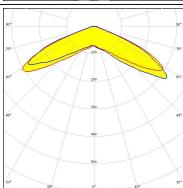
Light colour Deep Red Required components:



NST Your solutions

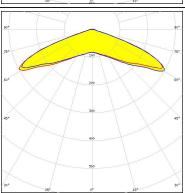
LED RecLED 146x45mm 2900lm 730 STRADA-IP-2x6 G1

FWHM / FWTM Asymmetric
Efficiency 97 %
Peak intensity 0.5 cd/lm
LEDs/each optic 1
Light colour White
Required components:



WNICHIA

LED NVSW219D FWHM / FWTM 141.0° / 150.0°





WNICHIA

LED NVSW219F FWHM / FWTM 141.0° / 147.0°

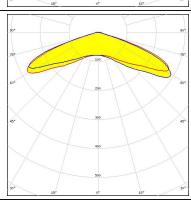
Efficiency 94 %
Peak intensity 0.5 cd/lm
LEDs/each optic 1

LEDs/each optic 1
Light colour White
Required components:

WNICHIA

LED NVSW319B FWHM / FWTM 145.0° / 153.0°

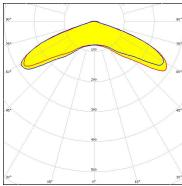
Efficiency 94 %
Peak intensity 0.5 cd/lm
LEDs/each optic 1
Light colour White
Required components:



WNICHIA

LED NVSW3x9A FWHM / FWTM 140.0° / 149.0°

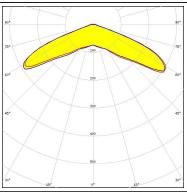
Efficiency 94 %
Peak intensity 0.4 cd/lm
LEDs/each optic 1
Light colour White
Required components:



WNICHIA

LED NVSxx19B/NVSxx19C

FWHM / FWTM 140.0° / 149.0°



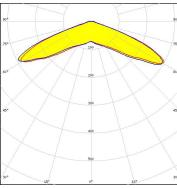
PHOTOMETRIC DATA (MEASURED):

OSRAM

LED PrevaLED Brick HP IP 2x6

FWHM / FWTM 138.0° / 146.0°
Efficiency 97 %
Peak intensity 0.5 cd/lm
LEDs/each optic 1

Light colour White Required components:




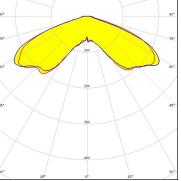
OSRAM

Opto Semiconducto

LED Duris S8
FWHM / FWTM 137.0° / 148.0°
Efficiency 94 %
Peak intensity 0.4 cd/lm
LEDs/each optic 1

Light colour White Required components:



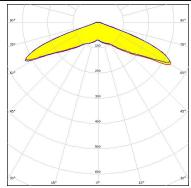


PHILIPS

LED Fortimo FastFlex LED 2x6 DP G4

FWHM / FWTM 140.0° / 146.0°

Efficiency 94 %
Peak intensity 0.6 cd/lm
LEDs/each optic 1
Light colour White

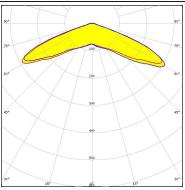


PHILIPS

Required components:

LED Fortimo FastFlex LED 2x6 DP G5

FWHM / FWTM 139.0° / 148.0°

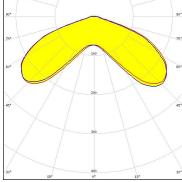


PHILIPS

Required components:

LED Fortimo FastFlex LED 2x6 DP HE

FWHM / FWTM 138.0° / 150.0°
Efficiency 98 %
Peak intensity 0.4 cd/lm
LEDs/each optic 1
Light colour White



SAMSUNG

LED HILOM RM12 ZP (LH502C)

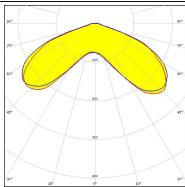
FWHM / FWTM 138.0° / 150.0°

Efficiency 98 %

Peak intensity 0.4 cd/lm

LEDs/each optic 1

Light colour White



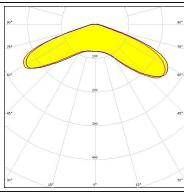
SCIOLUX

Required components:

LED ROY-S26XPL2 (XP-L2)

FWHM / FWTM 141.0° / 158.0°

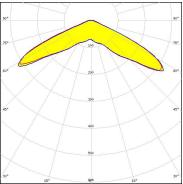
Efficiency 94 %
Peak intensity 0.4 cd/lm
LEDs/each optic 1
Light colour White
Required components:



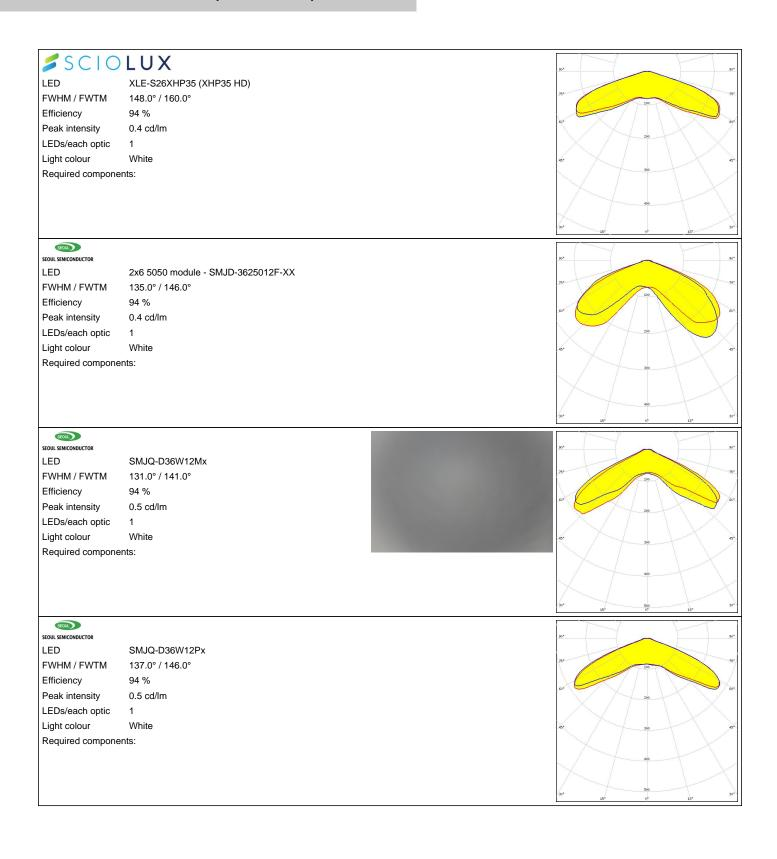
SCIOLUX

LED XLE-S22C4XTEHE (XT-E HE)

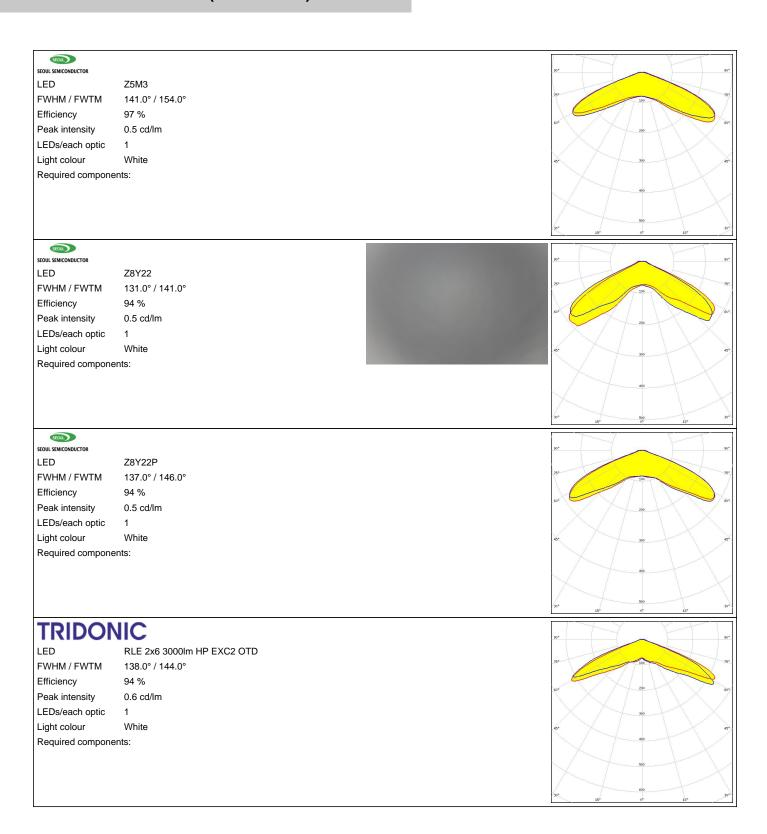
FWHM / FWTM 132.0° / 145.0° Efficiency 94 %











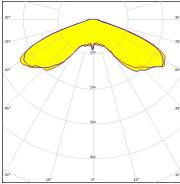
PHOTOMETRIC DATA (SIMULATED):



LED J Series 5050 Round LES

FWHM / FWTM 141.0° / 153.0°
Efficiency 95 %
Peak intensity 0.3 cd/lm
LEDs/each optic 1
Light colour White

Required components:



CREE - LED

LED J Series 5050 Round LES

FWHM / FWTM 143.0° / 156.0°

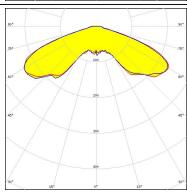
Efficiency 94 %

Peak intensity 0.3 cd/lm

LEDs/each optic 1

Light colour White

Required components:

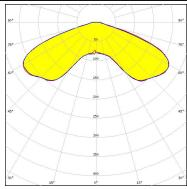


CREE + LED

LED J Series 5050 Square LES

FWHM / FWTM 142.0° / 155.0°
Efficiency 95 %
Peak intensity 0.3 cd/lm
LEDs/each optic 1
Light colour White

Required components:

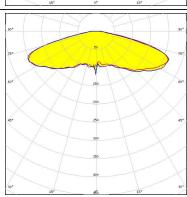


CREE - LED

LED XHP35 HD FWHM / FWTM 157.0° / 171.0°

Efficiency 93 %
Peak intensity 0.3 cd/lm
LEDs/each optic 1
Light colour White

Required components:



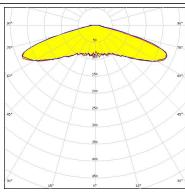
PHOTOMETRIC DATA (SIMULATED):



LED XP-G2 HE
FWHM / FWTM 150.0° / 161.0°
Efficiency 93 %

Peak intensity 0.3 cd/lm LEDs/each optic 1
Light colour White

Required components:



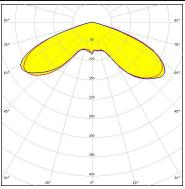
MUMILEDS

LED LUXEON 5050 Round LES

FWHM / FWTM 139.0° / 152.0°
Efficiency 82 %
Peak intensity 0.3 cd/lm
LEDs/each optic 1
Light colour White

Required components:

Protective plate, glass



LUMILEDS

LED LUXEON 5050 Round LES

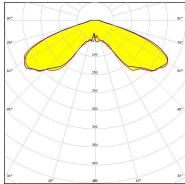
 FWHM / FWTM
 143.0° / 156.0°

 Efficiency
 92 %

 Peak intensity
 0.3 cd/lm

Peak intensity 0.3 cd/lm
LEDs/each optic 1
Light colour White
Required components:

n

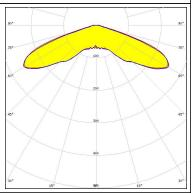


WNICHIA

LED NV4WB35AM FWHM / FWTM 143.0° / 154.0°

Efficiency 95 %
Peak intensity 0.4 cd/lm
LEDs/each optic 1
Light colour White

Required components:



PHOTOMETRIC DATA (SIMULATED):

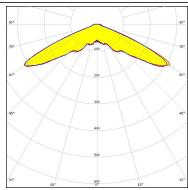


LED NVSxE21A FWHM / FWTM 136.0° / 145.0°

Efficiency 93 % Peak intensity 0.5 cd/lm LEDs/each optic

White

Required components:



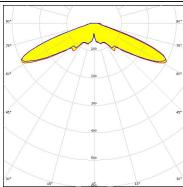
OSRAM

Light colour

LED OSCONIQ P 3030 FWHM / FWTM 141.0° / 154.0° Efficiency 95 %

Peak intensity 0.4 cd/lm LEDs/each optic 1 White Light colour

Required components:

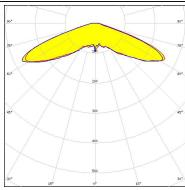


OSRAM Opto Semiconductors

LED OSCONIQ P 3737 (3W version)

FWHM / FWTM Asymmetric Efficiency 94 % Peak intensity 0.4 cd/lm LEDs/each optic 1 Light colour White

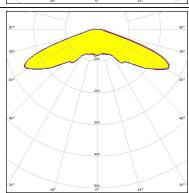
Required components:



OSRAM

LED OSCONIQ P 3737 (3W version)

FWHM / FWTM Asymmetric 94 % Efficiency Peak intensity 0.4 cd/lm LEDs/each optic White Light colour Required components:



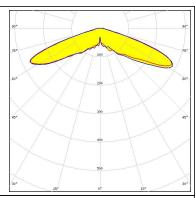
PHOTOMETRIC DATA (SIMULATED):

OSRAM

LED OSLON Square CSSRM2/CSSRM3

FWHM / FWTM 142.0° / 156.0°
Efficiency 91 %
Peak intensity 0.4 cd/lm
LEDs/each optic 1
Light colour White

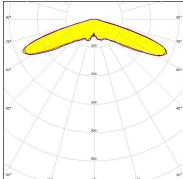
Required components:



OSRAM

Opto Semiconductor

LED OSLON SSL 150
FWHM / FWTM 145.0° / 157.0°
Efficiency 93 %
Peak intensity 0.4 cd/lm
LEDs/each optic 1
Light colour White
Required components:



PHILIPS

LED Fortimo FastFlex LED 2x6 DPX G4

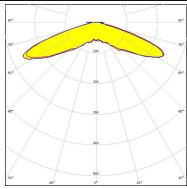
 FWHM / FWTM
 144.0° / 158.0°

 Efficiency
 89 %

 Peak intensity
 0.4 cd/lm

LEDs/each optic 1
Light colour White

Required components:



SAMSUNG

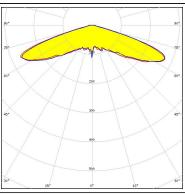
LED LH351C FWHM / FWTM Asymmetric

Efficiency 94 %
Peak intensity 0.4 cd/lm
LEDs/each optic 1

White

Required components:

Light colour





PHOTOMETRIC DATA (SIMULATED):

SAMSUNG

LED LH351D

FWHM / FWTM 156.0° / 164.0°

Efficiency 94 %

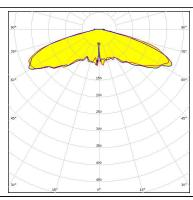
0.3 cd/lm

LEDs/each optic 1

Light colour White

Required components:

Peak intensity



SEOUL SEMICONDUCTOR

LED Z5M1/Z5M2

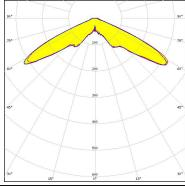
FWHM / FWTM 131.0° / 140.0°

Efficiency 92 %

Peak intensity 0.5 cd/lm LEDs/each optic 1

LEDs/each optic 1
Light colour White

Required components:



SEOUL SEMICONDUCTO

LED Z5M4

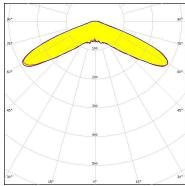
FWHM / FWTM 138.0° / 150.0°

Efficiency 95 %

Peak intensity 0.4 cd/lm

LEDs/each optic 1
Light colour White

Required components:



PRODUCT DATASHEET

CS15020_STRADA-IP-2X6-VSM

GENERAL INFORMATION:

NOTE: The typical beam angle will be changed by different color, chip size and chip position tolerance. The typical total beam angle is the full angle measured where the luminous intensity is half of the peak value.

MATERIALS:

As part of our continuous research and improvement processes, and to ensure the best possible quality and availability of our products, LEDiL reserves the right to change material grades without notice.

PRODUCT DATA USER AGREEMENT AND DISCLAIMER:

The measured data in the provided downloadable LEDiL Product Datasheets and Mechanical 2D-Drawings is rounded and provided as reference for planning. LEDiL Oy's optical specifications have been verified by conducting performance testing of the products in accordance with the company's quality system. The reported data are averaged results of multiple measurements with typical variation. LEDiL Oy reserves the right to without prior notification make changes and improvements to its products.

LEDiL Oy assumes neither warranty, nor guarantee nor any other liability of any kind for the contents and correctness of the provided data. The provided data has been generated with highest diligence but the provided data may in reality not represent the complete possible variation range of all intrinsic parameters. Therefore, in certain cases a deviation from the provided data could occur.

LEDiL Oy reserves the right to undertake technical changes of its products without further notification which could lead to changes in the provided data. LEDiL Oy assumes no liability of any kind for the possible deviation from any provided data or any other damage resulting from the usage of the provided data.

The user agrees to this disclaimer and user agreement with the download or usage of the provided files.

LEDIL Oy

Joensuunkatu 13 FI-24240 SALO Finland

LEDiL Inc.

228 West Page Street Suite D Sycamore IL 60178 USA

Ledil Optics Technology (Shenzhen) Co., Ltd.

405, Block B **Casic Motor Building** Shenzhen 518057 P.R.CHINA

Local sales and technical support

www.ledil.com/ where_to_buy

Shipping locations

Salo, Finland Hong Kong, China

Distribution Partners

www.ledil.com/ where_to_buy