

**Acoustic Product Specification** 

**Product Number: WST-1212S** 



Release | Revision: B/2018

#### **CONTENTS**

This document contains the technical specifications for the electromagnetic buzzer.

#### Page 1

Specifications

Mechanical Characteristics

#### Page 2

**Environment Test** 

Reliability Test

#### Page 3

Recommended Temperature Profile

Inspection Fixture

#### Page 4

Frequency Response Curve

#### Page 5

Dimensions

#### Page 6

**Packing** 

Specifications			
Item	Unit	Specification	Condition
Rated Voltage	VDC	12.0	
Operating Voltage	VDC	10.0 ~ 14.0	
Mean Current	mA	40 Max.	At rated voltage
Sound Output	dBA	85	At 10cm at rated voltage
Rated Frequency	Hz	2300 ±300	
Operating Temp	°C	-20 ~ +70	
Storage Temp	°C	-30 ~ +80	
Dimension	mm	φ12.0×H9.5	See attached drawing
Weight	gram	2.0	
Material		PPO (Black)	
Terminal		PIN Type Plating Sn	See attached drawing
Environmental Protection Regulation		RoHS	

#### **Test condition:**

**Temperature:** +25±2 °C **Related humidity:** 65±5% **Air pressure:** 86-106KPa

	Mechanical Characteristics		
Item	Test condition	<b>Evaluation standard</b>	
Solderability	Lead terminals are immersed in rosin for 5 seconds and then immersed in the solder bath at +250±5°C for 3±0.5 seconds.	90% min. lead terminals shall be wet with solder.  No interference in operation.	
Soldering Heat Resistance	Lead terminals are immersed in the soldering bath at +250±5°C for 2±0.5 seconds.		
Terminal Mechanical Strength	Apply the terminal with 1KG tension for 1 minute.	No damage and cutting off.	
Vibration	The part shall be subjected to a vibration cycle of 10Hz to 55Hz to 10Hz in a period of 1 minute. Total peak amplitude shall be 1.52mm(9.3G). The vibration test shall consist of 2 hours per axis in each three axes(X,Y,Z). Total 6 hours.	After the test, the part shall meet specifications without any damage in appearance and performance except SPL.	
Drop Test	The part is dropped from a height of 75cm onto a 40mm thick wooden board 3 times in 3 axes(X,Y,Z). Total of 9 times.		



# soberton inc.

# **WST BUZZER**

**Acoustic Product Specification** 

**Product Number: WST-1212S** 



Release | Revision: B/2018

#### **CONTENTS**

This document contains the technical specifications for the electromagnetic buzzer.

#### Page 1

**Specifications** 

Mechanical Characteristics

#### Page 2

**Environment Test** 

Reliability Test

#### Page 3

Recommended Temperature Profile

Inspection Fixture

#### Page 4

Frequency Response Curve

#### Page 5

Dimensions

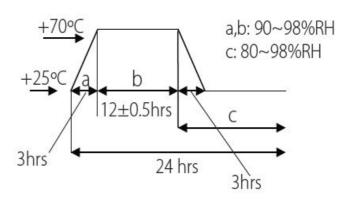
#### Page 6

Packing

Environment Test			
Item	Test condition	Evaluation standard	
High Temp. Test	The part is placed in a chamber at +70°C for 96 hours.	After the test, the part shall meet specifications without any degradation in appearance and	
Low Temp. Test	The part is placed in a chamber at -30°C for 96 hours.		
Thermal Shock	The part shall be subjected to 10 cycles. Each cycle shall consist of:  70°C  -30°C  30 min  60 min	performance except SPL. After 4 hours at +25°C, the SPL should be in ±10dBA compared with initial one.	

Temp./Humidity Cycle

The part shall be subjected to 10 cycles. One cycle shall be 24 hours and consist of:



Reliability Test			
Item	Test condition	Evaluation standard	
Operating Life Test	Ordinary Temperature The part shall be subjected to 96 hours of continuous operation at +25°C±10°C.	After the test, the part shall meet specifications without any degradation in appearance and	
	<b>High Temperature</b> The part shall be subjected to	performance except SPL.	
	72 hours of continuous operation at +60°C at 12.0V applied.	After 4 hours at +25°C, the SPL should be in ±10dBA compared with initial one.	
	Low Temperature The part shall be subjected to 72 hours of continuous operation at -20°C at 12.0V applied.		
	<b>High and Low Voltage</b> Applying 10.0 voltage and		

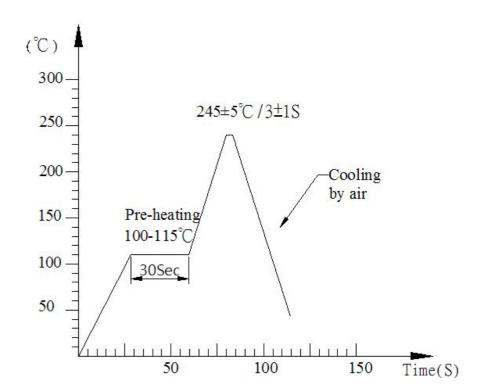
14.0 voltage, available time

24 hours each.

#### **Standard test condition:**

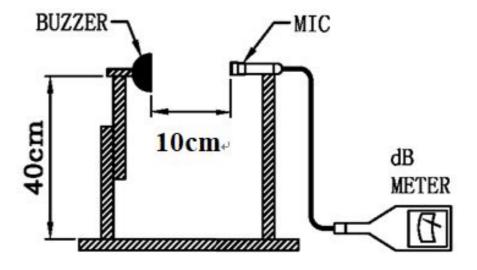
a) Temperature: +5~+35°C **b) Humidity:** 45~85% c) Pressure: 86~106KPa





### **Inspection Fixture**

Input Signal: 12 VDC, 2300Hz



Mic: RION S.P.L meter UC30 or equivalent S.G: Hewlett Packard 33120A Function Generator or equivalent

# soberton inc.

**WST BUZZER** 

**Acoustic Product Specification** 

**Product Number: WST-1212S** 



Release | Revision: B/2018

#### **CONTENTS**

This document contains the technical specifications for the electromagnetic buzzer.

#### Page 1

Specifications

Mechanical Characteristics

#### Page 2

**Environment Test** 

Reliability Test

#### Page 3

Recommended Temperature Profile

Inspection Fixture

#### Page 4

Frequency Response Curve

#### Page 5

Dimensions

#### Page 6

**Packing** 



# **WST BUZZER**

**Acoustic Product Specification** 

**Product Number: WST-1212S** 



#### Release | Revision: B/2018

#### **CONTENTS**

This document contains the technical specifications for the electromagnetic buzzer.

#### Page 1

Specifications

Mechanical Characteristics

#### Page 2

**Environment Test** 

Reliability Test

#### Page 3

Recommended Temperature Profile

Inspection Fixture

#### Page 4

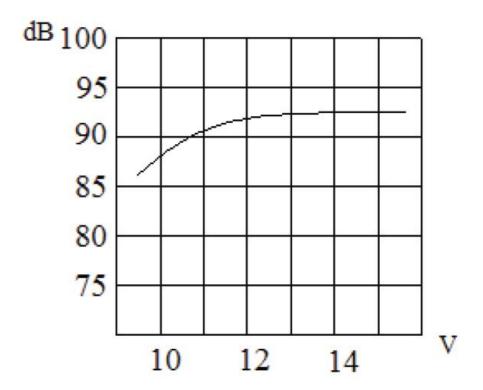
Frequency Response Curve

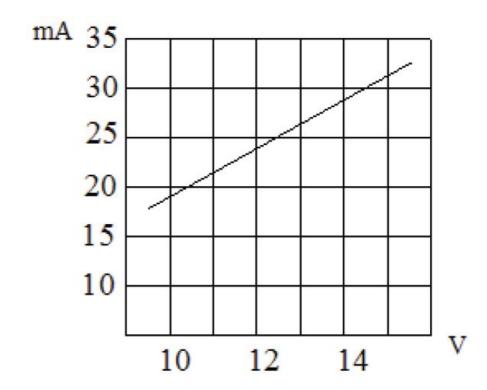
#### Page 5

Dimensions

#### Page 6

**Packing** 









# **WST BUZZER**

**Acoustic Product Specification** 

**Product Number: WST-1212S** 



## Release | Revision: B/2018

#### **CONTENTS**

This document contains the technical specifications for the electromagnetic buzzer.

#### Page 1

Specifications

Mechanical Characteristics

#### Page 2

**Environment Test** 

Reliability Test

#### Page 3

Recommended Temperature Profile

Inspection Fixture

#### Page 4

Frequency Response Curve

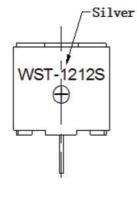
#### Page 5

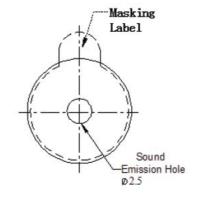
Dimensions

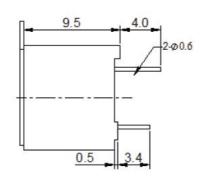
#### Page 6

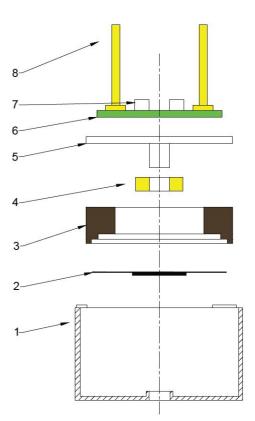
**Packing** 

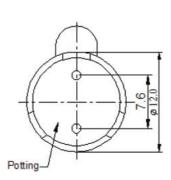
Tolerance: ±0.5 (unit: mm)











**PCB** Layout

No.	Part Name	Material	Quantity
1	Case	PPO	1
2	Diaphragm	Ferrum	1
3	Magnet Ring	Poly + Ferrite	1
4	Coil	Copper	1
5	Core	Ferrum	1
6	PCB	Epoxy Glass Fiber Cloth + Copper	1
7	Transistor	Epoxy + Copper	2
8	PIN	Copper	2



# soberton inc.

# **WST BUZZER**

**Acoustic Product Specification** 

**Product Number: WST-1212S** 



## Release | Revision: B/2018

#### **CONTENTS**

This document contains the technical specifications for the electromagnetic buzzer.

#### Page 1

Specifications

Mechanical Characteristics

#### Page 2

**Environment Test** 

Reliability Test

#### Page 3

Recommended Temperature Profile

Inspection Fixture

#### Page 4

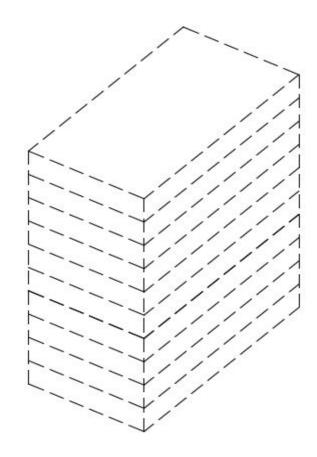
Frequency Response Curve

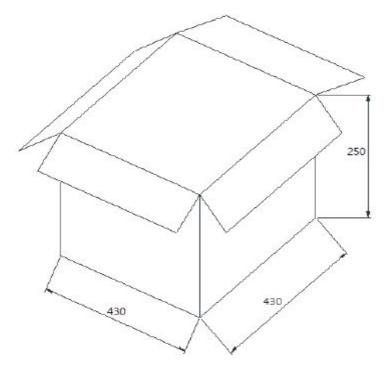
#### Page 5

Dimensions

#### Page 6

Packing





Packing Box	LxWxH (mm)	Pieces
Tray	190x190x25	100
Inner Carton	210x210x220	1,000
Outer Carton	430x430x250	4,000