

NPC-410 Series

Medium Pressure Sensors



Applications

- Industrial Automation
- Air flow Monitors
- Process Control
- Medical Equipment
- Underground Cable Leak Detection

Features

- Solid state reliability
- Accuracy: ±0.1%
- PCB-mountable package
- Dual In-line Package (DIP)
- Individual device traceability

Description

The NPC-410 Series of solid-state pressure sensors is designed to provide a cost-effective solution for applications that require long-term stability and high volume. Packaged in a dual inline configuration, the NPC-410 Series is intended for printed circuit board mounting. Optional pressure port and lead configurations give superior flexibility in low profile applications where pressure connection orientation is critical.

The NPC-410 Series is based on NovaSensor's advanced SenStable® piezoresistive sensing technology. The latest techniques in silicon micromachining have been used to ion implant piezoresistive strain gages into a Wheatstone bridge configuration, which is integrally formed on a micromachined diaphragm.

Constant current or constant voltage can be used for sensor excitation. Offset and sensitivity temperature compensation and calibration can be achieved by adding external resistors. Additionally, the NPC-410 series is available in pressure ranges from 0 psi to 5 psi (0 bar to 0.34 bar) through 0 psi to 100 psi (0 bar to 7 bar). Please contact the NovaSensor for other pressure ranges.

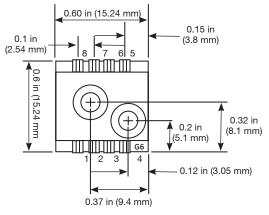


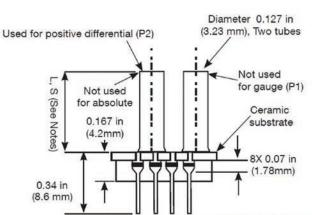
NPC-410 Specifications

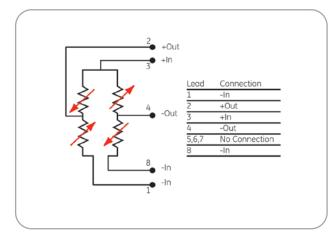
Pressure Ranges

- Gauge and Differential: 5, 15, 30, 50 and 100 psi (0.34, 1, 2, 3.4 and 7 bar)
- Absolute: 15, 30, 50 and 100 psi (1.03, 2.06, 6.89 bar)

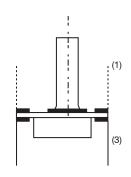
Parameter	Value	Units	Notes
Environmental			
Temperature Range Operating ⁽⁹⁾ Storage	–40 to 257	°F	(-40°C to 125°C)
	–67°F to 302	°F	(-55°C to 150°C)
Mechanical			
Weight	0.005	lb	(2.5 g)
Media Compatibility			
Positive differential and gauge ports Absolute and negative differential ports	Compatible with exposed materials Dry gases only		6







NPC-410 Series schematic diagram



NPC-410 Series package diagram

- 1. Tube length: L = 0.490, S=0.325, N = No tube.
- 2. Lead pins can be either be in the same or the opposite direction of the pressure tube. Option (1) has the leads in the "Up" position, the same direction as the tube. Option (3) has the leads in the "Down" position, the opposite direction of the tube.

8X 0.02 in (0.51 mm)

3. Gauge and differential pressure devices are tested by applying pressure to the positive differential port (P2) and venting to atmosphere the reference port (P1). Absolute pressure devices use only P1 to apply vacuum or pressure.

NPC-410 Specifications

Parameter	Units	Minimum	Туре	Maximum	Notes
Performance Parameters(1)					
Full Scale Output (FSO)	mV	105	125	155	
Zero Pressure Output	mV	-50	0	50	2
Linearity	%FSO	_	_	0.1	3, 7
Pressure Hysteresis	%FSO	_	_	0.1	
Input and Output Impedance	Ω	2500	4000	6000	
Thermal Accuracy-Span	%FSO	_	1.5	_	2,4
Thermal Accuracy-Zero	%FSO	_	0.5	_	2,4
Coefficient-Resistance Temperature	%/°C	_	0.3	_	4
Thermal Hysteresis-Zero	%FSO	_	0.1	_	4
Pressure Overload	Rated	_	_	3X	5, 8

Ambient temperature = 77°F (25°C), unless otherwise noted Supply current = 1.5 mA. Gauge and differential pressure devices are tested by applying pressure to the positive differential port (P2) and venting to atmosphere the reference port (P1).

- 3. Best fit straight line.
- 4. Temperature range 32°F to 140°F (0°C to 60°C), reference to 77°F (25°C).
- 5. 3X or 200 psi (13.78 bar) maximum, whichever is less.
- 6. Exposed materials are pyrex, ceramic, silicon, epoxy, RTV and stainless steel.
- 7. 5 psi (0.34 bar) specifications: Linearity: 0.25 ±%FSO.
- Port 1 is limited to 60 PSIG for differential and absolute pressure sensors. Contact factory for 50 PSIA/D and 100 PSIA/D units.

Ordering Information

The code number to be ordered may be specified as follows:

NPC-410 Code **Pressure Ranges** 005 5 psi (34.5 kPa) 015 15 psi (100 kPa) 030 30 psi (200 kPa) 050 50 psi (345 kPa) 100 100 psi (700 kPa) Code **Type** Α Absolute G Gauge D Differential Code **Lead Configuration** Up Down Code **Tube Options** Long S Short None * NPC-410 Typical model number

External resistors can be added to reduce temperature errors and calibrate the offset and FSO.

^{*} Order NPC-410-XXXG-XN in place of NPC-410-XXXD-XN

Warranty

Amphenol Advanced Sensors warrants its products against defects in material and workmanship for 12 months from the date of shipment. Products not subjected to misuse will be repaired or replaced. Amphenol Advanced Sensors reserves the right to make changes without further notice to any products herein. NovaSensor makes no warranty, representation or guarantee regarding the suitability of its products for any particular application, nor does Amphenol Advanced Sensors assume any liability arising out of the application or use of any product or circuit and specifically disclaims and all liability without limitation consequential or incidental damages. The foregoing warranties are exclusive and in lieu of all other warranties, whether written, oral, implied or statutory. No implied statutory warranty of merchantability or fitness for particular purpose shall apply.

