

Switch Mode Power Supplies Single Output AC/DC Power Supply with PFC

AWSP150-24

Description:

The AWSP150-24 is a single output power supply. This power supply is designed for a wide variety applications where high reliability is desired, including applications for the industrial and telecommunications markets. Excellent performance specifications are provided, together with compliance to European EMC (EN55022, Class B and EN61000-3-2), and Low Voltage directive.

Specifications (@25C)

Input Characteristics:

Input Voltage: Input Frequency Range: Max Input Current: Max Inrush Current: Power Factor: Leakage Current: 88-264Vac 47-63Hz 2.7A @ Vin (rated) 20A@110Vac, 40A@220Vac at cold start >0.92 <3.5mA/240Vac

134kHz (PWM) / 67kHz (PFC)

199x98x42

I/P-

2 years

61000-4-11

EN61000-4-2 (15kV/8kV)

EN61000-4-5 (1kV/2kV) UL 60950 (UL File No: E204980)

EN61000-4-3 (3Vm¹)

EN61000-4-4 (2kV)

560g net, 610g gross

Natural Convection

24V/dc

6.3A

150W

+10%

Output Characteristics:

Output Voltage: Output Current: Output Power: Adjustable Output Range: Ripple & Noise: Load Regulation: Line Regulation: Efficiency: Temperature Drift: Start-up Time: Hold-up Time: Rise-up Time: Over Current Protection: Over Voltage Protection:

240mV ±0.5% ±0.5% 83% <0.03%/°C (10-50°C) 300ms max @ 230VAc 20ms min, 100% Load@230Vac 600ms max, 100% Load@230Vac At 105%<Load<150% At 125%<Load<150% At 125%<Load<145%@I/P:115/230VAC. Reset by recycle AC ON/OFF

General Specifications:

Switching Frequency: Dimension (LxWxH): Weight: Cooling: Isolation Resistance: Dielectric Strength: Warranty:

Environmental Specifications: Operating Temperature:

Operating Humidity:

Storage Humidity:

Vibration:

Storage Temperature:

-10° to 60°C 20 to 90% RH, non-condensing -25 to 75°C 10 to 95% RH, non-condensing 10-55Hz, 2G 1min/cycle, period of 60min, each X, Y & Z axis

& Radiated); IEC-61000-4-2, 61000-4-4, 61000-4-5,

Conforms to EN55022, VCCI, CISPR22 Class B (Conducted

-O/P, I/P-FG, O/P-FG: 500VDC/100Mohms

I/P—O/P: 4.3KVdc; I/P—FG: 2.5KVac; O/P—FG: 0.5KVac

EMC & Safety Specifications:

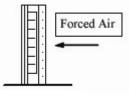
EMC Emissions:

ESD Susceptibility: Radiated Susceptibility: Fast Burst: Surge: Safety Approval:



Web: www.TriadMagnetics.com Phone 951-277-0757 Fax 951-277-2757

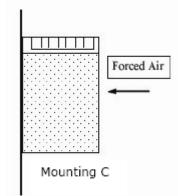
460 Harley Knox Blvd. Perris, California 92571



Mounting A

			j	ļ		[ł	F	0	r	c	0	4	A	vi	ir	
	•	•		·		•		•		•		•	•		•		•
	Г	T	l		Г		Г		T			Г	T			Ľ	
-																	

Mounting B

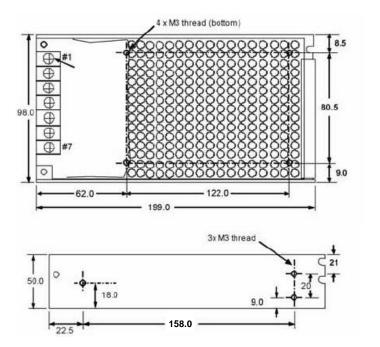


Publish Date: September 21, 2021



Switch Mode Power Supplies Single Output AC/DC Power Supply with PFC

Outline Dimensions (mm):

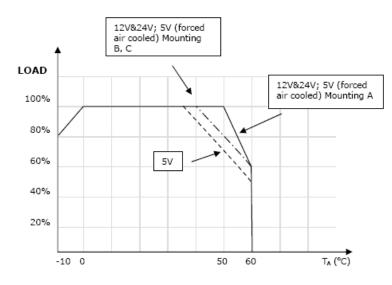


TERMINAL SCREW ASSIGNMENT

1,2 : AC INPUT # 3 : FG # 4,5 : DC OUTPUT -V # 6,7 : DC OUTPUT +V

Unit : mm Tolerance : +/-1.0mm

Derating Curve:



Connector Types:

Input: Screw Terminals Output: Screw Terminals

RoHS Compliance: As of manufacturing date February 2016, all standard products meet the requirements of 2015/863/EU, known as the RoHS 3 initiative.

* Upon printing, this document is considered "uncontrolled". Please contact Triad Magnetics' website for the most current version.

Web: www.TriadMagnetics.com		
Phone 951-277-0757	460 Harley Knox Blvd.	Publish Date: September 21, 2021
Fax 951-277-2757	Perris, California 92571	Fublish Date. September 21, 2021