

### SMS1105UWDN

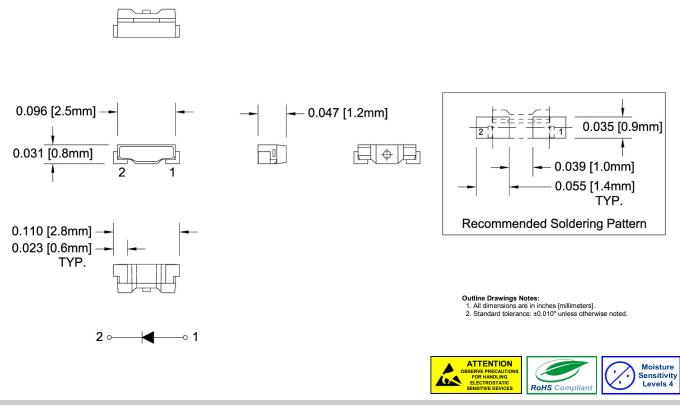
- Industry Standard Footprint
- Side Viewing, Low Profile Package
- High Luminous Intensity
- Wide Viewing Angle
- High Power Efficiency



Bivar SMS1105 LED is offered in a side viewing PLCC2 package exhibiting high luminous intensity and wide viewing angles. The miniature package is ideal for small scale applications such as displays, general indication, and backlighting. Low power consumption and excellent long life reliability are suitable for battery powered equipment where minimal maintenance is required. Wide variety of color and intensity combinations are available to meet any illumination needs. Bivar SMS1105 LED is packaged in standard tape and reels for pick and place assemblies.

Part Number	Material	Emitted Color	Lumen Typ. mcd	Lens Color	Viewing Angle
SMS1105UWDN	InGaN	Neutral White	1500	Diffused	120°

### **Outline Dimensions**



Bivar reserves the right to make changes at any time without notice

Bivar, Inc. — 4 Thomas, Irvine, California 92618, U.S.A. Phone: (949) 951-8808 Fax: (949) 951-3974 E-mail: bivar@bivar.com Web: www.bivar.com



### Absolute Maximum Ratings

### $T_A = 25^{\circ}C$ unless otherwise noted

Power Dissipation	100 mW
Continuous Forward Current	30 mA
Peak Forward Current <sup>1</sup>	100 mA
Electrostatic Discharge Classification (HBM)	2000 V
Reverse Voltage	5 V
Derating Linear From 25°C	0.4 mA/°C
Operating Temperature Range	-30 ~ +85°C
Storage Temperature Range	-40 ~ +90°C
Soldering Temperature	260°C

Notes: 1. 10% Duty Cycle, Pulse Width  $\leq$  0.1 msec.

2. Solder time less than 5 seconds at temperature extreme.

### **Electrical Characteristics**

 $T_A = 25^{\circ}C \& I_F = 20 \text{ mA}$  unless otherwise noted

Emitting Color	Forward Voltage (V) <sup>1</sup>		Recommend Forward Current (mA)	Reverse Current (µA) V <sub>R</sub> =5V	Chromaticity Coordinates (XY) <sup>2</sup>	Lumi Intensity	-	Viewing Angle 2 ⊖ ½ (deg)	
	MIN	ТҮР	MAX	TYP	МАХ	ТҮР	MIN	MAX	ТҮР
Neutral White	2.8	3.2	3.5	20	10	X=0.35 , Y=0.35	1200	1800	120

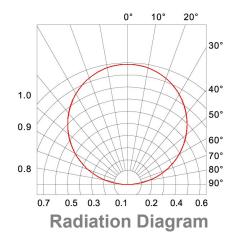
Notes: 1. Tolerance of Forward Voltage : ±0.05V.

2. Tolerance of Chromaticity Coordinates : ±0.02.

3. Tolerance of Luminous Intensity : ±15%.

#### **Directivity Radiation**

 $T_A = 25^{\circ}C$  unless otherwise noted





Typical Electrical / Optical Characteristics Curves

 $T_A = 25^{\circ}C$  unless otherwise noted

Relative Spectrum Emission  $I_{rel} = f(I)$ ,  $T_A = 25^{\circ}C$ ,  $I_F = 20$  mA V(I) = Standard eye response curve

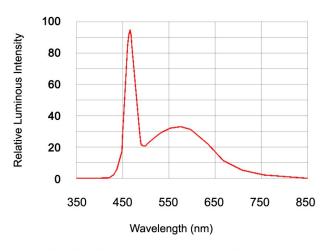
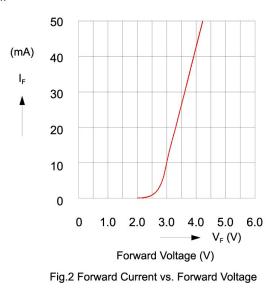
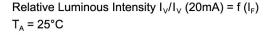


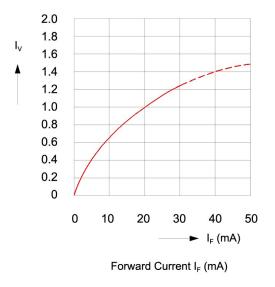
Fig.1 Relative Luminous Intensity vs. Wavelength

Forward Current  $I_F = f (V_F)$  $T_A = 25^{\circ}C$ 

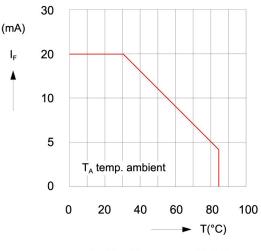


Ambient Temperature vs. Allowable Forward Current







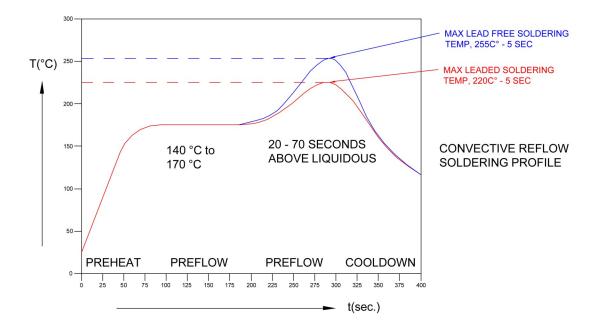


Ambient Temperature T<sub>A</sub> (°C)

Fig.4 Forward Current vs. Ambient Temperature

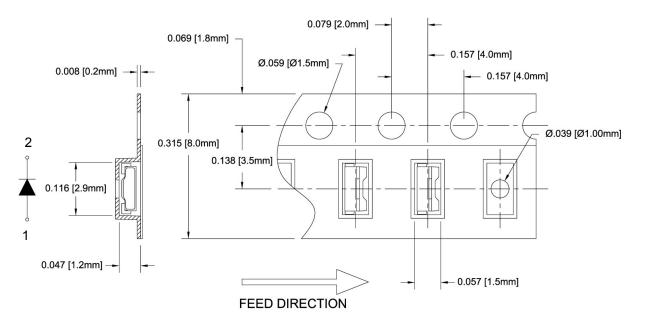


#### **Recommended Soldering Conditions**

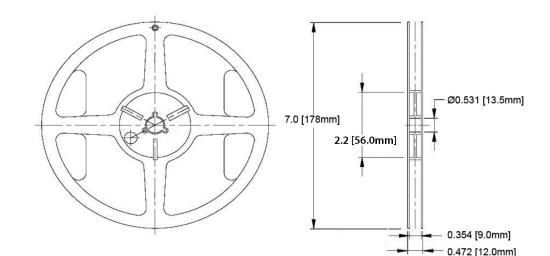


#### **Tape and Reel Dimensions**

Note: 3000 pcs/Reel







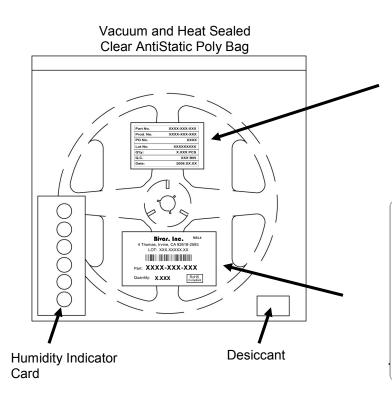
Outline Drawings Notes:

All dimensions are in inches [millimeters].
Standard tolerance unless otherwise noted: X.XXX ± 0.010"

X.X ± 0.1"

### Packaging and Labeling Plan

### Note: 1 Reel / Bag



Part No.	XXXX-XXX-XXX
Prod. No.	XXXX-XXX-XXX
PO No.	XXXX
Lot No.	XXXXXXXXX
Q'ty:	X.XXX PCS
Q.C.	XXX BIN
Date:	2008.XX.XX

Internal Quality Control Label

Bivar, Inc.	MSL4					
4 Thomas, Irvine, CA 92618-2593						
LOT: XXX.XXXXX.XX	K					
Part: XXXX-XXX-XXX						
Quantity: XXXX	RoHS Compliant					

#### **Bivar Standard Packaging Label**