Precision Current Resistor / DC Current Shunts







*Available without Baseplate

- **Base Mounted Shunt***
- **Current Rating 5 to 1200 Amps**
- 50mV, 100mV, or Custom Output
- Standard Tolerance ±0.25%
- **Manganin Resistive Element**
- **Common Applications:** Solar Generators, Wind Power, Heavy Industry, Electroplating, Battery Chargers, Mining

SPECIFICATIONS							
Туре	Rated Current (A)	Operating Current (A)	Resistance (m Ω) 50mV Output	Resistance (m Ω) 100mV Output	Drawing		
RSA-5	5	3.33	10.00	20.00			
RSA-10	10	6.67	5.00	10.00			
RSA-15	15	10	3.333	6.667			
RSA-20	20	13.3	2.500	5.000			
RSA-30	30	20	1.667	3.333			
RSA-50	50	33.3	1.000	2.000	RSA		
RSA-75	75	50	0.667	1.333			
RSA-80	80	53.3	0.625	1.250			
RSA-85	85	56.7	0.588	1.176			
RSA-100	100	66.7	0.500	1.000			
RSA-150	150	100	0.3333	0.6667			
RSB-170	170	113	0.2941	0.5882			
RSB-200	200	133	0.2500	0.5000			
RSB-250	250	166	0.2000	0.4000			
RSB-300	300	200	0.1667	0.3333	RSB		
RSB-400	400	267	0.1250	0.2500	Kod		
RSB-450	450	300	0.1111	0.2222			
RSB-500	500	333	0.1000	0.2000			
RSB-600	600	400	0.0833	0.1667			
RSC-800	800	533	0.0625	0.1250			
RSC-1000	1000	666	0.0500	0.1000	RSC		
RSC-1200	1200	800	0.0417	0.0833			

Riedon Inc.

300 Cypress Avenue

Alhambra CA 91801

(626) 284-9901

(626) 284-1704 Revised: 202005_007

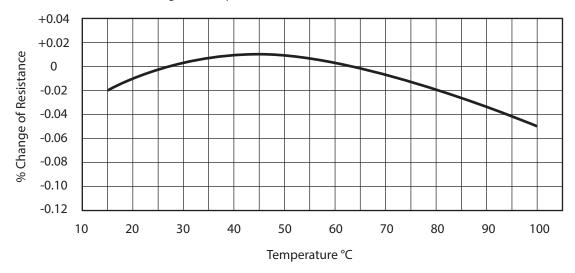
www.riedon.com

Precision Current Resistor / DC Current Shunts



SPECIFICATIONS				
Rated Output	50mV, 100mV, Custom			
Voltage Tolerance	±0.25% Standard ±0.1% Available (Contact Factory)			
Operating Temp.	-40°C to +60°C			
Storage Temp.	-55°C to 80°C			
Dielectric Strength	750VDC (Terminal Block to Base)			
Materials	Resistance Element: Manganin Terminal Block: Brass Hardware: Brass			
Military Spec	Built to A-A-55524, Commercial Version of MIL-S-61B Calibrated on Certified N.I.S.T Equipment			

Manganin Temperature Coefficient of Resistance ±15 PPM/C



Ordering Information

Part Description: Part Type - Rated Current - Voltage Output (mV) - NB (no baseplate option)

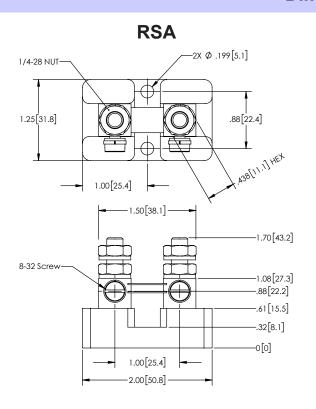
Example: RSA-100-50 or RSA-100-50-NB without baseplate

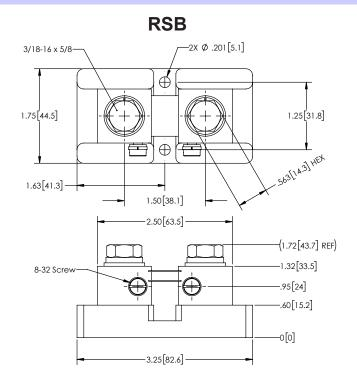
Riedon Inc.

Precision Current Resistor/ DC Current Shunts

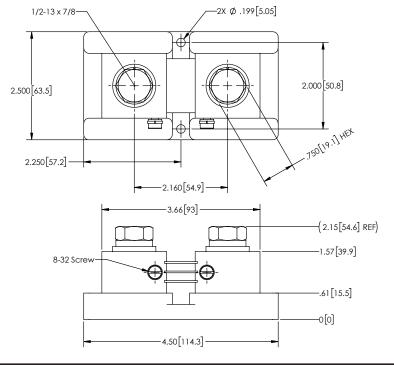


Dimensions





RSC



TYPE	Fastener Torque	Weight	
RSA	3-3.33 ft-lbs (4.1-4.5 Nm)	0.1 Kg	
RSB	14-15 ft-lbs (19-20 Nm)	0.3 Kg	
RSC	32-35 ft-lbs (35-48 Nm)	0.9 Kg	
8-32 Output	14-15 in-lbs (1.6-1.7 Nm)		

Precision Current Resistor / DC Current Shunts



TECHNICAL NOTES

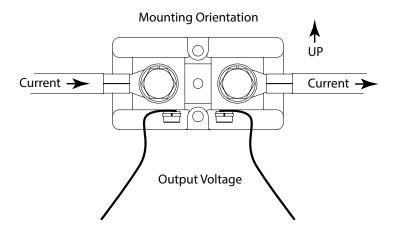
Mounting: Shunts should be mounted with manganin resistive blades in a vertical position in order to promote the free convectional flow of air. If vertical mounting is not practical, forced air cooling or adding heat sinks to the blocks can reduce the operating temperature. The manganin blades must never exceed +145°C, otherwise permanent resistance change may occur.

When current of 100A or greater is passing through the shunt, the major portion of heat generated is dissipated by conduction through the shunt terminal blocks into the connecting buss bar or cable. Therefore it is necessary to insure that good contact is made between the shunt terminal blocks and the conductor terminals and that the conductors have adequate cross section to keep the temperature of the shunt from exceeding 145°C (125°C recommended).

If the shunt is mounted in an enclosure, care must be taken to ensure adequate cooling. If the power density is greater than 1/4 watt per square inch of the enclosure surface for all enclosed devices, additional cooling must be supplied in the form of air vents or fans.

Shunts also must be installed in a way that protects them from thermal expansion forces produced from buss bar or short-circuit forces. Flexible wiring may be required in high pulse current, high vibration, or high temperature applications.

Where possible, all shunts should be mounted on the ground side of the circuit. For circuits above 750VDC, RS shunts **must** be mounted on the ground side due to the dielectric strength of the shunt base.



Operating Current Derating: For continuous operation, it is recommended that shunts are not run at more than two thirds (2/3) the rated current under normal conditions per IEEE standards for DC instrument shunts. At ambient temperatures above 40°C, the current must be further derated to prevent damage.

Pulse Operation: Shunts that do not need continuous operation and are only exposed to intermittent pulses can be operated at levels above their rated current for short periods of times. Pulses are limited to the maximum temperature of the blades not exceeding 145°C (125°C recommended). Many variables such as ambient temperature, cross section of the current carrying conductors, and pulse duration make calculating exact values difficult. Shunt size will need to be validated by customer for pulse current and duty cycle on a case by case basis.