
# POWER HEADERS, STACKERS & SOCKETS

(5.08 mm) .200" PITCH • HPM, HPW, HPF SERIES



## HPM, HPW **Board Mates:**

## **HPF Board Mates:**

HPM, HPW

## **SPECIFICATIONS**

Insulator Material:

HPW/HPM = Glass Filled Polyester (Through-hole), Natural Liquid Crystal Polymer (Surface Mount) HPF = Black LCP
Terminal Material

(HPM/HPW):

Copper Alloy
Contact Material (HPF):

Plating: Sn over 50 µ" (1.27 µm) Ni Operating Temp Range: -55 °C to +105 °C Voltage Rating: HPM/HPF = 850 VAC/1200

Insertion Depth (HPF): (3.68 mm) .145" to (8.26 mm) .325" (.368" (9.35 mm) plus board thickness minimum for

Wiping Distance (HPF): (0.38 mm) .015"

## **HPM** NO. OF PINS High Temp 01 thru 20 High Power **H**eader



Specifiy LEAD

**STYLE** 

from

chart

below

**PLATING OPTION** 

-Т

= Matte Tin

## **TAIL OPTION**

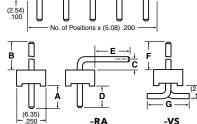
**OPTION** 

Leave blank for Through-hole

-RA = Right-angle (-02 & -04 lead style only)

-VS = Surface Mount (2 pins/row minimum) (-01 & -02 lead style only)

-P Pick & Place Pad (3 Pos. min.) (-VS only) (Not Available with -05 lead style)



-RA

LEAD STYLE	A	В	С	D	E	F	G
-01	(4.57) .180	(11.94) .470	_	-	_	(10.72) .422	(8.64) .340
-02	(4.57) .180	(13.21) .520	(2.54) .100	(4.57) .180	(8.08) .318	(12.24) .482	(8.38) .330
-04	(4.09) .161	(21.06) .829	(4.95) .195	(3.96) .156	(13.82) .544	-	-
-05	(4.57) .180	(3.81) .150	_	_	_	_	_



High

Temp High

**HPF** 



02 thru 20



-VS



-T

= Matte Tin





-"XXX"

= Stacker

Height (in inches)

(0.13 mm) .005"

increments



(in inches)

**OTHER OPTIONS** 

Leave blank for -"XXX" = Post Height

Through-hole -VS

= Surface Mount (2 pins/row minimum)

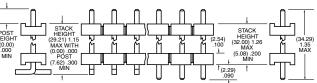
> = Pick & Place Pad (3 Pos. min.) (6.98 mm) .275" min. post height (-VS'only)

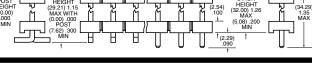
## **PROCESSING**

**Lead-Free Solderable:** HPW-VS, HPM-VS, HPF = Yes HPM -TH, HPM -RA & HPW -TH = No, Lead Wave only **SMT Lead Coplanarity:** 

HPM = (0.20 mm).008" max (02-15)\* HPM = (0.25 mm) .010" max (16-20)\* HPW = (0.20 mm) .008" max\* HPF = (0.15 mm) .006" max (02-10)\*

(0.20 mm) .008" max (11-20)\* \*(.004" stencil solution may be available; contact IPG@samtec.com)







**PLATING OPTION** 



## OTHER OPTIONS

02 thru 20

NO. OF PINS

-01 = Through-hole -02

= Surface Mount

**LEAD STYLE** 

= Matte Tin

Locking Clip (Manual placement required) (-02 lead style only)

-K = (6.50 mm) .256" DIA Polyimide film Pick

& Place Pad

-TR Tape & Reel Packaging (14 positions max.) (Style -02 only)

**-FR** = Full Reel Tape & Reel (must order max. quantity per reel; contact Samtec for quantity breaks) (14 positions max.) (Style -02 only)

Some lengths, styles and options are non-standard, non-returnable.

