







Power Rating: up to 250W

Peight: 9.1mm to 10.4mm Max

**Prootprint:** 29.5mm x 26.7mm Max

@ Frequency Range: 200kHz to 700kHz

**Isolation (Primary to Secondary):** 1750VDC

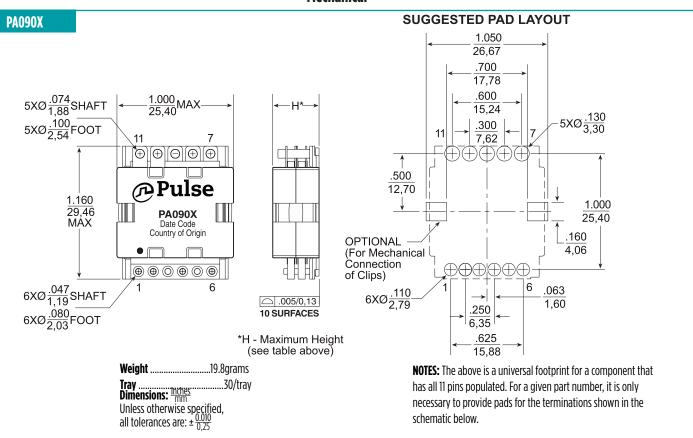
Electrical Specifications @ 25°C – Operating Temperature –40°C to +125°C										
Part	Turns Ratio			Primary <sup>1</sup>	Leakage <sup>2</sup>	<b>DCR</b> (mΩ MAX)				Maximum
Number	Primary A	Secondary	Schematic	<b>Inductance</b> (μΗ MIN)	<b>Inductance</b> (μΗ ΜΑΧ)	Primary A	Primary B	Primary Aux.	Secondary	<b>Height</b> (mm)
Double Interle	ave Designs (Higher I	Efficiency, Lower	DCR and Lower Lo	eakage)						
PA0901NL	4T & 4T		A1	216	0.3	13	13	-	4.5	
PA0903NL	5T & 5T (w/5T aux)			340	0.3	15	15	235		10.2
PA0905NL	6T & 6T (w/2T aux)	4T (1T:1T:1T:1T)		480	0.3	21	21	78		
PA0907NL	7T & 7T (w/3T aux)	(11.11.11.11)		660	0.3	50	50	100		
PA0909NL	8T & 8T			860	0.3	60	60	-		
PA0908NL	4T & 4T	1T & 1T	A2	216	0.3	13	13	-	0.56 & 0.56	10.2
PA0910NL	5T & 5T (w/5T aux)			340	0.3	15	15	235		
PA0912NL	6T & 6T (w/2T aux)			480	0.3	21	21	78		
PA0914NL	7T & 7T (w/3T aux)			660	0.3	50	50	100		
Single Interlea	ve Designs (Lower Co	st)								
PA0930NL	4T	4T	B1	54	0.3	13	-	-		
PA0931NL	5T (w/5T aux)	(1T:1T:1T:1T)		85	0.3	15	-	470		
PA0934NL	4T		B2	54	0.3	13	-	-	40 & 40	9.1
PA0935NL	5T (w/5T aux)			85	0.3	15	-	470		
PA0936NL	6T (w/2T aux)	7T & 7T		120	0.3	21	-	156		
PA0937NL	7T (w/3T aux)			165	0.3	50	-	200		
PA0947NL	8T			215	0.3	60	-	-		
PA0943NL	5T (w/5T aux)	2T & 1T	B3	85	0.3	15	-	470	1.8 & 0.6	9.1

#### Notes:

- Inductance is measured, where applicable, with both primary windings connected in series (2 to 5, with 3 and 4 shorted).
- Leakage inductance is measured with both primary windings connected in series (where applicable) with all other windings shorted.



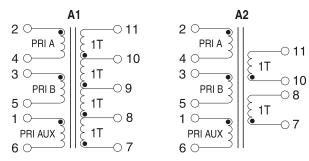
## **Mechanical**



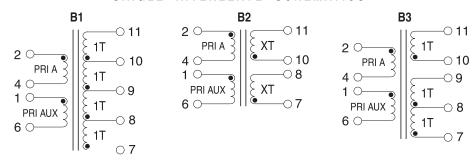
## **Schematics**

### PA090X

### - DOUBLE INTERLEAVE SCHEMATICS -



### - SINGLE INTERLEAVE SCHEMATICS -





## PA09XX Transformer Winding Configuration Matrix

The following is a matrix of the winding configurations that are possible with the Pulse PA09XX Planar Transformer Platform. The package is typically capable of handling between 150-250W of power depending on the application, ambient conditions and

available cooling. Once a configuration is selected, the formulae and charts can be used to determine the approximate power dissipation and temperature rise of the component in a given application.

	High Efficiency Double Interleaved Designs												
				SECONDARY WINDINGS									
				Single Winding			Dual Winding						
Turns		11	2T	4T	1:1	1:3	2:2	1T & 1T					
			DCR (m $\Omega$ )	0.28	1.12	4.5	1.12	4.5	4.5	1.12			
		<b>4</b> T	5	PA0908	PA0908	PA0901	PA0908	PA0901	PA0901	PA0908			
		<b>5</b> T	7.5	PA0910	PA0910	PA0903	PA0910	PA0903	PA0903	PA0910			
	Single Winding	6T	12	PA0912	PA0912	PA0905	PA0912	PA0905	PA0905	PA0912			
		71	30	PA0914	PA0914	PA0907	PA0914	PA0907	PA0907	PA0914			
<u>د</u>		8T	20	PA0908	PA0908	PA0901	PA0908	PA0901	PA0901	PA0908			
SI		10T	30	PA0910	PA0910	PA0903	PA0910	PA0903	PA0903	PA0910			
	<b>O</b> 1	12T	48	PA0912	PA0912	PA0905	PA0912	PA0905	PA0905	PA0912			
ARY		14T	120	PA0914	PA0914	PA0907	PA0914	PA0907	PA0907	PA0914			
PRIMARY WINDINGS		16T	140	PA0916	PA0916	PA0909	PA0916	PA0909	PA0909	PA0916			
	Dual Winding	4T/4T	20	PA0908	PA0908	PA0901	PA0908	PA0901	PA0901	PA0908			
		4T/5T	30	PA0910	PA0910	PA0903	PA0910	PA0903	PA0903	PA0910			
		5T/5T	48	PA0912	PA0912	PA0905	PA0912	PA0905	PA0905	PA0912			
		5T/6T	120	PA0914	PA0914	PA0907	PA0914	PA0907	PA0907	PA0914			
		6T/6T	140	-	-	PA0909	-	PA0909	PA0909	-			

Lower Cost Single Interleaved Designs													
							SECONDARY WINDINGS						
				Single Winding			Tapped	Winding		Dual W	/inding		
		Turns		<b>3</b> T	4T	7T	1:2	1:3	2:2	7:7	1T & 2T	7T & 7T	
			DCR (mΩ)	3.4	4.5	20	3.4	4.5	4.5	80	4.5	80	
<u>S</u>	e Winding	4T	10	-	PA0930	PA0934	-	PA0930	PA0930	PA0934	-	PA0934	
		5T	15	PA0943	PA0931	PA0935	PA0943	PA0931	PA0931	PA0935	PA0943	PA0935	
.×		6T	24	-	-	PA0936	-	-	-	PA0936	-	PA0936	
PRIMARY WINDINGS	Single	<b>7</b> T	60	-	-	PA0937	-	-	-	PA0937	-	PA0937	
<b>M</b>	S	8T	70	-	-	PA0947	-	-	-	PA0947	PA0947	PA0947	

#### Notes:

- The primary inductance for any configuration can be calculated as: Primary Inductance (µH MIN) = 3.4 \* (Primary\_Turns)2
- 2. The above base part numbers (**PAO9XXNL**) are available from stock.
- It is possible to add a small gap to the transformer. Gapped transformers are nonstandard and can be made available upon request, but are not typically available

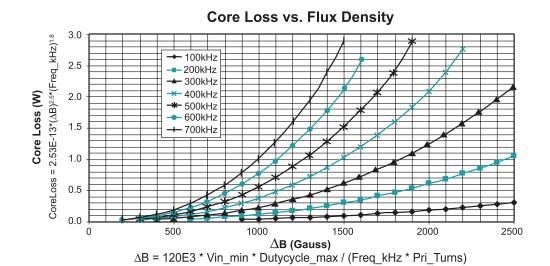
from stock. To request a gapped version of the transformer, add a suffix "G" to the base number (i.e. PA0901GNL). The nominal inductance with the a gap can be calculated as:

Primary Inductance ( $\mu$ H nominal) = 2.2 \* (Primary Turns)



#### **Notes from Tables:**

- The above transformers have been tested and approved by Pulse's IC partners and are cited in the appropriate datasheet or evaluation board documentation at these companies. To determine which IC and IC companies are matched with the above transformers, please refer To the IC cross reference on the Pulse web page.
- To determine if the transformer is suitable for your application, it is necessary to ensure that the temperature rise of the component (ambient plus temperature rise) does not exceed its operating temperature. To determine the approximate temperature rise of the transformer, refer to the graphs below.



### Temperature Rise vs. Power (W) Dissipation



Total Power Dissipation (W) = .001 \* (DCRprimary \* IRMs\_primary² + DCRsecondary \* IRMs\_secondary²) + Core Loss (W)

Pulse Worldwide Headquarters 15255 Innovation Drive Ste 100 San Diego, CA 92128 U.S.A.	Pulse Europe Pulse Electronics GmbH Am Rottland 12 58540 Meinerzhagen Germany	Pulse China Headquarters Pulse Electronics (ShenZhen) CO., LTD D708, Shenzhen Academy of Aerospace Technology, The 10th Keji South Road, Nanshan District, Shenzhen, P.R. China 518057	Pulse North China Room 2704/2705 Super Ocean Finance Ctr. 2067 Yan An Road West Shanghai 200336 China	Pulse South Asia 3 Fraser Street 0428 DUO Tower Singapore 189352	Pulse North Asia 1F., No.111 Xiyuan Road Zhongli District Taoyuan City 32057 Taiwan (R.O.C)
Tel: 858 674 8100	Tel: 49 2354 777 100	Tel: 86 755 33966678	Tel: 86 21 62787060	Tel: 65 6287 8998	Tel: 886 3 4356768
Fax: 858 674 8262	Fax: 49 2354 777 168	Fax: 86 755 33966700	Fax: 86 2162786973	Fax: 65 6280 0080	Fax: 886 3 4356820

Performance warranty of products offered on this data sheet is limited to the parameters specified. Data is subject to change without notice. Other brand and product names mentioned herein may be trademarks or registered trademarks of their respective owners. © Copyright, 2019. Pulse Electronics, Inc. All rights reserved.