©2021, PUI Audio Inc.





Data Sheet

Insert PUI Audio Part Number

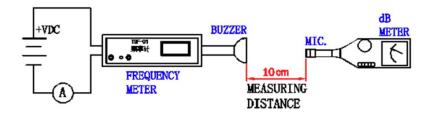
Features:

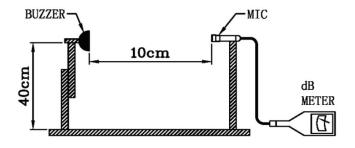
- Wide 6 to 16 VDC operating voltage range
- Includes removable wash tab
- Small 12mm diameter with high 85 dB @ 10cm output

Specifications

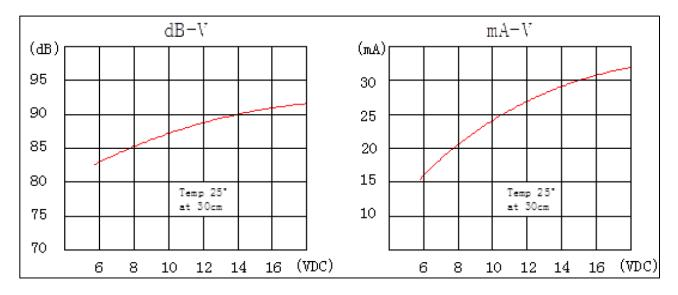
Parameters	Values	Units
Rated Voltage	12	VDC
Operating Voltage Range	6 ~ 16	VDC
Current Draw at Rated Voltage	30	mA
Minimum SPL @ 10cm	85	dBA
Resonant Frequency	2,300 ±300	Hz
Tone or Pulse Rate	Continuous Tone	-
Housing Material	PBT	-
Terminal Material	Gold-plated Brass	-
Weight	2	Grams
Acceptable Soldering Methods	Hand Solder, Wave Solder	See page 2 for soldering information
Environmental Compliances	RoHS/REACH	-
Storage Temperature	-30 ∼ +80	°C
Operating Temperature	-20 ∼ +70	°C

Measurement Method

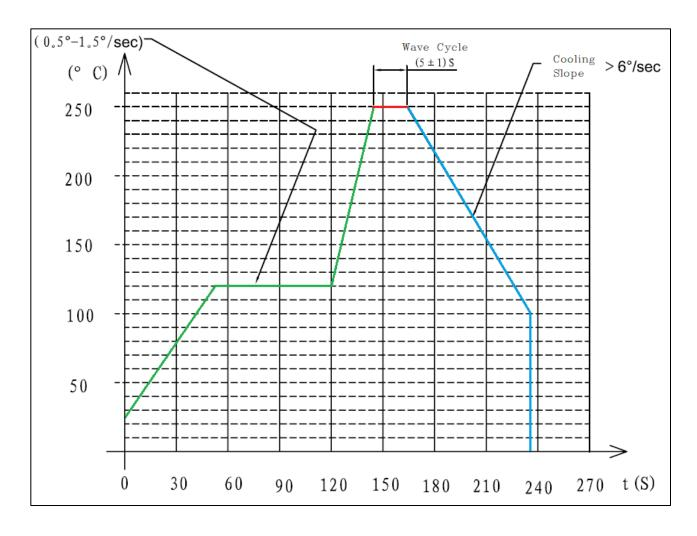




Typical SPL and Current Draw vs Input Voltage



Recommended Wave Soldering Procedure

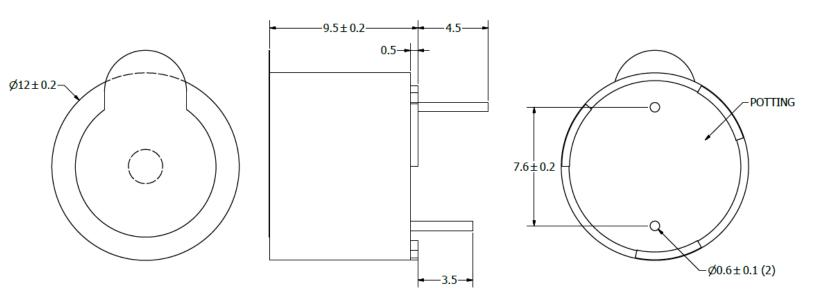


Reliability Testing

Type of Test	Test Specifications	
High Temperature Test	96 hours at 80°C	
Low Temperature Test	96 hours at -30°C	
Humidity Test	96 hours at 40°C with relative humidity at 98%	
Temperature Cycle Testing	The part is subjected to 10 cycles of the following test cycle: +70°C -30°C 30 min. 30 min. 60 min.	
Vibration Test	The part is subjected to a vibration amplitude of 1.5mm with 10 to 55 Hz vibration frequency to each of the 3 axes (X, Y, Z) for 2 hours each.	
Drop Test	The part is dropped from a height of 75 cm onto a 40mm thick wood board 3 times in each of the 3 axes (X, Y, Z) for a total of 9 drops.	

After each test, the part shall meet specifications without any damage to appearance or performance. SPL shall be ± 10 dB when compared to the initial measurement.

$\textbf{Dimensions} \; (4.5 \text{mm long pin is positive, polarity is also indicated on the wash tab)}$



This document contains data proprietary to PUI Audio Inc. Any use or reproduction, in any form, without prior written permission of PUI Audio Inc. is prohibited.

©2021, PUI Audio Inc.

Specifications Revisions

Revision	Description	Date
-	Released from Engineering	6/25/2014
A	Revised Operating Voltage Range	3/16/2021

Note:

- 1. Unless otherwise specified:
 - A. All dimensions are in millimeters.
 - B. Default tolerances are ± 0.5 mm and angles are $\pm 3^{\circ}$.
- 2. Specifications subject to change or withdrawal without notice.
- 3. This part is ROHS 2015/863/EU compliant. (Exemption 7c-1 for piezo type).