



Data Sheet

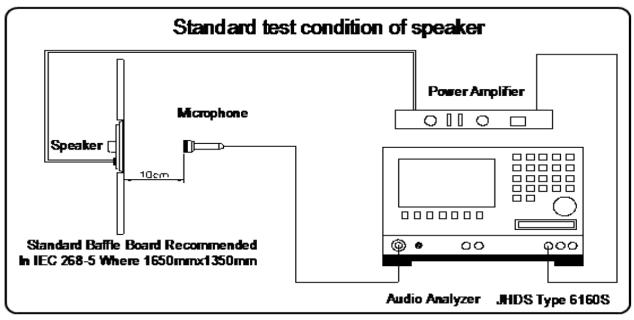
Features:

- Pick-and-place, reflow capable speaker with good output
- Great frequency response in a small package
- Grill is integrated into the housing for speaker protection

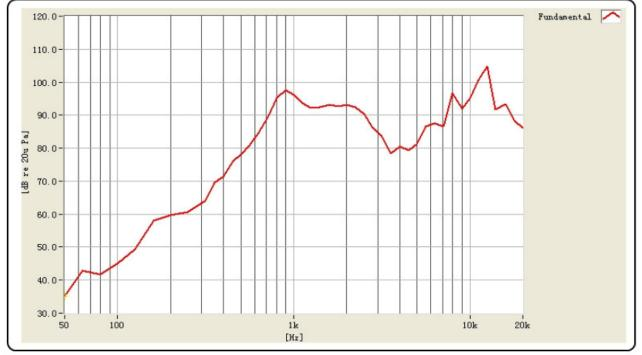
Speaker Specifications


Parameters	Values	Units
Rated Input Power	0.8	Watts
Max Input Power	1.0	Watts
Impedance	8±15%	Ohms
Sensitivity @ 0.1W/0.1M		
(Avg 1.0, 1.6, 2.0, 3.2 kHz)	90±3	dB
Resonant Frequency	850±20%	Hz
Frequency Range		
(based on -10 dB limits on		
frequency response graph)	550 ~ 20,000	Hz
Frame Material	LCP	-
Magnet Material	SmCo	-
Weight	1.5	Grams
Acceptable Soldering Methods	Hand Solder, Reflow Solder	See below for soldering information
Environmental Compliances	RoHS	-
Polarity	Diaphragm moves outward when positive voltage is applied to positive terminal	-
Storage Temperature	-40 ~ +105	°C
Operating Temperature	-40 ~ +105	°C

Measurement Method



Typical Frequency Response (0.89V signal applied)





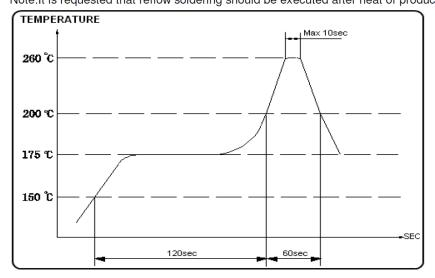
For best frequency response results, fill in these vent holes after reflow or hand soldering to prevent potential cancelation.

This document contains data proprietary to PUI Audio Inc. Any use or reproduction, in any form, without prior written permission of PUI Audio Inc. is prohibited.

©2019, PUI Audio Inc.

Recommended Soldering Procedure

 a) Recommendable reflow soldering condition is as follows (Reflow soldering is twice)
Note: It is requested that reflow soldering should be executed after heat of product goes down to normal.



Heat resistant line (Used when heat resistant reliability test is performed)

b) Manual soldering Manual soldering temperature 350° C within 5 sec.

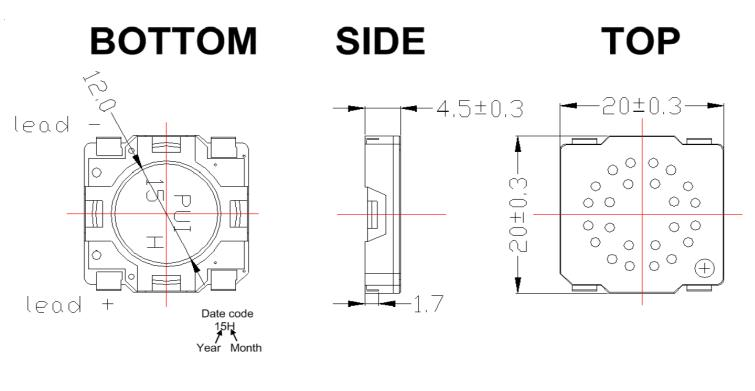
Reliability Testing

Type of Test	Test Specifications	
High Temperature Test	96 hours at +85°C allow speaker to rest at room temperature for 3 hours before testing	
Low Temperature Test	96 hours at -40°C allow speaker to rest at room temperature for 3 hours before testing	
	96 hours at +40°C with relative humidity at 92-95% allow speaker to rest at room temperature for 3 hours before testing	
Humidity Test		
Temperature Cycle Testing	The part shall be subjected 5 cycles. One cycle shall be 12 hours and consist of;	
Vibration Test	10~55~10 Hz sine-sweep 15 min. at 5G constant. X, Y, Z 6 directions, 1 time for a total of 6 cycles.	
Drop Test	Free drop from 100cm height onto concrete floor, X, Y, Z 6 directions, 1 time for a total of 6 cycles	
Load Test	Apply white noise at the rated power for 96 hours	

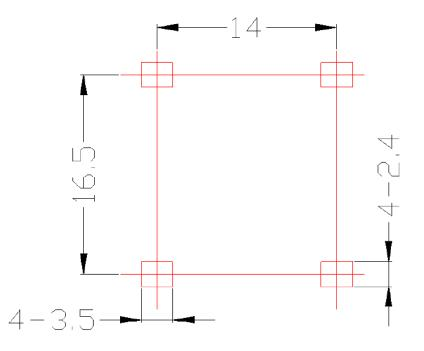
Call out how pass/fail conditions are determined after the reliability testing is complete

This document contains data proprietary to PUI Audio Inc. Any use or reproduction, in any form, without prior written permission of PUI Audio Inc. is prohibited. ©2019, PUI Audio Inc.

Dimensions

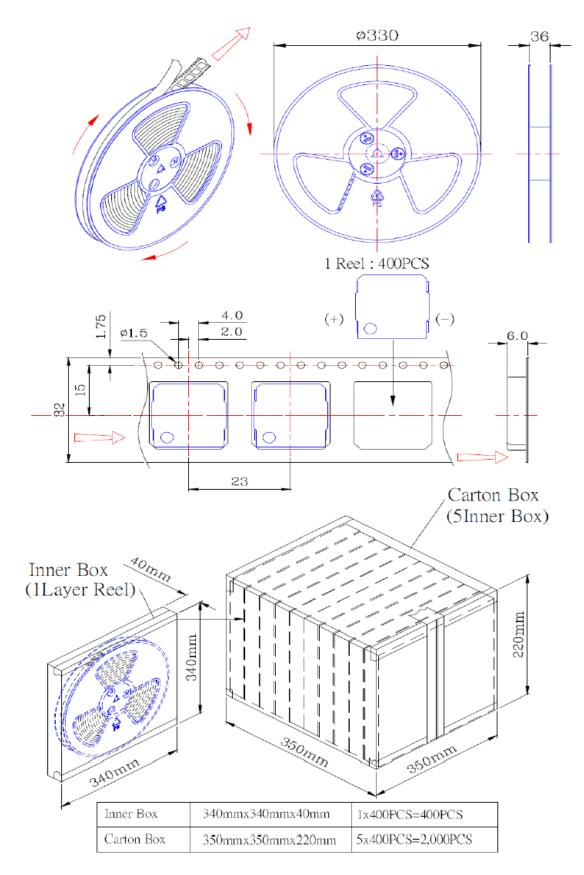


Suggested Land Pattern*



*This land pattern is advisory only and its use or adaptation is entirely voluntary. PUI Audio disclaims all liability of any kind associated with the use, application, or adaptation of this land pattern. This document contains data proprietary to PUI Audio Inc. Any use or reproduction, in any form, without prior written permission of PUI Audio Inc. is prohibited. ©2019, PUI Audio Inc.

Packaging



This document contains data proprietary to PUI Audio Inc. Any use or reproduction, in any form, without prior written permission of PUI Audio Inc. is prohibited. ©2019, PUI Audio Inc.

Specifications Revisions		
Revision	Description	Date
_	Released from Engineering	8/25/2015
	Revised Operating & Storage	
А	Temperature range	5/14/2020

Note:

- 1. Unless otherwise specified:
 - A. All dimensions are in millimeters.
 - B. Default tolerances are ± 0.5 mm and angles are $\pm 3^{\circ}$.
- 2. Specifications subject to change or withdrawal without notice.