

SPECIFICATION

Part No. : **CM.02.03F21.02806**

Product Name : Ceiling-mounted 3dBi Wide-band Antenna

700MHz to 6GHz

Features : Boosts coverage and data-rate performance of

following communication systems

LTE/GSM/CDMA/HSPA/UMTS/WCDMA

WIFI/ WIMAX/ ISM

High peak gain, high efficiency ceiling antenna

Custom cables and connectors available

RoHS Compliant





1. Introduction

Taoglas Ceiling Mount Antenna CM.02 is a wideband antenna solution, 700 MHz to 6GHz, covering all cellular, LTE, Wi-Fi and WiMAX applications in one antenna. The antenna has high peak gain and efficiency across all bands enabling very wide coverage areas and high speed data rates. The radiation pattern has excellent Omni-directional properties at all frequencies, a unique feature of this wide-band antenna compared to other designs in the market which tend to have nulls at certain bands. This antenna would provide all CPE and Hotspot needs literally "under one roof".

Many module manufacturers specify peak gain limits for any antennas that are to be connected to that module. Those peak gain limits are based on free-space conditions. In practice, the peak gain of an antenna tested in free-space can degrade by at least 1 or 2dBi when put inside a device. So ideally you should go for a slightly higher peak gain antenna than mentioned on the module specification to compensate for this effect, giving you better performance.

Upon testing of any of our antennas with your device and a selection of appropriate layout, integration technique, or cable, Taoglas can make sure any of our antennas' peak gain will be below the peak gain limits. Taoglas can then issue a specification and/or report for the selected antenna in your device that will clearly show it complying with the peak gain limits, so you can be assured you are meeting regulatory requirements for that module.



For example, a module manufacturer may state that the antenna must have less than 2dBi peak gain, but you don't need to select an embedded antenna that has a peak gain of less than 2dBi in free-space. This will give you a less optimized solution. It is better to go for a slightly higher free-space peak gain of 3dBi or more if available. Once that antenna gets integrated into your device, performance will degrade below this 2dBi peak gain due to the effects of GND plane, surrounding components, and device housing. If you want to be absolutely sure, contact Taoglas and we will test. Choosing a Taoglas antenna with a higher peak gain than what is specified by the module manufacturer and enlisting our help will ensure you are getting the best performance possible without exceeding the peak gain limits.

The attractive, extremely light, and covert design allows the antenna to be easily mounted on a ceiling, and would be suited to any indoor area that would require a wireless network - hotels, conference centre's, exhibition halls, offices, retail outlets etc. The design is not obtrusive, only 97.5mm in height, and would blend into any environment.



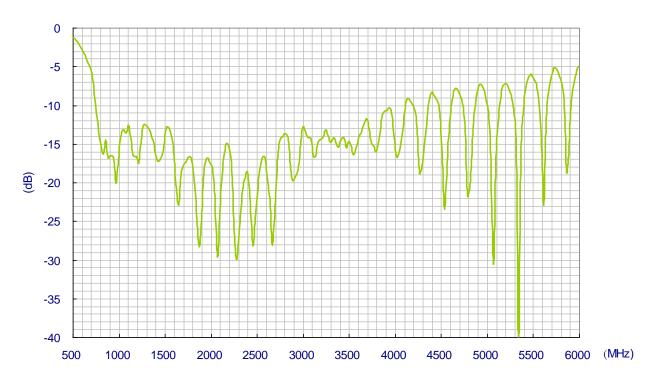
2. Specification

CELLULAR								
Frequency (GHz)	0.7 ~ 1.0	1.0 ~ 2.0	2.0 ~ 3.0	3.0 ~ 4.0	4.0 ~ 5.0	5.0 ~ 6.0		
Peak Gain (dBi)	1.6	1.9	3.0	3.6	3.6	4.4		
Average Gain (dBi)	-0.6	-0.6	-0.7	0.9	-1.4	-1.9		
Efficiency	88%	87%	85%	81%	73%	65%		
Impedance	50Ω							
Polarization	Vertical							
Radiation Pattern	Omni							
Input Power	50 W							
Cable	0.3m RG58 standard, fully customizable							
Connector	N Type (Female)							
MECHANICAL								
Dimensions	Height 97.5mm x Diameter 167.5mm							
Casing	UV resistant ABS							
Base	Aluminum							
Thread	17.25 mm ABS							
Weight	208g							
ENVIRONMENTAL								
Temperature Range	-40°C to 85°C							
Humidity	Non-condensing 65°C 95% RH							

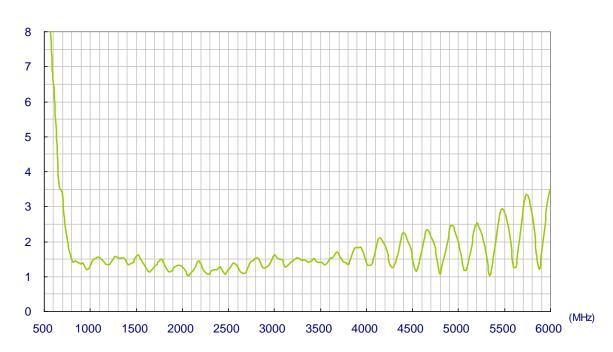


3. Antenna Characteristics

3.1. Return Loss

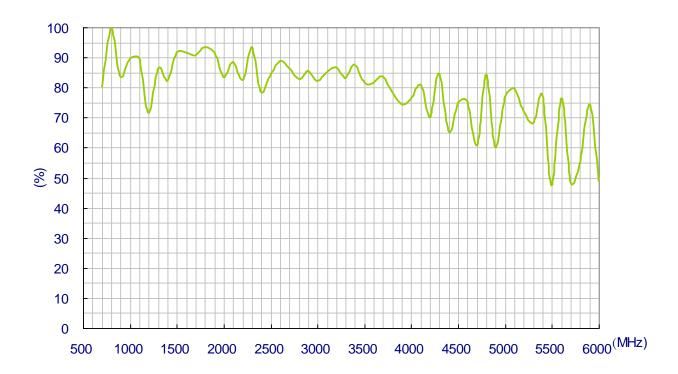


3.2. VSWR

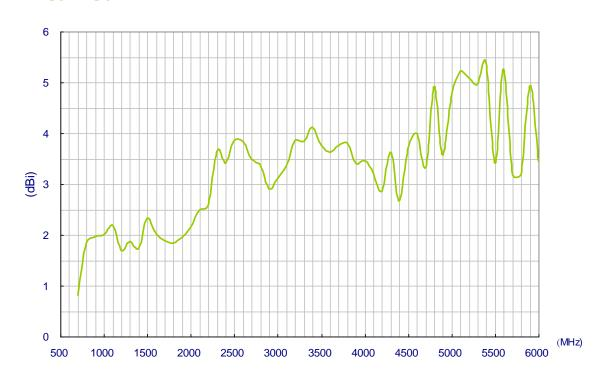




3.3. Efficiency

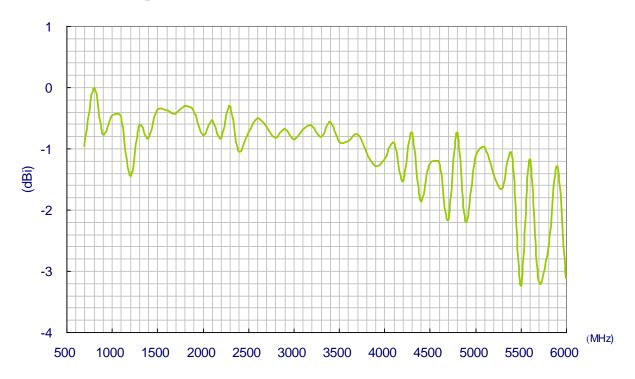


3.4. Peak Gain





3.5. 3D Average Gain

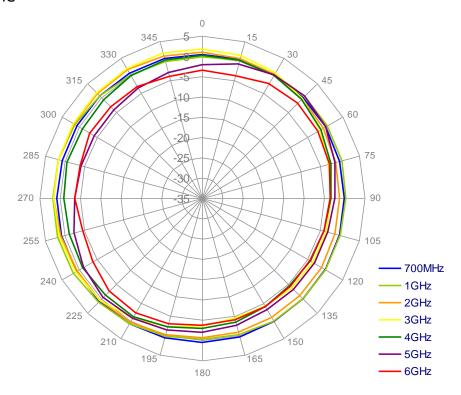


4. Radiation Pattern

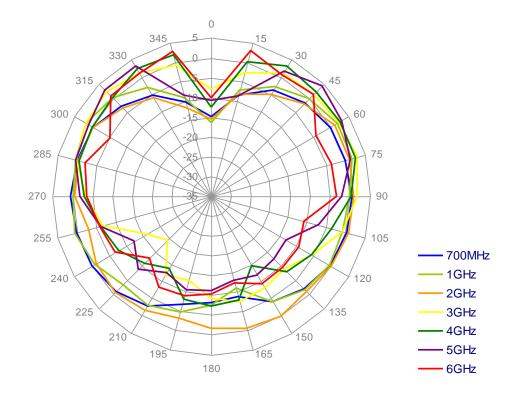




XY Plane

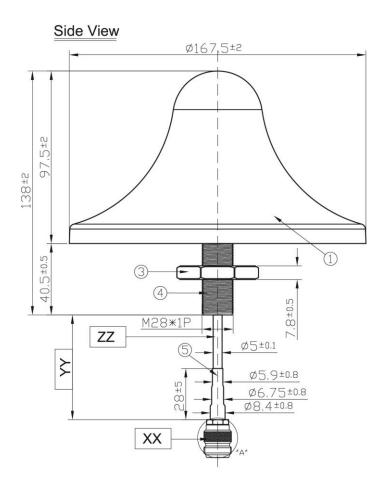


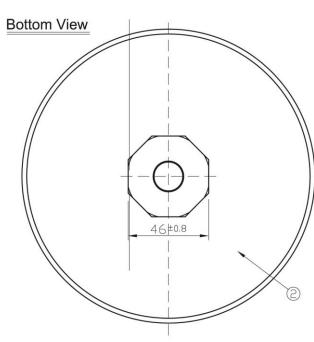
XZ Plane

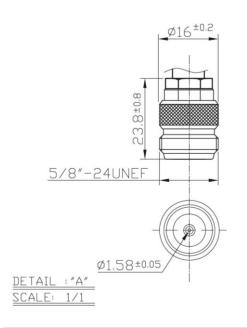




5. Antenna Drawing (Unit: mm)







	Name	Material	Finish	QTY
1	Housing	ABS	White	1
2	Bottom	Aluminum	Blue Liner	1
3	M46 Nut	ABS	White	1
4	M28x1 Thread 40.5L	ABS	White	1
5	Heat Shrink Tube	PE	Black	1
	Name	Spec	Finish	QTY
XX	Connector Type	N Type(F)	Ni Plated	1
YY	Cable Length	280±30mm	White	1
ZZ	Cable Type	RG58	White	1



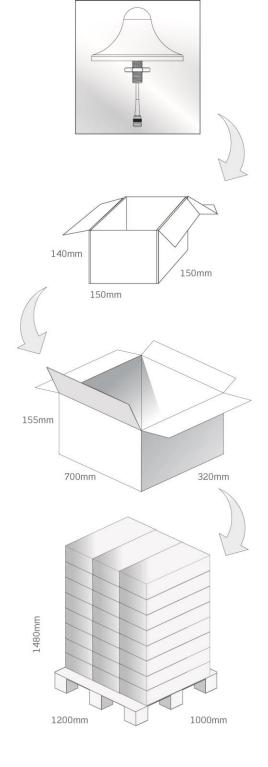
6. Packaging

1 No. CM.02.03F21.02806 per PE bag Bag Dimensions - 400 x 300mm Weight - 209g

1 No. CM.02.03F21.02806 per small box Box Dimensions - 150 x 150 x 140mm Weight - 0.3Kg

1 Outer Carton Carton Dimensions - 700 x 320 x 155mm 8 pcs CM.02.03F21.02806 per carton Weight - 3.2Kg

Pallet Dimensions 1200*1000*1480mm 24 Cartons per Pallet 3 Cartons per layer 8 Layers





Taoglas makes no warranties based on the accuracy or completeness of the contents of this document and reserves the right to make changes to specifications and product descriptions at any time without notice. Taoglas reserves all rights to this document and the information contained herein.

Reproduction, use or disclosure to third parties without express permission is strictly prohibited.

Copyright © Taoglas Ltd.