

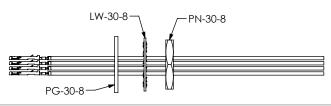
TABLE 1				
	-BC		-01	
POSITION	COLOR	DWC-XX-XX-XXX	COLOR	DWC-XX-XX-XXX
01	BROWN	DWC-28-01-300	BLACK	DWC-28-10-300
02	RED	DWC-28-02-300	BLACK	DWC-28-10-300
03	ORANGE	DWC-28-03-300	BLACK	DWC-28-10-300
04	YELLOW	DWC-28-04-300	BLACK	DWC-28-10-300
05	GREEN	DWC-28-05-300	BLACK	DWC-28-10-300
06	DARK BLUE	DWC-28-06-300	BLACK	DWC-28-10-300
07	VIOLET	DWC-28-07-300	BLACK	DWC-28-10-300
08	GRAY	DWC-28-08-300	BLACK	DWC-28-10-300
09	WHITE	DWC-28-09-300	BLACK	DWC-28-10-300
10	BLACK	DWC-28-10-300	BLACK	DWC-28-10-300
11	GREEN/BLACK	DWC-28-11-300	BLACK	DWC-28-10-300
12	TAN	DWC-28-12-300	BLACK	DWC-28-10-300

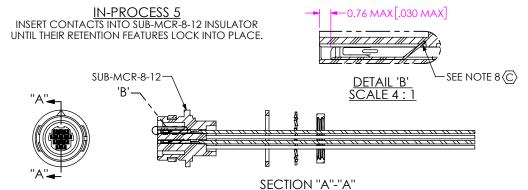


IN-PROCESS 1



IN-PROCESS 4 SLIDE PG-30-8, LW-30-8, & PN-30-8 COMPONENTS ONTO WIRES





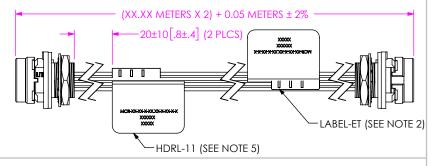
<u>IN-PROCESS 6</u>

SLIDE PG-30-8 FORWARD AND SEAT AGAINST FLANGE ON SUB-MCR-8-12. SLIDE LW-30-8 FORWARD & LOOSELY THREAD PN-30-8 ONTO SUB-MCR-8-12 TO HOLD ITEMS IN PLACE

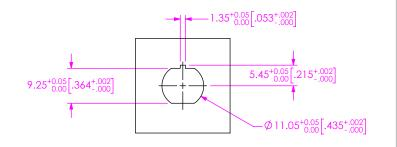


<u>IN-PROCESS 7</u>

REPEAT STEPS 2-6 FOR END 2, E-TEST CABLE, APPLY LABEL-ET & HDRL-11 TO BOTH ENDS, CUT CABLE IN HALF & TRIM BOTH ENDS TO FINISHED LENGTH.



RECOMMENDED PANEL OPENING (SEE NOTES 6 & 7)



PROPRIETARY NOTE

THIS DOCUMENT CONTAINS CONFIDENTIAL AND PROPRIETARY INFORMATION AND DALL DESIGN, MANUFACTURING, REPRODUCTION, U.S.F, PATENT RIGHTS AND SALES RIGHTS ARE DAMESSLY RESERVED BY SAMEC, INC. THIS DOCUMENT SHALL ROT BE EDUCEDED, IN WHOLE OF PART, TO ANY UNAUTHORIZED PERSON OR BRITTY NOR PRODUCED, TRANSFERRED OR INCORPORATE IN ANY OTHER PROJECT IN ANY MANURER WITHOUT THE EXPRESS WRITTEN CONSENSOR OF SAMEC, INC.

DO NOT SCALE DRAWING

SHEET SCALE: 1:1



520 PARK EAST BLVD, NEW ALBANY, IN 47150 PHONE: 812-944-6733 FAX: 812-948-5047 e-Mail info@SAMTEC.com code 55322

DESCRIPTION:

MINI CIRC. PANEL ASSEMBLY

DWG. NO.

MCR-8-02-X-XX.XX-X-XX

BY: J. BORGELT 4/11/2013 SHEET 2 OF 2