B3SE

Ultra-thin Sealed Surface-mounting Tactile Switch

PCB surface-mounting 6-mm square type that achieves high durability with an ultra-thin, sealed structure.

- A height of 2 mm contributes to the development of thinner and smaller devices.
- Sealed construction conforming to IP67 (IEC 60529) provides high contact reliability in dusty environments. (* Excluding the terminal section.)
- Crisp click feeling and high durability of 1million operations.
- Surface-mounting pin type is suitable for high-density mounting.
- A small package containing 100 embossed taping reels is available, in addition to the standard package containing 2000 reels.



List of Model

6×6 mm Models

Туре	Contact material	Plunger	Height	Operating force (OF)	Plunger color	Embossed tape	
						Model	Minimum packing unit
B3SE	Silver plated		2.0 mm	1.96 N {200 gf}	Blue	B3SE-1002P	2,000
						B3SE-1002P-R100	100

Note:Orders must be made in multiples of the minimum order. Switches are not sold individually.

Ratings/Characteristics

Rating (resistive load)	1 to 50 mA at 3 to 12 VDC		
Minimum applicable load (reference value)	10 μA at 1 VDC (resistive load)		
Ambient operating temperature	-25 $^{\circ}\text{C}$ to +70 $^{\circ}\text{C}$ at 60%RH max. (with no icing or condensation)		
Ambient operating humidity	35% to 85% (at +5 to +35°C)		
Contact form	SPST-NO		
Contact resistance (initial value)	100 mΩ max.		
Insulation resistance	100 M Ω min. (at 250 VDC with insulation tester)		
Dielectric strength	250 VAC, 50/60 Hz for 1 min		
Bounce time	5 ms max.		
Vibration resistance	Destruction: 10 to 55 Hz, 1.5-mm double amplitude		
Shock resistance	Destruction: 980 m/s² {approx. 100 G} max.		
Durability	1,000,000 operations min.		
Degree of protection	IEC IP67		
Washing	Not possible		

Operating Characteristics

Item Op	eration type	B3SE-1002P		
Operating force (OF)		1.96 ± 0.49 N {200 ± 50 gf}		
Releasing force (RF)		0.35 N min. {35 gf}		
Pretravel (PT)		0.3 ± 0.2 mm		

Model Structure

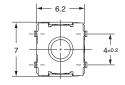




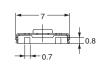
Dimensions (Unit: mm)

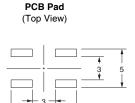
B3SE-1002P B3SE-1002P-R100

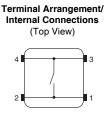












Note: Unless otherwise specified, a tolerance of ±0.4 mm applies to all dimensions. No terminal numbers are indicated on the Switches.

Precautions

Be sure to read the precautions common to all Tactile Switches on pages for correct use.

Please check each region's Terms & Conditions by region website.

OMRON Corporation

Electronic and Mechanical Components Company

Regional Contact

Americas

https://www.components.omron.com/

Asia-Pacific

https://ecb.omron.com.sg/

Korea

https://www.omron-ecb.co.kr/

Europe

http://components.omron.eu/

China

https://www.ecb.omron.com.cn/

Japan

https://www.omron.co.jp/ecb/