

Specification

Part No. : **MA131.A.LK.002**

Product Name : MA131 GPS/GLONASS/GALILEO and ISM Band 915MHz

2 in 1 Combination Hercules Screw Mount (Permanent

Thread Mount)

Features : Stable and High efficiency

4dBi Gain 915MHz (902MHz to 928MHz) ISM Band

-200mm RG316 SMA(M)

GPS/GLONASS/GALILEO -Two Stage 27dB+LNA

- 200mm RG174 SMA(M)

Low profile - Height 28.5mm, diameter 47.8mm

Robust, UV and Vandal resistant PC Enclosure

IP65 Rated Enclosure

RoHS & REACH Compliant





1. Introduction

The MA131 Hercules antenna is a GPS/GLONASS/Galileo and ISM Band 915MHz combination 2in1 high performance solution for the most reliable asset tracking and remote monitoring. The integrated metal thread-mount allows for external use on vehicles and outdoor assets worldwide.

The 915MHz ISM Band antenna is ideally mounted on a ground-plane but works well also in free-space mounting conditions. The omni-directional gain pattern, with a peak gain of 4dBi when using shorter cable lengths, ensures constant reception and transmission.

The GPS/GLONASS/Galileo antenna has been optimized to work on both GPS/Galileo and GLONASS bands, allowing the antenna to see the maximum amount of satellites in the sky and improving tracking accuracy enormously especially in built up areas, such as urban canyons where traditional GPS-only solutions struggle to maintain a lock driving around corners. A front-end SAW filter attenuates any nearby out of band wireless transmissions so the GPS/Galileo LNA is not driven into compression or damaged.

The Hercules is also prized by the leading wireless device brands globally due to its unique mechanical construction. The compact size, IP65 rated enclosure and rugged polycarbonate construction, which can withstand direct attack and hazards such as tree-branches, are un-matched in the industry.

The standard cable length and connector option is 200mm RG316 and SMA(M). The cable length and connector are customizable. Taoglas supplies low loss extension cables according to your requirement. Maximum cable length should not go beyond 5 meters in order to maintain adequate antenna performance. The Hercules is also available in White. Contact your regional sales office for further information.



2. Specification

ELECTRICAL ISM Band 915MHz							
Operation Frequency (MHz)		915 MHz					
Cable length (M)		0.2	1	2	3	5	
In the free space	Average Gain (dB)	-2.91	-3.71	-4.21	-5.01	-6.62	
	Efficiency (%)	51.08	42.49	37.86	31.49	21.79	
	Peak Gain	0.83	0.04	-0.46	-1.26	-2.86	
Cable length (M)		0.2	1	2	3	5	
On the 30x30cm ground plane	Average Gain (dB)	-2.94	-3.74	-4.24	-5.04	-6.64	
	Efficiency (%)	50.79	42.24	37.65	31.31	21.67	
	Peak Gain	4.32	3.52	3.02	2.21	0.62	
Max VSWR		2:1					
Max. Return Loss (dB)		-10					
Polarization		Linear					
Impedance		50 Ohms					
Max Input Power		5 Watts					

ELECTRICAL GPS-GLONASS-GALILEO				
Frequency	1574~1606MHz			
Impedance	50 ohm			
VSWR	2.0 Max			
GPS Patch Gain @ Zenith	-1.4dBi Passive Gain @ Zenith			
GLONASS Patch Gain @ Zenith	-1.3dBi Passive Gain @ Zenith			
	fo = 1575.42MHz			
Out Pand Dejection	fo ± 30 MHz 5dB Min.			
Out Band Rejection	fo ± 50 MHz 20dB Min.			
	fo ± 100 MHz 25dB Min.			
Input Voltage	Typ. 2.5~5.5V			
Total Gain @ Zenith	27dB typical at 3.0V			
Current Consumption	10mA typical at 3.0V			
Noise Figure	1.3dB typical			



MECHANICAL					
Dimension (mm)	Height = 28.5 mm and Diameter = 47.8 mm				
Cable length	200mm RG316 of ISM Band antenna – Fully Customizable				
Cable length	200mm RG174 of GPS/GLONASS antenna -Fully Customizable				
Connector	Both are SMA(M)ST – Fully Customizable				
Casing	UV Resistant PC				
Base and Thread	Nickel Plated Steel				
Thread Diameter	18 mm				
Weather proof gasket	CR4305				
Sealant	Rubber Stopper				
Weight	140g (200mm cable length)				
ENVIRONMENTAL RATINGS					
Corrosion	5% NaCl for 48hrs - Nickel plated zinc base and thread				
Temperature Range	-40°C to +85°C				
Thermal Shock	100 cycles -40°C to +85°C				
Humidity	Non-condensing 65°C 95% RH				
Shock (Drop Test)	1m drop on concrete 6 axes				
Cable Pull	8 Kgf				
Recommended Torque Setting for Mounting	24.5N·m				
Maximum Torque Setting for Mounting	29.5N·m				
Ingress Protection	IP65				



3. Antenna Characteristics

3.1 Test Setup

MA.131.A.LK.002 antenna was tested with R&S ZNB-8 network analyzer.





In free space

On 30x30 ground plane

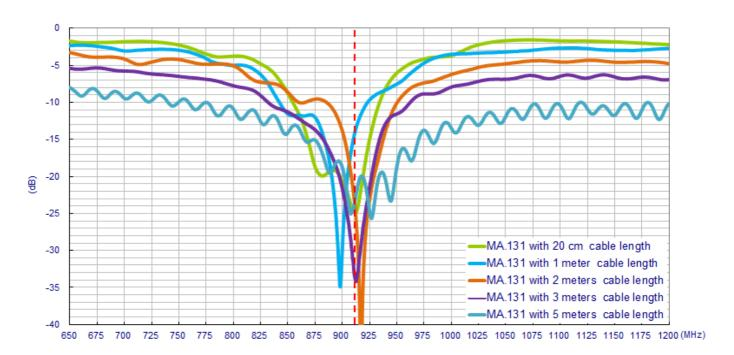
Taoglas measured the antenna with two states - in free space, and mounted on a 30x30cm ground plane



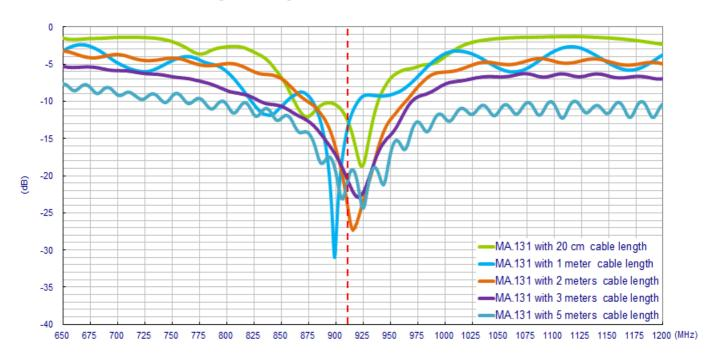
4. 915MHz Antenna

4.1 Return Loss

4.1.1 In free space



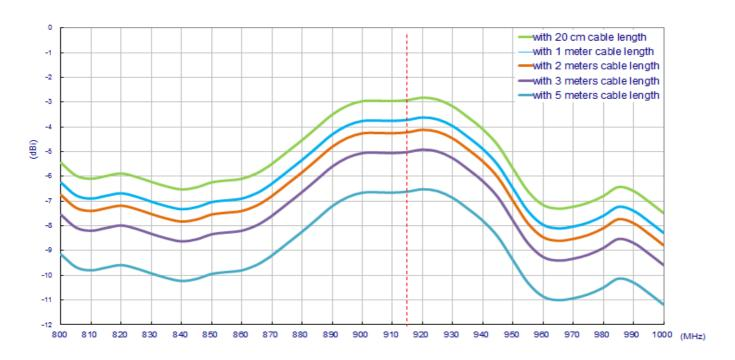
4.1.2 On 30X30cm ground plane



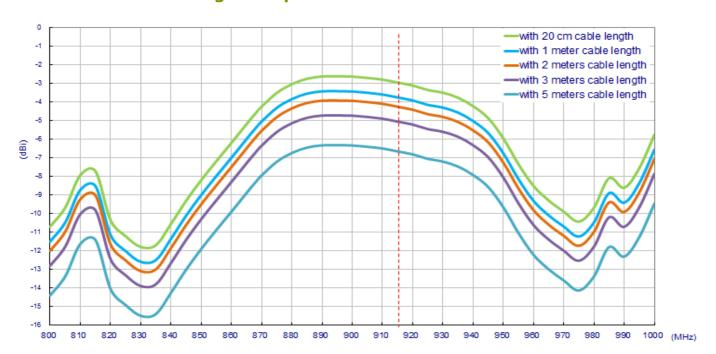


4.2 Average Gain

4.2.1 In free space



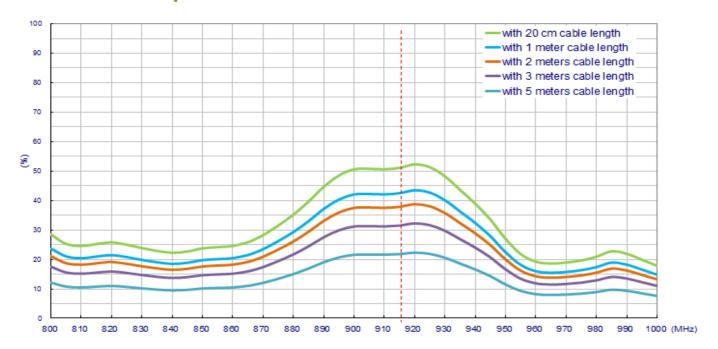
4.2.2 On 30x30cm ground plane



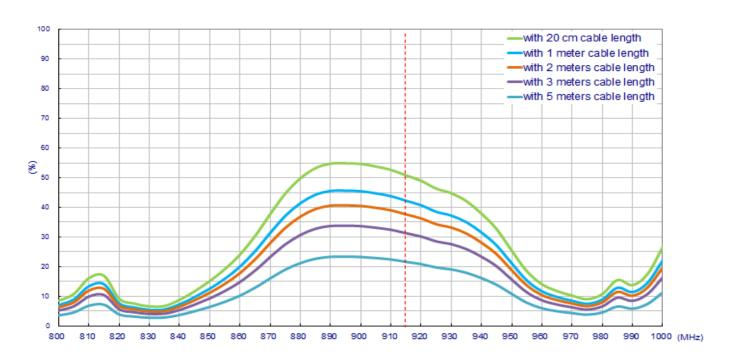


4.3 Efficiency

4.3.1 In free space



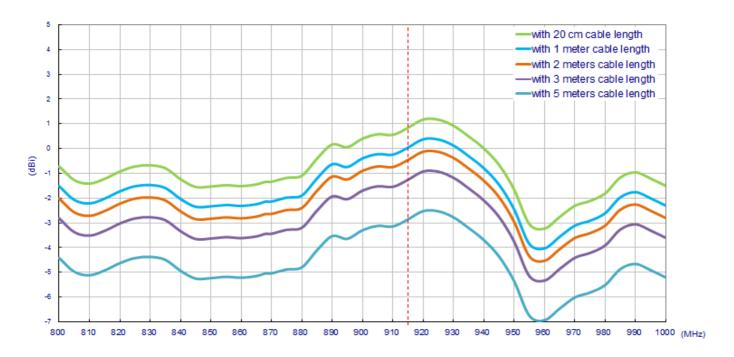
4.3.2 On 30x30cm ground plane



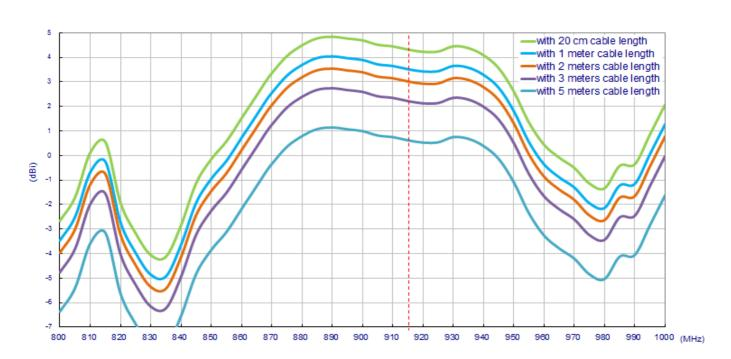


4.4 Peak Gain

4.4.1 In free space



4.4.2 On 30x30cm ground plane







4.5 Antenna Radiation Patterns

4.5.1 Antenna Setup

The antenna radiation pattern test setup is shown below.



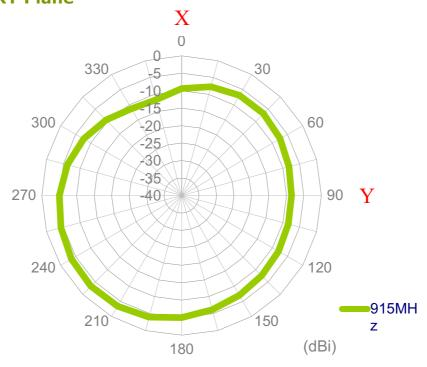
In free space

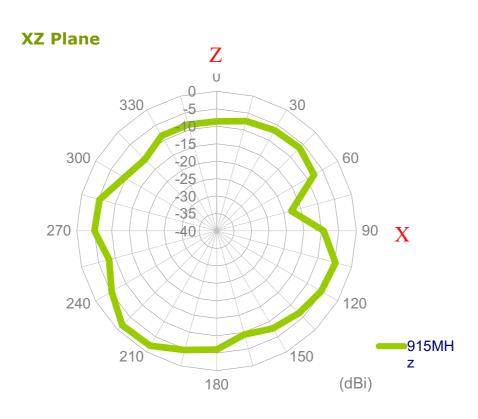


On 30x30 ground plane

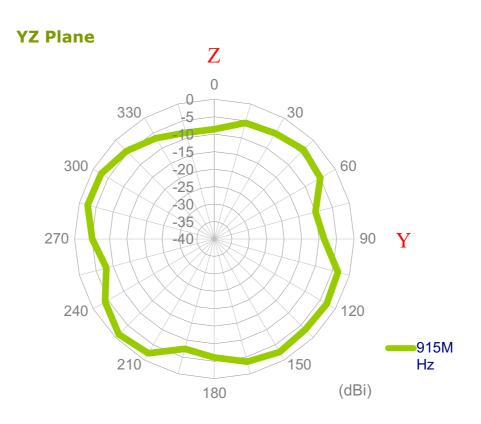


4.5.2 Antenna Radiation Patterns In free space XY Plane

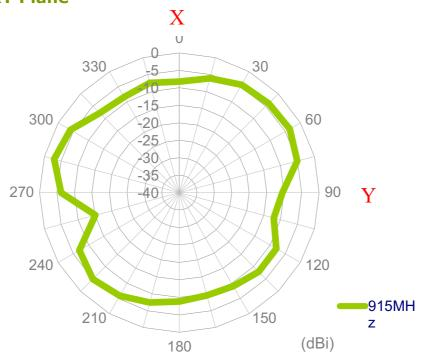






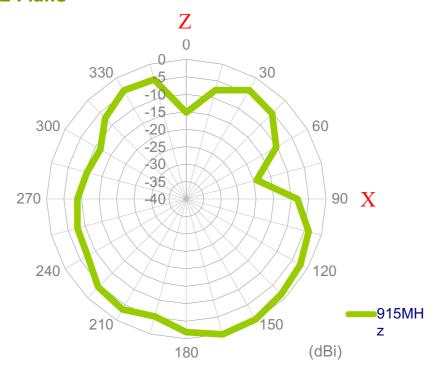


On the ground plane XY Plane

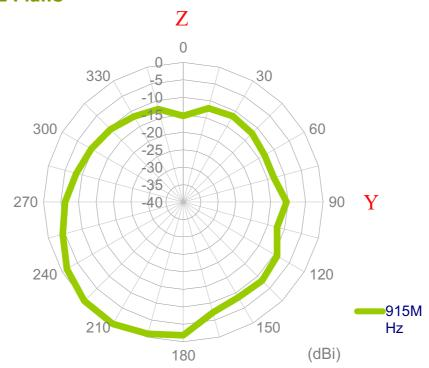




XZ Plane



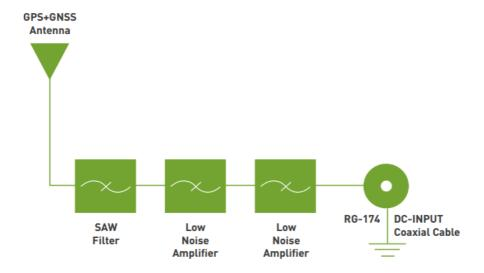
YZ Plane





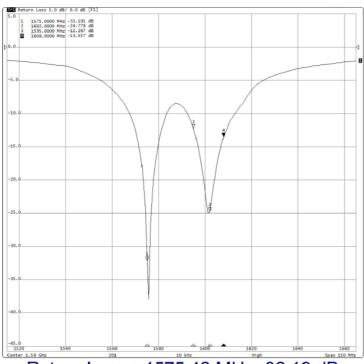
5. GPS-GLONASS-GALILEO Antenna

5.1 System Block Diagram



5.2 GPS-GLONASS-GALILEO Passive Antenna Result

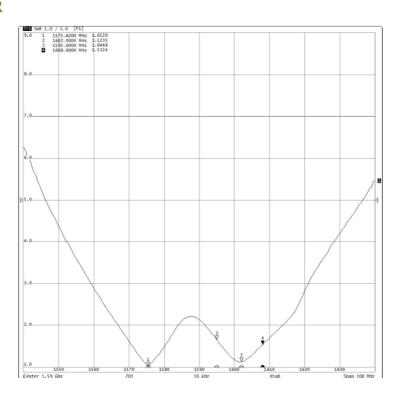
5.2.1 Return Loss



Return Loss: 1575.42 MHz -32.19 dB 1602.6 MHz -24.77 dB

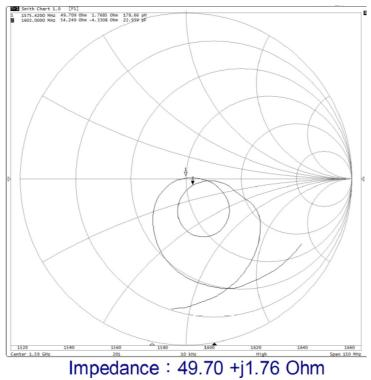


5.2.2 VSWR





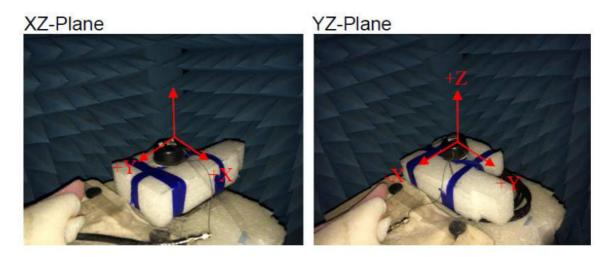
5.2.3 Smith Chart



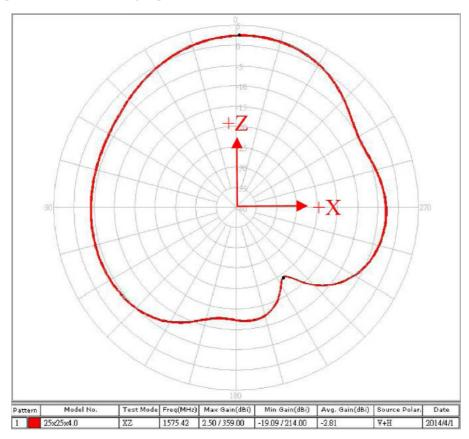
Impedance: 54.24 -j4.33 Ohm



5.3 GPS-GLONASS-GALILEO Radiation Patterns

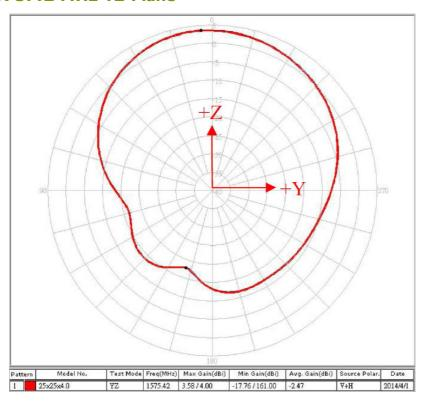


5.3.1.1 1575.42 MHz XZ-Plane

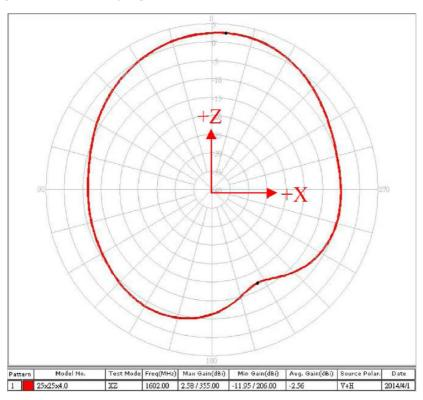




5.3.2 1575.42 MHz YZ-Plane

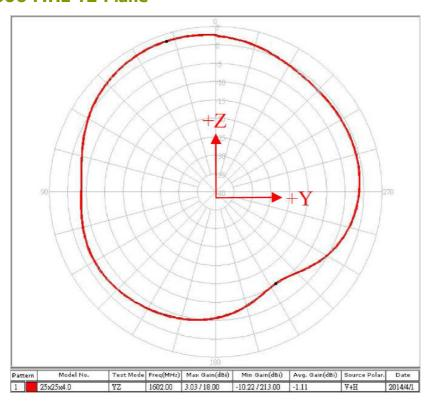


5.3.3 1602 MHz XZ-Plane





5.3.4 1606 MHz YZ-Plane



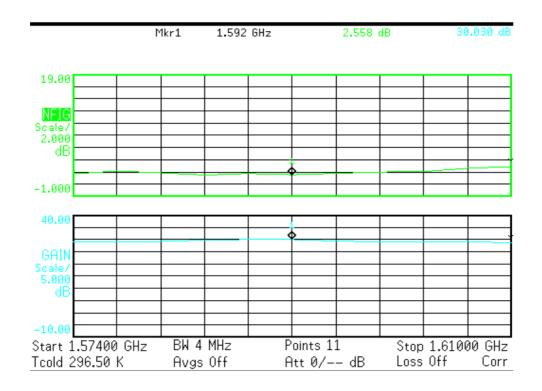


5.4 GPS-GLONASS-GALILEO - Low Noise Amplifier

5.4.1 S21_Gain

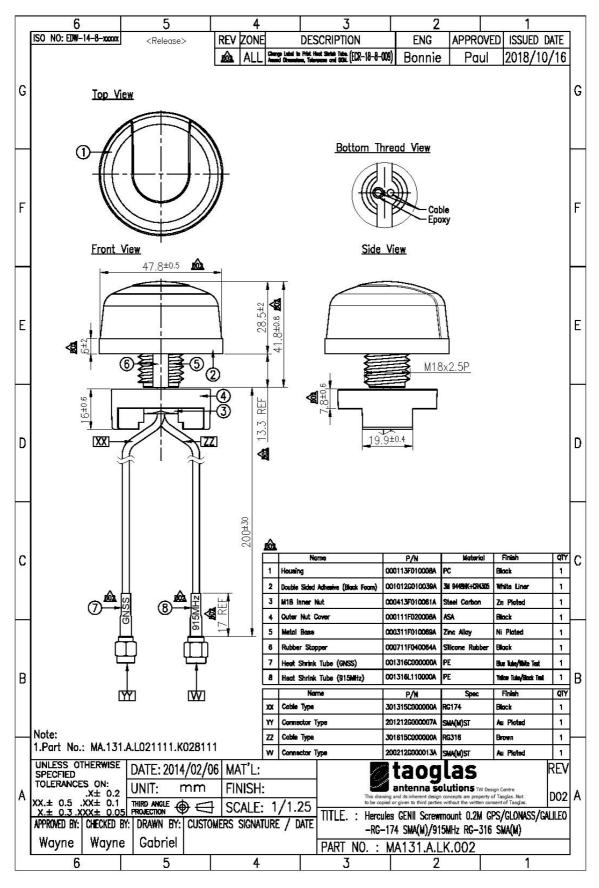


5.4.2 Noise Figure



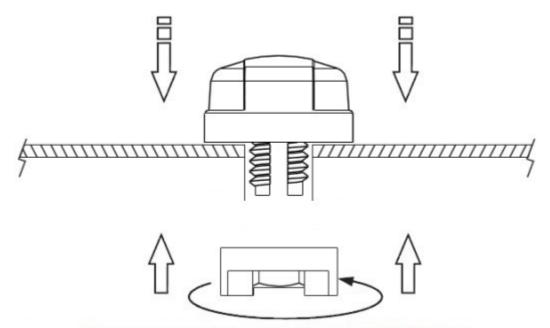


6. Drawing





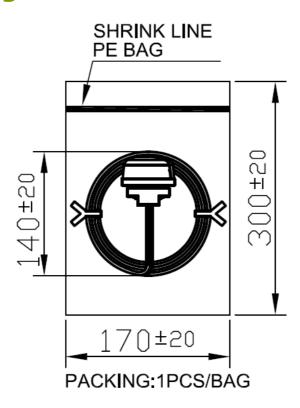
7. Installation



Recommended torque for Mounting is 24.5N·m Maximum torque for mounting is 29.4N·m



8. Packaging



Taoglas makes no warranties based on the accuracy or completeness of the contents of this document and reserves the right to make changes to specifications and product descriptions at any time without notice. Taoglas reserves all rights to this document and the information contained herein.

Reproduction, use or disclosure to third parties without express permission is strictly prohibited.

© Taoglas