

Specification

Part No. : **DCP.5900.25.4.A.30**

Description : 7dBi 5.9GHz 25mm C-V2X / DSRC / V2V / V2X / V2I PTFE

HF Patch Antenna

Features : 5.9GHz C-V2X Ceramic Patch Antenna

5850MHz to 5925MHz

*Tuned on 70*70mm ground plane

Peak Gain: 4.64dBi Efficiency: 60%

Dimensions: 25*25*4mm

Manufactured in an IATF16949 Approved Facility

RoHS & REACH Compliant







1. Introduction

The DCP.5900 is a 25*25*4mm embedded PTFE HF patch C-V2X (& DSRC) antenna. It is a high performance compact 7dBi directional antenna designed to operate at 5850-5925MHz for DSRC systems. The antenna has been designed to be circularly polarized to enable a more stable system signal strength on moving vehicles where orientation is constantly changing.

The DCP.5900 PTFE patch antenna is mounted via pin and double-sided adhesive. The double-sided adhesive on the bottom of the patch helps to keep it in place while undergoing mounting. This antenna has been tuned for a center position on a 70*70mm ground and features efficiency of up to 78% with an axial ratio of approximately 2dB.

C-V2X is the communications medium of choice for active safety V2V/V2X (Vehicle-to-Vehicle and Vehicle-to-Other) systems. Primarily allocated for vehicle safety applications, C-V2X supports high-speed, low-latency, short-range, V2V/V2X wireless communications.

For further optimization to customer-specific device environments and for support to integrate and test this antennas performance in your device, contact your regional Taoglas Customer Services Team



2. Specification


ELECTRICAL				
Operation Frequency	5850MHz	5925MHz		
Efficiency (%)	78.48	76.36		
Peak Gain (dBi)	7.57 7.53			
Average Gain (dB)	-1.05	-1.17		
Axial Ratio (dB)	2.24	2.11		
Return Loss	-22	-17		
Antenna Polarization	RHCP			
Impedance	50Ω			
MECHANICAL				
PTFE HF Patch Dimension	PTFE HF Patch Dimension 25*25*4mm			
Pin Diameter	0.8mm			
Pin Length	3.0mm			
Weight	6.12g			
ENVIRONMENTAL				
Operation Temperature	-40°C to 85°C			
Storage Temperature	-40°C to 85°C			

^{*}All tests done on a 70*70mm ground plane.

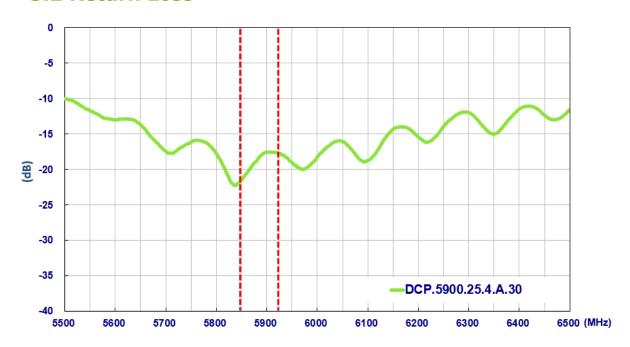


3. Antenna Characteristics

3.1 Test Setup

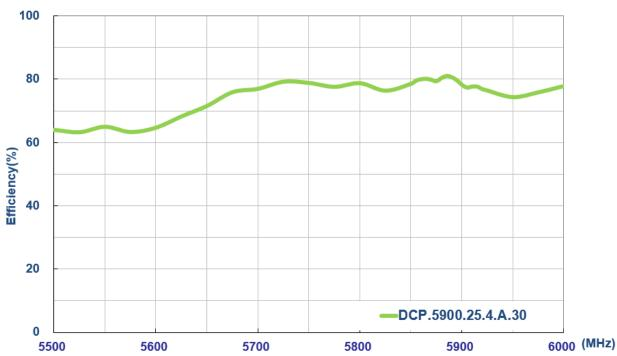


3.2 Return Loss





3.3 Efficiency



3.4 Average Gain



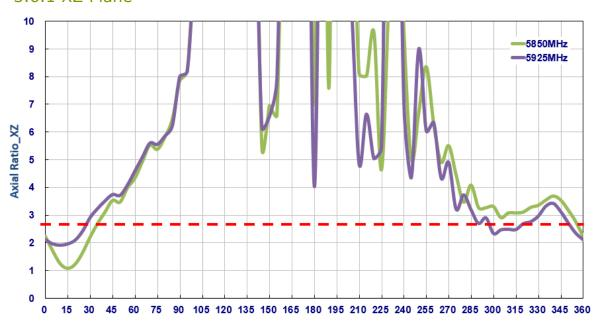


3.5 Peak Gain



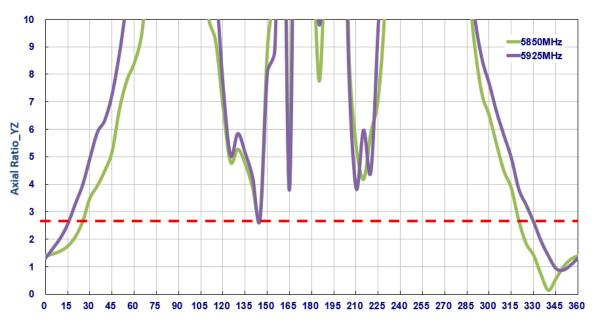
3.6 Axial Ratio

3.6.1 XZ Plane





3.6.2 YZ Plane




Axial Ratio	5850MHz	5925MHz
XZ	2.24dB	2.11dB
YZ	1.40dB	1.31dB



4. Antenna Radiation Pattern

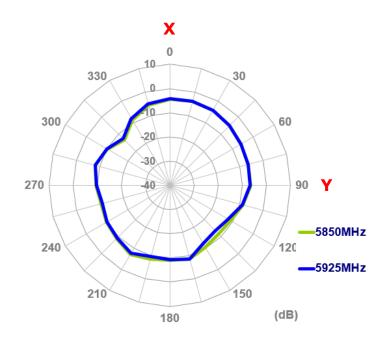
4.1 Measurement Setup

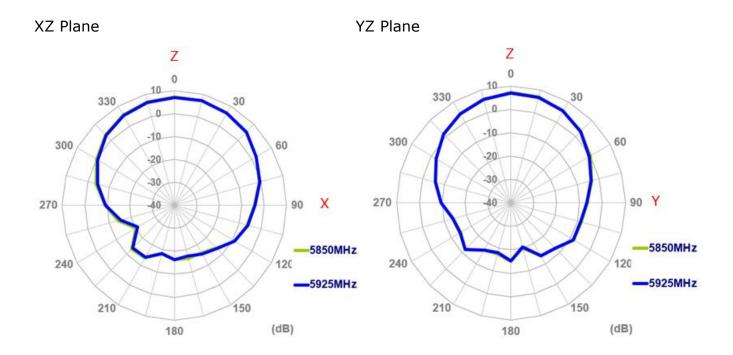




4.2 2D Radiation Pattern

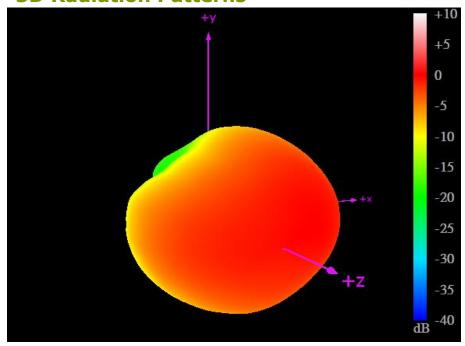
XY Plane



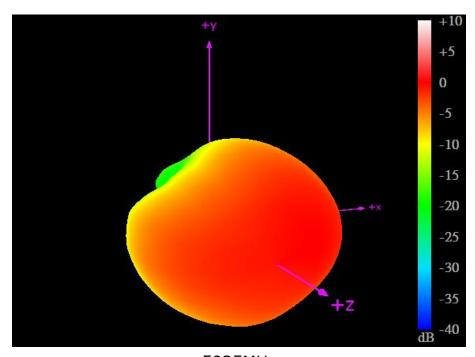




4.3 3D Radiation Patterns



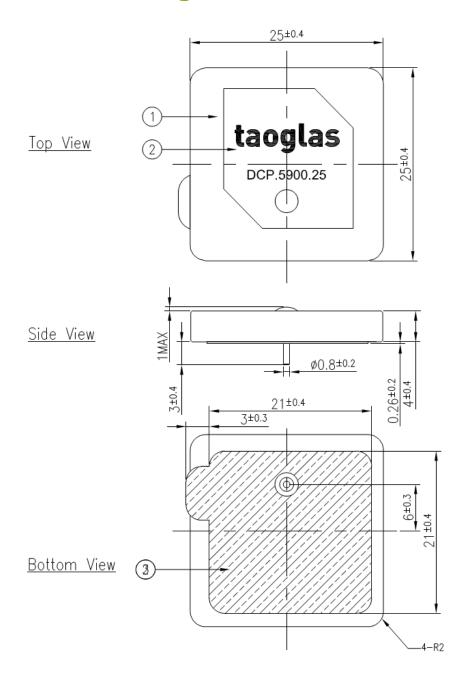
5850MHz



5925MHz



5. Mechanical Drawing (Unit: mm)

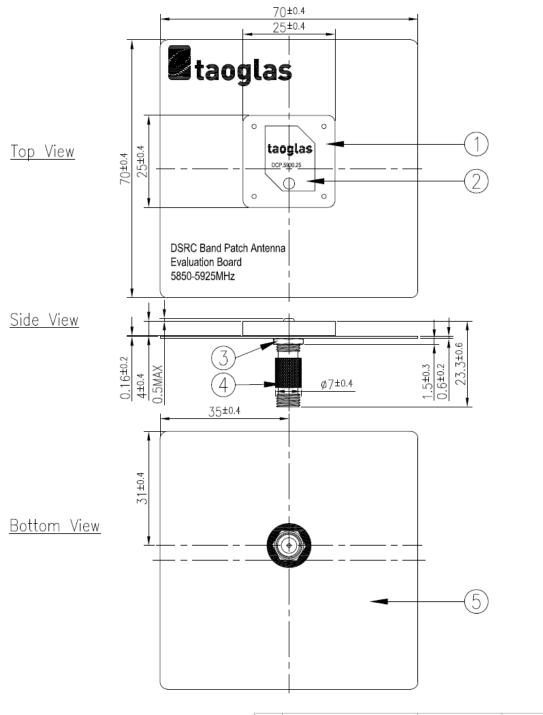


NOTE:
1.Double sided adhesive area.

	Name	Material	Finish	QTY
1	DCP.5900 Patch 25x25x4	PTFE	Gray	1
2	DCP.5900 PCB	Copper	Green	1
3	Double sided Adhesive	NITTO 5000NS	White Liner	1



6. Test Jig and Dimensions

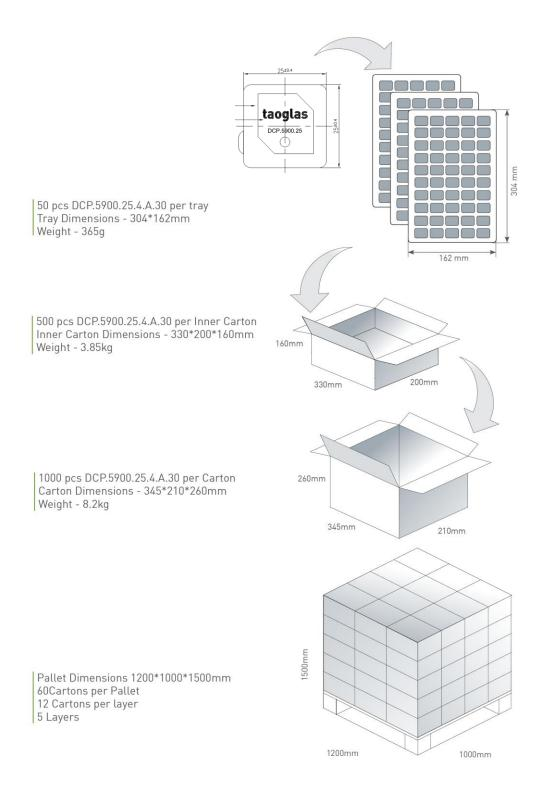


Notes: 1.Sn Plated

	Name	Material	Finish	QTY
1	DCP.5900 Patch 25x25x4	PTFE	Gray	1
2	PCB	Composite 0.8t	Black	1
3	SMA(F)ST	Brass	Au Plated	1



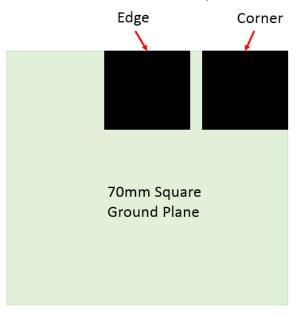
7. Packaging





8. Application Note


The DCP.5900 C-V2X patch antenna is designed for 70*70mm ground plane center. The data below shows results if the antenna isn't placed at the center of ground plane.



DCP.5900 on the edge

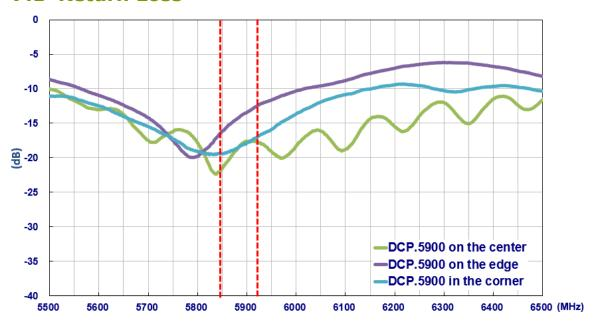


DCP.5900 in the corner

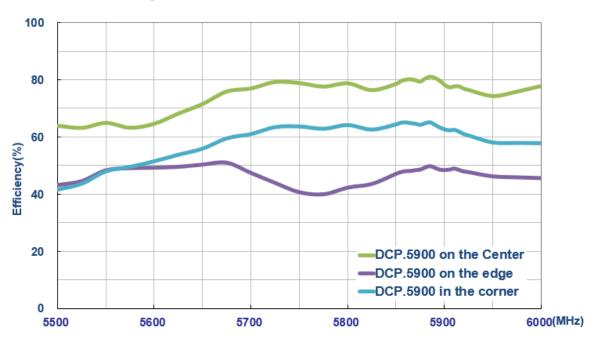




7.1 Return Loss

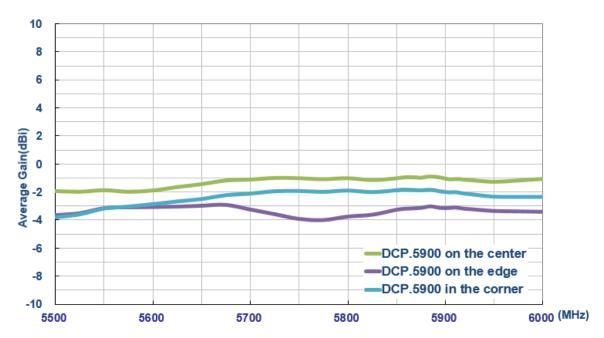


7.2 Efficiency

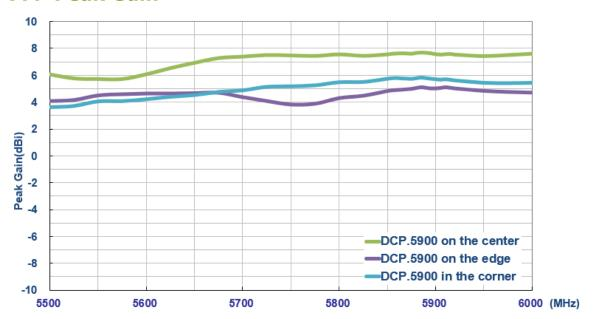




7.3 Average Gain



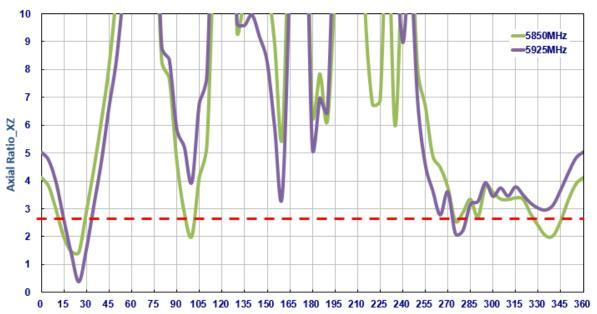
7.4 Peak Gain





7.5 Axial Ratio

7.5.1 DCP.5900 on the edge - XZ Plane

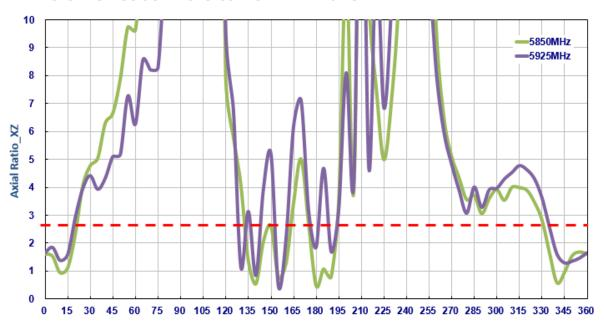


7.5.2 DCP.5900 on the edge - YZ Plane

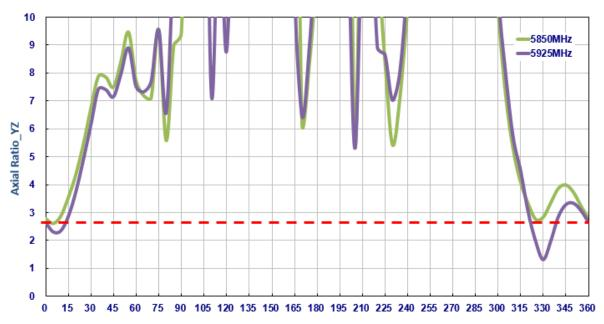




7.5.3 DCP.5900 in the corner - XZ Plane



7.5.4 DCP.5900 in the corner - YZ Plane



Axial Ratio	On the edge		In the corner	
	5850MHz	5925MHz	5850MHz	5925MHz
XZ	4.12dB	5.03dB	1.61dB	1.66dB
YZ	2.35dB	3.15dB	2.77dB	2.65dB



Taoglas makes no warranties based on the accuracy or completeness of the contents of this document and reserves the right to make changes to specifications and product descriptions at any time without notice. Taoglas reserves all rights to this document and the information contained herein.

Reproduction, use or disclosure to third parties without express permission is strictly prohibited.

Copyright © Taoglas