

3M[™] Ethylene Oxide Diffusion Monitor 3550/3551

Overview/Benefits

- Simple and convenient.
- No batteries, hoses or pumps to operate.
- Easy to use. Just clip the monitor to shirt lapel, collar, or pocket.
- Versatile. 3M monitors can also be used for area monitoring, if sufficient air flow exists.
- Analysis options.
 3M monitors can be analyzed in the lab of your choice or returned to a 3M contracted lab for analysis.
- Confidence. Our testing facilities are accredited by the American Industrial Hygiene Association.
- Comfort. 3M monitors are small and lightweight and will not interfere with employee activities.

The 3M™ Diffusion Monitor is a sampling device designed to measure average concentrations of certain contaminants over a measured time interval. It can be used for either personal or area monitoring. As a personal monitor, it is worn near the breathing zone of individuals exposed to potentially hazardous environments. When used as an area monitor, hang it away from walls, corners, table tops, or other regions where the air movement in the room may be limited.



Product Information

3550 and 3551 ethylene oxide diffusion monitors contain a single treated charcoal adsorbent pad. The 3550/3551 must be analyzed within 4 weeks after sampling. The 3550 includes a prepaid analysis (NOT sold in Canada). The 3551 monitor is designed to be analyzed by the user or by an independent laboratory.

3M Monitor prepaid analysis services will be provided by an American Industrial Hygiene Association (AIHA®) Accredited Laboratory. Confidentiality of customer analysis results will be maintained. A written report will be quickly returned to document the results of the analysis.

Meets current OSHA accuracy requirements for 8-hour sampling which are \pm 25% at 1.0 ppm, \pm 35% at 0.5 ppm. Also meets accuracy requirements for short-term exposure limit (STEL) sampling of \pm 35% at 5.0 ppm.

Store in an area free of organic vapors and/or ethylene oxide.

Shelf life is 18 months from date of manufacture. Expiration date is printed on packaging in a MM_YY format.

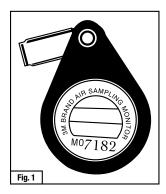
Sampling times should be selected for comparison with appropriate exposure limits. For more information regarding sampling times, contact PSD Technical Service at 1-800-243-4630.

For more information, please call 3M Technical Service at 1-800-243-4630 or see the User Instructions.

Assembly Instructions

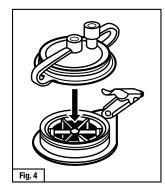
Remove the plastic lid from the can. Open can by grasping the ring tab and pulling up. Examine the contents carefully to make sure all of the parts listed below are included.

- 1. Pour spout (short plastic straw).
- 2. Elution cap (clear plastic with plugs).
- 3. Monitor (maroon with metal clip).









Sampling Instructions

- 1. Remove the diffusion monitor from the can.
- 2. Before monitoring, record the following information in your data log and on the enclosed form:
 - 1) monitor serial number,
 - 2) sampling date,
 - 3) employee or area ID,
 - 4) temperature and relative humidity,
 - 5) compounds to be analyzed.
- 3. Record the date, employee or area ID and sampling start time on the monitor label (Fig. 1).

DO NOT REMOVE WHITE FILM AND PLASTIC RING.

- 4. Monitor can be used as an area or personal sampler. For personal sampler attach the monitor near employee breathing zone (Fig. 2). When used as an area monitor, hang it away from walls, corners, table tops, or other regions where the air movement in the room may be limited.
- 5. After sampling period is ended, remove plastic ring and white film from the monitor (Fig. 3).

MOVE TO STEP 6 IMMEDIATELY.

- 6. Snap elution cap (with plugs) onto main monitor body (Fig. 4). Be sure the two port plugs are secured. Record final sampling time on the back of monitor. Monitor is now ready for shipment.
- 7. Return monitor and short plastic straw to can and close with plastic lid provided.
- 8. **3551:** Monitors do not include prepaid analysis; therefore, DO NOT RETURN TO 3M FOR ANALYSIS. Please see www.aiha.org for a list of AIHA® accredited laboratories. A detailed analysis procedure is available from 3M.

3550: Send monitor plus completed analysis request form to:

EMSL Analytical, Inc. 3410 Winnetka Avenue North Minneapolis, MN 55427

Good industrial hygiene practice indicates that a blank monitor be included with each set of samples to check for any contamination of the samples. The blank is a monitor which has been handled in the same manner as the sample monitors, but has not been exposed to the atmosphere in the area being monitored.

Reading the Report

The "Concentration" Column (circled) is where you will find the average concentration based upon the amount found by the lab and the time that you reported. This average may be converted to an 8-hour time weighted average if you wish to compare it against an 8-hour exposure limit.

Scenario 1:


Sample was for 6 hours and worker was not exposed to contaminants for the remaining 2 hours. The 8-hour TWA may be determined using the following equation:

(Report Concentration x 6 hours)
8 hours

Scenario 2:

Sample was for 6 hours, but worker has the same exposure for the remaining 2 hours. Since the exposure in the remaining 2 hours is the same, the report concentration will be the same as the 8-hour TWA.

Your returned Monitor Analysis Report will look like this:



Please review the user instructions packaged with the product or contact 3M Technical Service at 1-800-243-4630 if you have any questions or require additional information.

WARNING

Do Not Use For:

- Organic Vapors*, Ammonia, Carbon Monoxide; Formaldehyde#; Hydrogen Sulfide; Isocyantaes: Methane; Ethane; Propane;
 Methyl Alcohol (Methanol); Methyl Chloride; Methyl, Dimethyl, Trimethyl Amines; Organic Solids; Sulfur Dioxide
- Reactive or polar compounds such as amines, phenols, aldehydes, and low molecular weight alcohols
- Extremely low concentrations within a sampling period of less than 8 hours
- *Certain organic vapors can be monitored using 3M™ Organic Vapor Monitors 3500/3510/3520/3530.
- #Formaldehyde can be monitored using 3M™ Formaldehyde Monitor 3720/3721.

For product use instructions and limitations, see User Instructions Guide.



Personal Safety Division 3M Center, Building 0235-2W-70 St. Paul, MN 55144-1000

For more information:

Technical Assistance 1-800-243-4630 Customer Care Center 1-800-328-1667 3M.com/WorkerSafety

In Canada

Technical Assistance 1-800-267-4414 Customer Care 1-800-364-3577 3M.ca/Safety 3M and all other trademarks used herein are trademarks of 3M Company, used under license in Canada. © 3M 2019. All rights reserved.