CUI DEVICES


date 05/13/2020

 $\textbf{page} \quad 1 \text{ of } 3$

MODEL: CEB-27D44 | DESCRIPTION: PIEZOELECTRIC DIAPHRAGM

FEATURES

- piezo element with wire leads
- 30 Vp-p max operating voltage
- 4,600 Hz rated frequency





SPECIFICATIONS

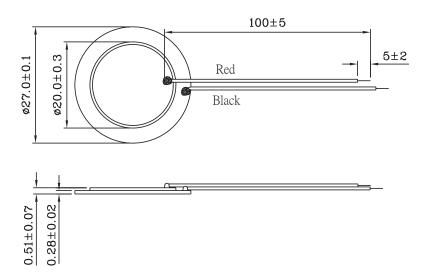
| parameter | conditions/description | min | typ | max | units |
|------------------------|-------------------------------------|--------|--------|--------|-------|
| operating voltage | | | | 30 | Vp-p |
| resonant frequency | only for piezo element without wire | 4,100 | 4,600 | 5,100 | Hz |
| resonant impedance | only for piezo element without wire | | | 250 | Ω |
| electrostatic capacity | at 1000 Hz/1 V | 11,200 | 16,000 | 20,800 | pF |
| dc resistance | for 1 second | 20 | | | MΩ |
| dimensions | Ø27 x 0.51 | | | | mm |
| weight | | | | 2.0 | g |
| material | brass | | | | |
| terminal | wire leads | | | | |
| operating temperature | | -20 | | 70 | °C |
| storage temperature | | -30 | | 80 | °C |
| RoHS | yes | | | | |

Notes: 1. All specifications measured at 5~35°C, humidity at 45~85%, under 86~106kPa pressure, unless otherwise noted.

MECHANICAL DRAWING

units: mm tolerance: ±0.5 mm

wire: UL1571 LF 32 AWG

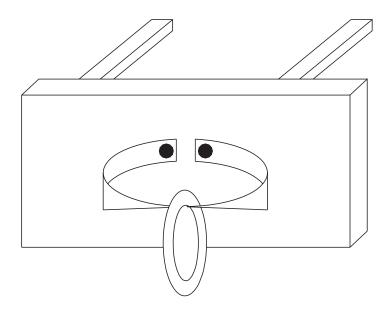


MEASURING METHOD

Resonant Frequency / Resonant Impedance

The piezo electric diaphragm shall be clamped at a node point as shown in the following figure to be free from any mechanical stress, and measured its resonant frequency and resonant impedance by using vector impedance analyzer or equivalent.

When the input frequency is swept within 100 Hz to 7 kHz, the resonant frequency is defined as the frequency where the impedance shows the minimum value, and this impedance shall be the resonant impedance.



Static Capacitance

The electrostatic capacitance shall be measured at 1.0 kHz by using LCR meter HP4194A(H.P.) or equivalent. This part shall be clamped in the same way as the measurement of resonant frequency and resonant impedance as mentioned above.

Additional Resources: Product Page | 3D Model

CUI Devices | MODEL: CEB-27D44 | DESCRIPTION: PIEZOELECTRIC DIAPHRAGM date 05/13/2020 | page 3 of 3

REVISION HISTORY

| rev. | description | date |
|------|-----------------|------------|
| 1.0 | initial release | 07/28/2006 |
| 1.01 | brand update | 05/13/2020 |

The revision history provided is for informational purposes only and is believed to be accurate.

CUI DEVICES

CUI Devices offers a one (1) year limited warranty. Complete warranty information is listed on our website.

CUI Devices reserves the right to make changes to the product at any time without notice. Information provided by CUI Devices is believed to be accurate and reliable. However, no responsibility is assumed by CUI Devices for its use, nor for any infringements of patents or other rights of third parties which may result from its use.

CUI Devices products are not authorized or warranted for use as critical components in equipment that requires an extremely high level of reliability. A critical component is any component of a life support device or system whose failure to perform can be reasonably expected to cause the failure of the life support device or system, or to affect its safety or effectiveness.