soberton inc. **SP DYNAMIC SPEAKER UNIT**

Acoustic Product Specification

Product Number: SP-7721



Release | Revision: A/2017

CONTENTS

This document contains the technical specifications for the dynamic speaker unit.

Page 1

Speaker Electroacoustic Characteristics

General Specifications

Page 2 **Reliability Tests**

Page 3 Measuring Method (Speaker Mode)

Block Diagram for Measurement Method

Sound Pressure Level

92±3dB (0.1W/0.1M) @AVE 0.6KHz, 0.8KHz, 1.0KHz, 1.2KHz Measuring conditions and procedures shown in Fig 1 & Fig 2

Frequency Response Curve

As shown in Figure 3

Resonance Frequency

400±20% Hz

Input Power (Nominal and Maximum)

Rated Noise Power: 1.0W

Short Term Max Power: 2.0W

Frequency Range

F0~4KHz

Buzz, Rattle, Etc

Not audible from F0 to 20KHz with 2.83V sine wave input

Polarity

When positive voltage is applied to the terminal marked (+), diaphragm should be moved to the front.

Magnet

Rare earth permanent (NdFeB) magnet φ 32x18x6mm

AC Impedance

 $8\Omega \pm 15\%$

Distortion

Less Than 5% @1KHz Input Rated Power 1W

Dimension

Ø77.0 x 21.0mm

General Specifications

Operating Temperature Range

-20°C~+65°C

Storage Temperature Range

-30°C ~ +80°C

Page 4 Frequency Response Curve

Page 5 Dimensions

Page 6 Packing

Standard Test Conditions

Temperature 5°C~35°C

Relative Humidity 45%~85%(RH)

Air Pressure 860 mbar ~ 1060 mbar

IP Level

No rating

www.soberton.com



1

soberton inc. **SP DYNAMIC SPEAKER UNIT**

Acoustic Product Specification

Product Number: SP-7721



Release | Revision: A/2017

CONTENTS

This document contains the technical specifications for the dynamic speaker unit.

Page 1

Speaker Electroacoustic Characteristics

General Specifications

Page 2 **Reliability Tests**

Page 3 Measuring Method (Speaker Mode)

Block Diagram for Measurement Method

Reliability Tests

The sound pressure as specified will neither deviate more than ±3dB from the initial value, nor have any significant damage after any of the following testing.

High Temperature Test

High Temperature +70±3°C

Duration 96 hours (leave 6 hours in normal temperature and then check)

Low Temperature Test

Low Temperature -30±3°C

Duration 96 hours (leave 6 hours in normal temperature and then check)

Humidity Test

Temperature +30±3°C

Relative Humidity 92%~95%

Duration 96 hours (leave 3 hours in normal temperature and then check)

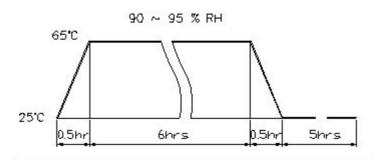
Vibration

10Hz ~ 55Hz ~ 10Hz sine wave sweep 15 minute 5G(constant)

X, Y, Z 3 directions, 2 hours each, total 6 hours

Temperature Cycle Test

The part will be subjected to 5 cycles. One cycle shall be 6 hours and consist of:



Drop Test

Drop the speakers contained in normal box onto the board 40mm thick 10 times from the height of 75cm

Load Test

Rate Power White Noise is applied for 24 hours at room temp

Page 4 Frequency Response Curve

Page 5 Dimensions

Page 6 Packing

Lead Wire Pull Strength

The pull force will be applied to double lead wire

Horizontal 3.0N(0.306kg) for 30 seconds

2.0N(0.204kg) for 30 seconds Vertical

www.soberton.com



ntl soberton inc. **SP DYNAMIC SPEAKER UNIT**

Acoustic Product Specification

Product Number: SP-7721



Release | Revision: A/2017

CONTENTS

This document contains the technical specifications for the dynamic speaker unit.

Page 1

Speaker Electroacoustic Characteristics

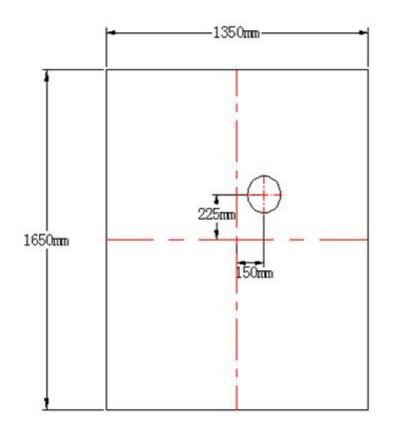
General Specifications

Page 2 **Reliability Tests**

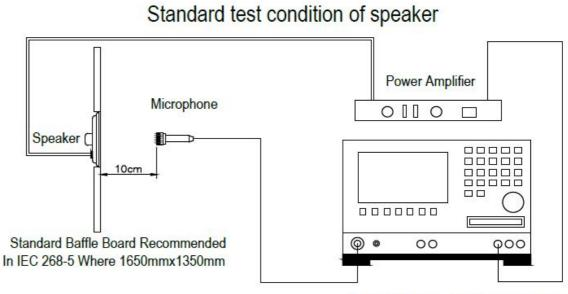
Page 3 Measuring Method (Speaker Mode)

Block Diagram for Measurement Method

Measuring Method (Speaker Mode) (Fig. 1)



Block Diagram for Measurement Method (Fig. 2)



Audio Analyzer JHDS Type 6160S

Page 4 Frequency Response Curve

Page 5 Dimensions

Page 6 Packing

www.soberton.com



нЦ soberton inc. **SP DYNAMIC**

SPEAKER UNIT

Acoustic Product Specification

Product Number: SP-7721



Release | Revision: A/2017

CONTENTS

This document contains the technical specifications for the dynamic speaker unit.

Page 1 Speaker Electroacoustic Characteristics

General Specifications

Page 2 **Reliability Tests**

Page 3 Measuring Method (Speaker Mode)

Block Diagram for Measurement Method

Frequency Response Curve (Fig. 3)

The swept sine-wave frequency response of a loudspeaker should ideally not deviate more than indicated.



Page 4 Frequency Response Curve

Page 5 Dimensions

Page 6 Packing

www.soberton.com



4

soberton inc.

Acoustic Product Specification

Product Number: SP-7721



Release | Revision: A/2017

CONTENTS

This document contains the technical specifications for the dynamic speaker unit.

Page 1

Speaker Electroacoustic Characteristics

General Specifications

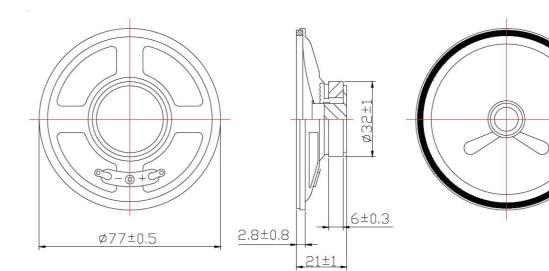
Page 2 Reliability Tests

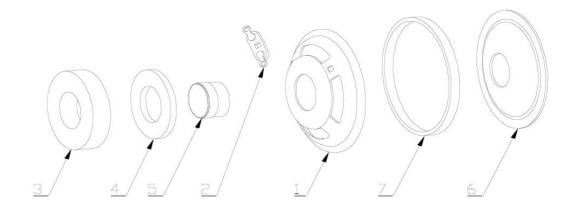
Page 3 Measuring Method (Speaker Mode)

Block Diagram for Measurement Method

Dimensions

Tolerance: ±0.5 (unit: mm)





No.	Part Name	Material	Quantity
1	Frame	SPCC	1
2	PCB Terminal	Paper + metal	1
3	Magnet	NdFeB	1
4	Plate	SPCC	1
5	Voice Coil	Paper + Cu	1

Method				
Page 4	6	Diaphragm	Paper	1
Frequency Response Curve	7	Gasket	Paper	1
Page 5 Dimensions				
Page 6 Packing				

www.soberton.com



111 soberton inc. **SP DYNAMIC SPEAKER UNIT**

Acoustic Product Specification

Product Number: SP-7721



Release | Revision: A/2017

CONTENTS

This document contains the technical specifications for the dynamic speaker unit.

Page 1 Speaker Electroacoustic Characteristics

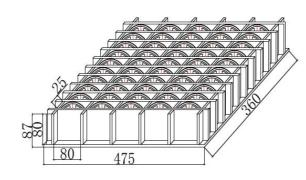
General Specifications

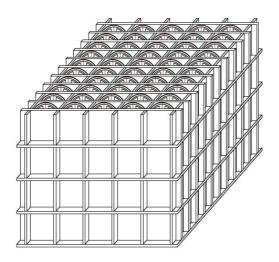
Page 2 **Reliability Tests**

Page 3 Measuring Method (Speaker Mode)

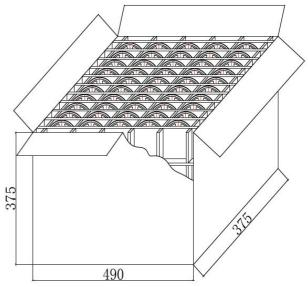
Block Diagram for Measurement Method

Packing





- 1.Each clapboard 50pcs, each carton 4 clapboards, 200pcs/carton
- N.W: 11 KG, G.W:13 KG
- 2.Corrugated paper: 475*360mm 1 pcs
- 3.Carton size:490*375*375mm 1 pcs



Page 4 Frequency Response Curve

Page 5 Dimensions

Page 6 Packing

www.soberton.com



6