



AVX extends their board-to-board right angle connectors with a new 2mm pitch version 9155-700, an addition to the existing versions 9155-300 with a 3mm pitch and 9155-500 with a 2.5mm pitch. This new connector is offered in 2 to 6 contact positions and rated at 2 Amps for the 2-4 way versions or 1.5 Amps for the 5-6 way versions. The connector's design is small and compact in order to minimize its profile, yet remain stable while having a contact point at 2.10mm above the PCB.

The stability comes from extra SMT anchor brackets. In addition to existing versions, the new connector has two options without or with locating bosses, providing even better mechanical stability on the PCB.

The complete family of connectors 9155 series from AVX offer all the same advantages : Ultra reliable and robust gold plated beryllium copper contacts provide high integrity connections in harsh environments, with 5000 mating operations, high temperature nylon plastic for RoHS soldering.

APPLICATIONS

- Handheld/portable devices requiring docking or cradle charging
- Patient monitoring or portable medical electronics
- Industrial devices requiring pluggable or programming modules
- Internet appliances requiring battery back-up

FEATURES AND BENEFITS

- Simple designed compact 2mm pitch right angle connector up to 6 positions
- Gold plated BeCu contacts provide high electrical and mechanical performance over 5000 mating cycles
- Two anchor brackets for mechanical stability
- Optional plastic locating bosses with SMT anchor tabs maximizes the mechanical stability of the connector in harsh conditions

ELECTRICAL

 Current Rating: 2p-4p: 2.0 Amps, 5p-6p: 1.5 Amps
Voltage Rating: 125 VAC

ENVIRONMENTAL

• Operating Temperature: -40°C to +125°C

MECHANICAL

- Insulator Material: Glass-Filled Nylon 46; UL94V0
- Contact Material: Beryllium Copper
- Plating: Gold over Nickel, Tin leads
- Durability: 5000 Cycles

00

HOW TO ORDER



91	DD		
Ser	ries		

No of Ways			
Code		Qty Per Reel	
	Ways	Without Boss	With Boss
002	2	1000	1000
003	3	1000	1000
004	4	1000	1000
005	5	1000	1000
006	6	1000	1000

00X

7)	X	
-	_	

Standard Battery Connector

Code Description	Operating Height	Boss
741 Battery Connector Right Angle	or 4.00mm	No
742 Battery Connector Right Angle	^{or} 4.00mm	Yes

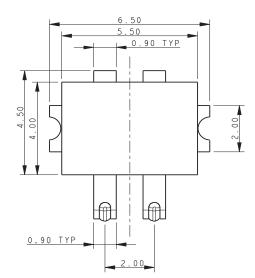
Plating Option 6 = 0.4µm Selective Gold,

Pure Tin Tail 8 = 0.8µm Selective Gold, Pure Tin Tail

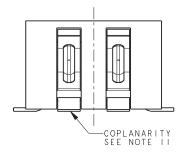


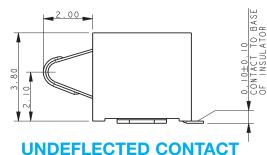


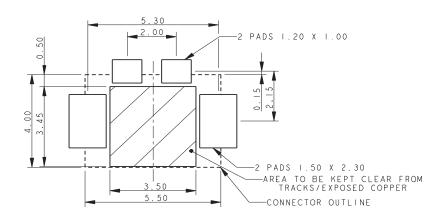
2 WAY BATTERY CONNECTOR – RIGHT ANGLE 2MM PITCH – WITHOUT BOSS



CONTACT NOSE RETAINED ANTI-SNAG FEATURE







SUGGESTED PCB LAYOUT

NOTES:

- 1. GENERAL TOLERANCE ± 0.20 UNLESS OTHERWISE STATED.
- FOR FULL PRODUCT SPECIFICATION REFER TO AVX SPEC 201-01-203.
- 3. FOR MATING PAD DETAILS REFER TO PAGE 13.
- 4. PACKING DETAILS ON PAGE 12.
- 5. INSULATOR MATERIAL: GLASS FILLED NYLON 46, UL94 V-0, COLOR BLACK.
- 6. CONTACT MATERIAL: BERYLLIUM COPPER.
- 7. CONTACT PLATING; SELECTIVE GOLD OVER NICKEL, PURE TIN ON TAILS.
- 8. BRACKET MATERIAL; PHOSPHOR BRONZE.
- 9. BRACKET PLATING; PURE TIN OVER NICKEL.
- 10. NOMINAL CONTACT FORCE 90 GRAMS AT 1.50 DEFLECTION.
- 11. COPLANARITY OF ALL CONTACT TAILS AND PADS 0.10MM MAXIMUM.

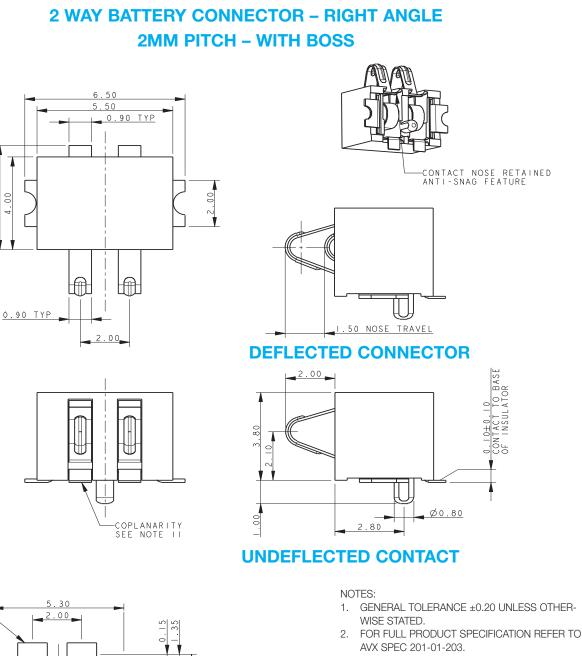
KUCCERA available online at www.avx.com/disclaimer/ by reference and should be reviewed in full before placing any order.

7

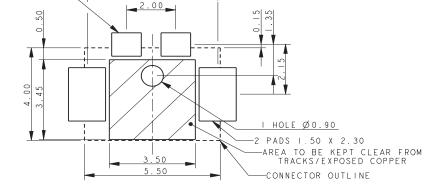
50

Þ

¥.



- 3. FOR MATING PAD DETAILS REFER TO PAGE 13.
- 4. PACKING DETAILS ON PAGE 12.
- 5. INSULATOR MATERIAL: GLASS FILLED NYLON 46, UL94 V-0, COLOR BLACK.
- 6. CONTACT MATERIAL: BERYLLIUM COPPER.
- 7. CONTACT PLATING; SELECTIVE GOLD OVER NICKEL, PURE TIN ON TAILS.
- 8. BRACKET MATERIAL; PHOSPHOR BRONZE.
- 9. BRACKET PLATING; PURE TIN OVER NICKEL.
- 10. NOMINAL CONTACT FORCE 90 GRAMS AT 1.50 DEFLECTION.
- 11. COPLANARITY OF ALL CONTACT TAILS AND PADS 0.10MM MAXIMUM.

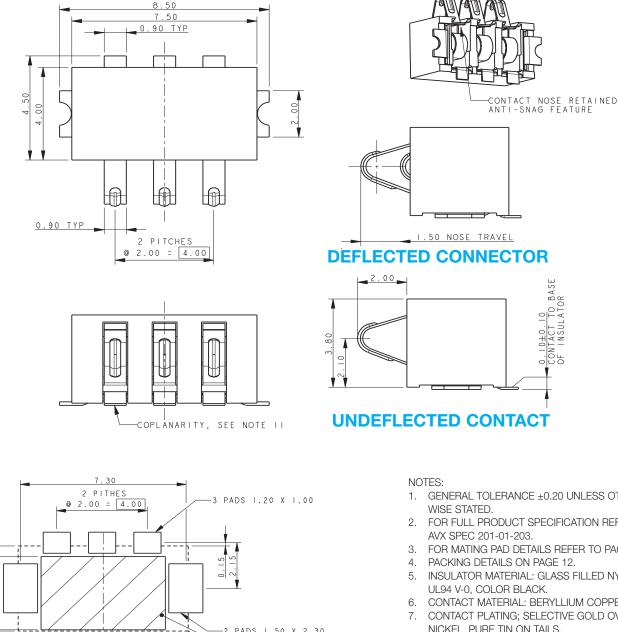


SUGGESTED PCB LAYOUT

2 PADS







50 . 00 45 -2 PADS 1.50 X 2.30 AREA TO BE KEPT CLEAR FROM TRACKS/EXPOSED COPPER 5.50 CONNECTOR OUTLINE 7.50

SUGGESTED PCB LAYOUT

1. GENERAL TOLERANCE ±0.20 UNLESS OTHER-

OR OR

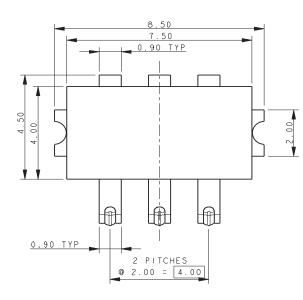
0.10±0.10 CONTACT TO E OF INSULATOF

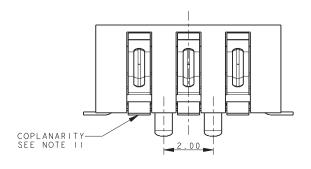
- FOR FULL PRODUCT SPECIFICATION REFER TO AVX SPEC 201-01-203.
- FOR MATING PAD DETAILS REFER TO PAGE 13.
- 4. PACKING DETAILS ON PAGE 12.
- INSULATOR MATERIAL: GLASS FILLED NYLON 46, UL94 V-0, COLOR BLACK.
- CONTACT MATERIAL: BERYLLIUM COPPER.
- CONTACT PLATING; SELECTIVE GOLD OVER NICKEL. PURE TIN ON TAILS.
- 8. BRACKET MATERIAL; PHOSPHOR BRONZE.
- 9. BRACKET PLATING; PURE TIN OVER NICKEL
- 10. NOMINAL CONTACT FORCE 90 GRAMS AT 1.50 DEFLECTION.
- 11. COPLANARITY OF ALL CONTACT TAILS AND PADS 0.10MM MAXIMUM.

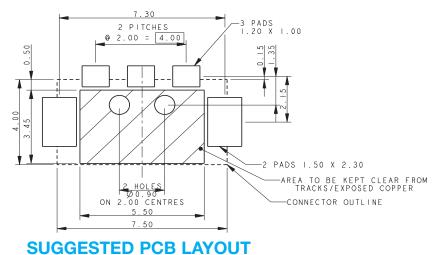
KUDCER3 | The Important Information/Disclaimer is incorporated in the catalog where these specifications came from or available online at www.avx.com/disclaimer/ by reference and should be reviewed in full before placing any order. ANAX (



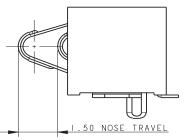




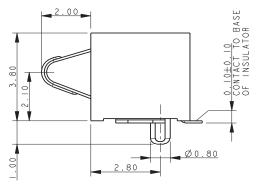








DEFLECTED CONNECTOR



UNDEFLECTED CONTACT

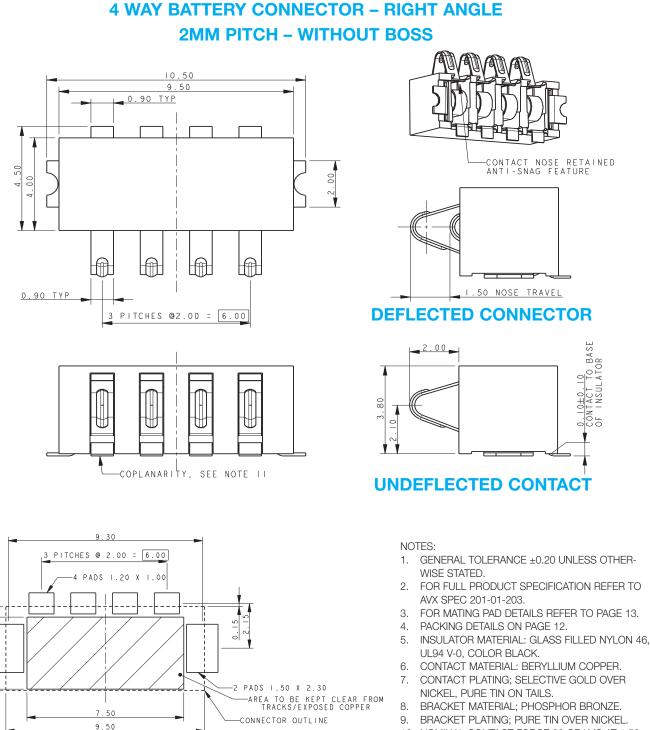
NOTES:

- 1. GENERAL TOLERANCE ±0.20 UNLESS OTHER-WISE STATED.
- 2. FOR FULL PRODUCT SPECIFICATION REFER TO AVX SPEC 201-01-203.
- 3. FOR MATING PAD DETAILS REFER TO PAGE 13.
- 4. PACKING DETAILS ON PAGE 12.
- INSULATOR MATERIAL: GLASS FILLED NYLON 46, UL94 V-0, COLOR BLACK.
- 6. CONTACT MATERIAL: BERYLLIUM COPPER.
- 7. CONTACT PLATING; SELECTIVE GOLD OVER NICKEL, PURE TIN ON TAILS.
- 8. BRACKET MATERIAL; PHOSPHOR BRONZE.
- 9. BRACKET PLATING; PURE TIN OVER NICKEL.
- 10. NOMINAL CONTACT FORCE 90 GRAMS AT 1.50 DEFLECTION.
- 11. COPLANARITY OF ALL CONTACT TAILS AND PADS 0.10MM MAXIMUM.



<u>10</u> To base ator

0.10±0.10 Contact T OF INSULA



- 10. NOMINAL CONTACT FORCE 90 GRAMS AT 1.50 DEFLECTION.
- 11. COPLANARITY OF ALL CONTACT TAILS AND PADS 0.10MM MAXIMUM.

KUDCER3 | The Important Information/Disclaimer is incorporated in the catalog where these specifications came from or available online at www.avx.com/disclaimer/ by reference and should be reviewed in full before placing any order. ANAX (

0.50

45

SUGGESTED PCB LAYOUT

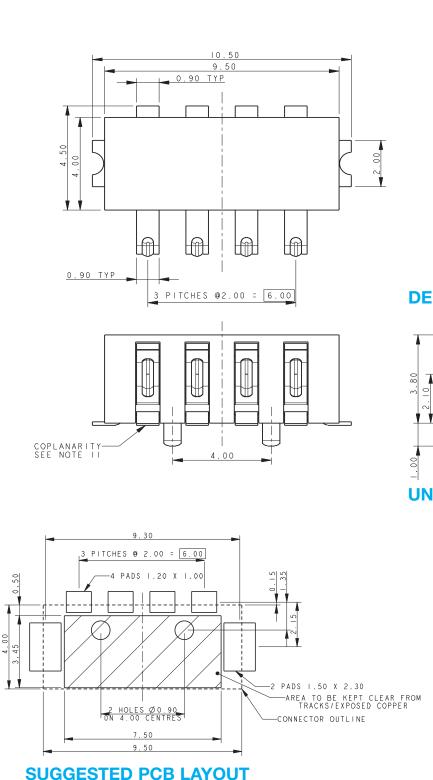
00

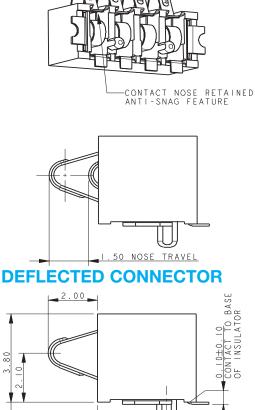
4 WAY BATTERY CONNECTOR – RIGHT ANGLE 2MM PITCH – WITH BOSS



Ч

Ø0.80





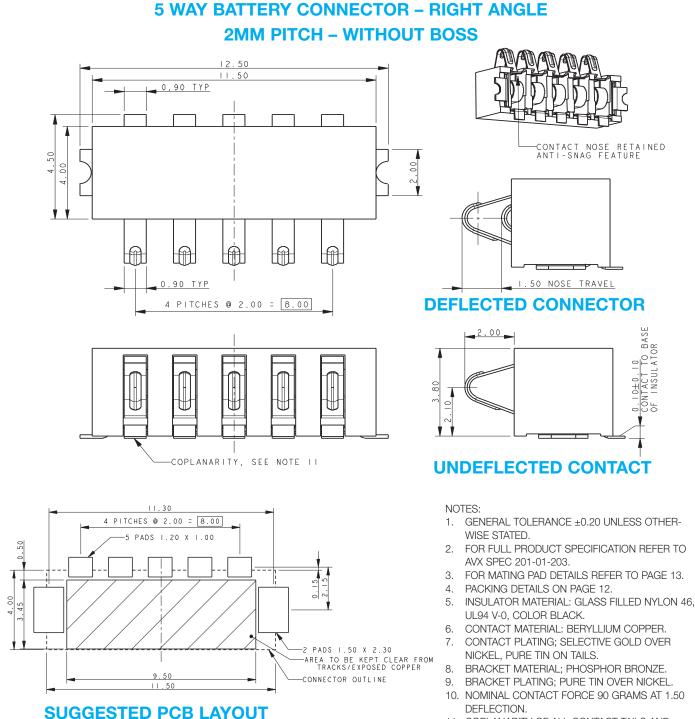
UNDEFLECTED CONTACT

2.80

NOTES:

- 1. GENERAL TOLERANCE ±0.20 UNLESS OTHER-WISE STATED.
- 2. FOR FULL PRODUCT SPECIFICATION REFER TO AVX SPEC 201-01-203.
- 3. FOR MATING PAD DETAILS REFER TO PAGE 13.
- 4. PACKING DETAILS ON PAGE 12.
- 5. INSULATOR MATERIAL: GLASS FILLED NYLON 46, UL94 V-0, COLOR BLACK.
- 6. CONTACT MATERIAL: BERYLLIUM COPPER.
- CONTACT PLATING; SELECTIVE GOLD OVER 7. NICKEL, PURE TIN ON TAILS.
- 8. BRACKET MATERIAL; PHOSPHOR BRONZE.
- 9. BRACKET PLATING; PURE TIN OVER NICKEL
- 10. NOMINAL CONTACT FORCE 90 GRAMS AT 1.50 DEFLECTION.
- 11. COPLANARITY OF ALL CONTACT TAILS AND PADS 0.10MM MAXIMUM.

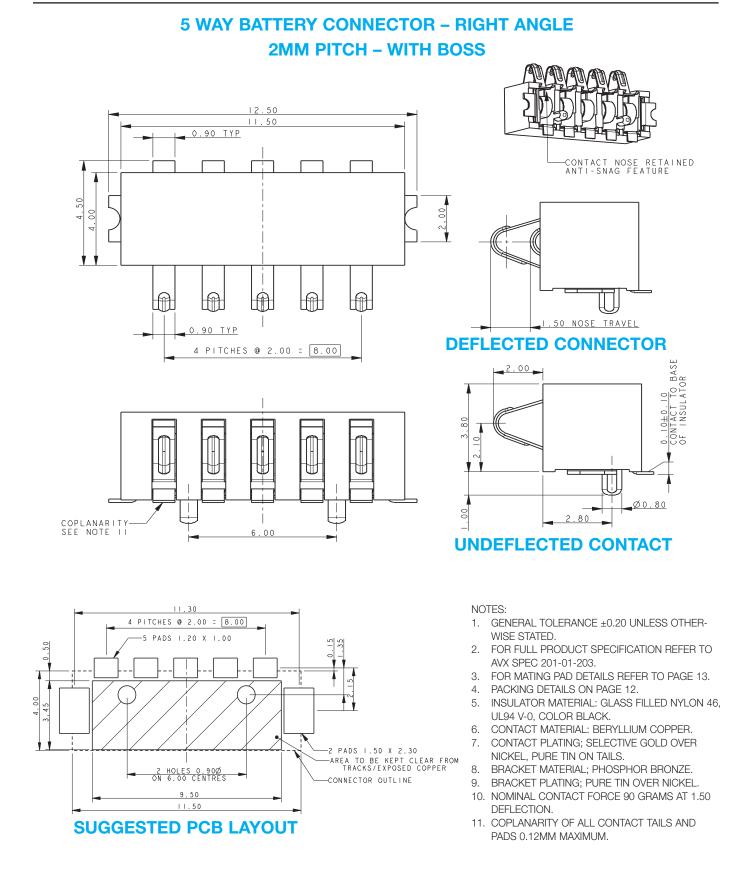




11. COPLANARITY OF ALL CONTACT TAILS AND PADS 0.12MM MAXIMUM.

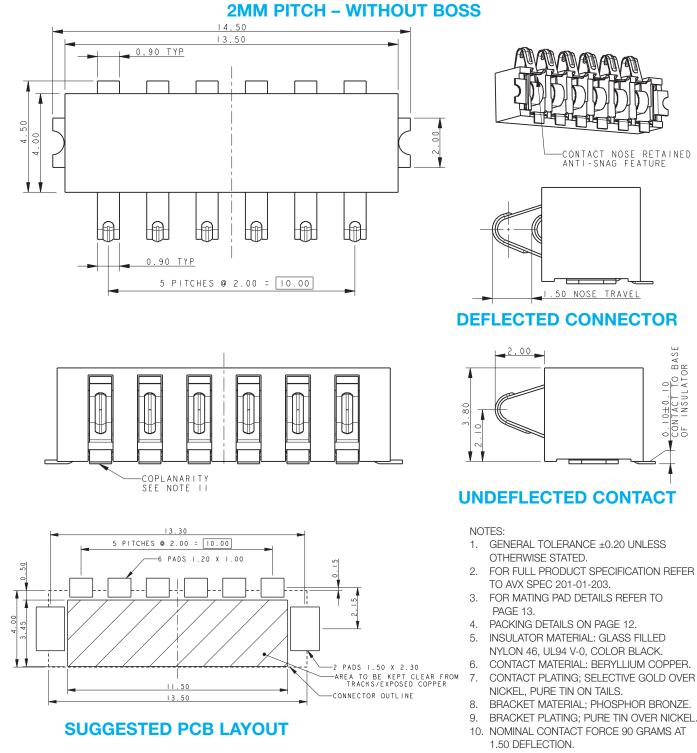
KUCCERA available online at www.avx.com/disclaimer/ by reference and should be reviewed in full before placing any order.





011717



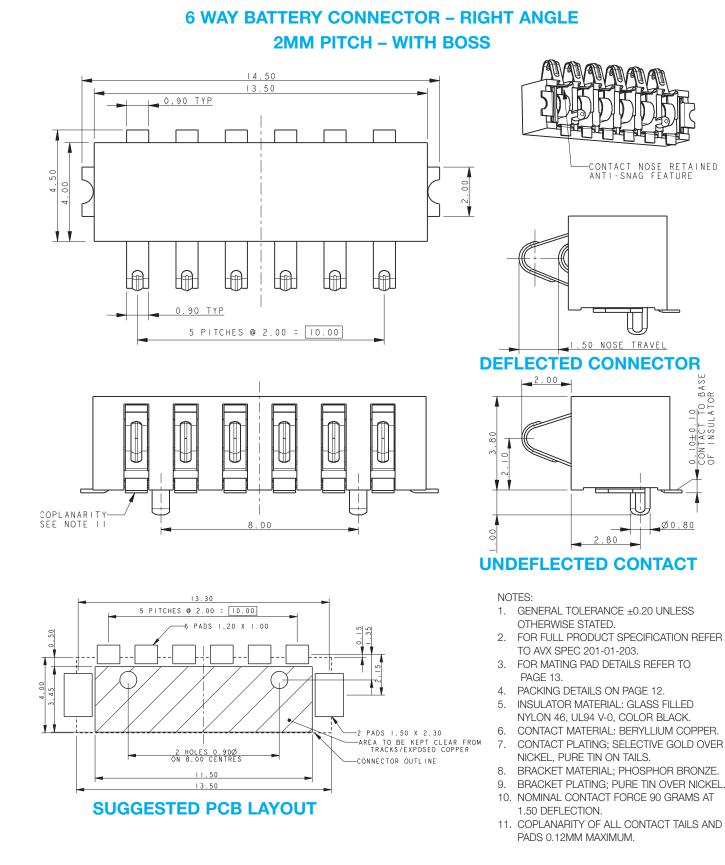


6 WAY BATTERY CONNECTOR – RIGHT ANGLE

11. COPLANARITY OF ALL CONTACT TAILS AND PADS 0.12MM MAXIMUM.

KUDEERA The Important Information/Disclaimer is incorporated in the catalog where these specifications came from or available online at www.avx.com/disclaimer/ by reference and should be reviewed in full before placing any order.





K K

011717

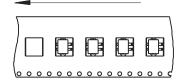
KUDEERA The Important Information/Disclaimer is incorporated in the catalog where these specifications came from or available online at www.avx.com/disclaimer/ by reference and should be reviewed in full before placing any order.



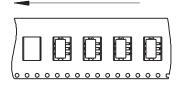
NOTE 2

PACKING DETAILS

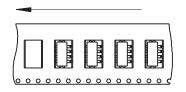




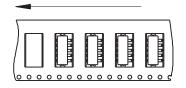
No of Ways	2
REEL OTY	1000 without Boss
	1000 with Boss
TAPE WIDTH	24mm
POCKET PITCH	12mm



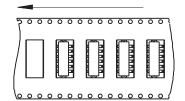
No of Ways	3
REEL OTY	1000 without Boss
	1000 with Boss
TAPE WIDTH	24mm
POCKET PITCH	12mm



No of Ways	4
REEL OTY	1000 without Boss
	1000 with Boss
TAPE WIDTH	24mm
POCKET PITCH	12mm



No of Ways	5
REEL QTY	1000 without Boss
	1000 with Boss
TAPE WIDTH	24mm
POCKET PITCH	12mm



No of Ways	6
REEL OTY	1000 without Boss
	1000 with Boss
TAPE WIDTH	32mm
POCKET PITCH	12mm

NOTES: 1. PARTS TO BE PACKED ON 330MM REELS. 2. COMPONENT ORIENTATION SHOWN.

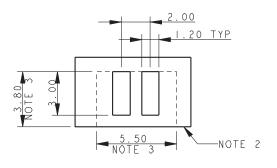
12

KUDEERA Available online at www.avx.com/disclaimer/ by reference and should be reviewed in full before placing any order.

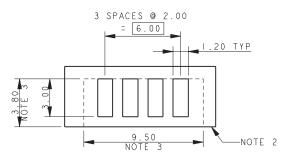


2MM PITCH RIGHT ANGLE – MATING PADS

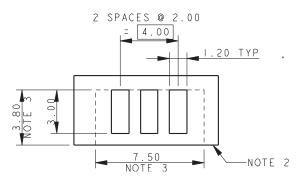
2 WAY - MATING PADS



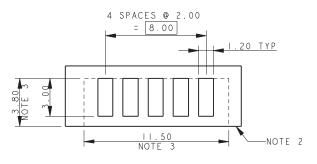
4 WAY – MATING PADS



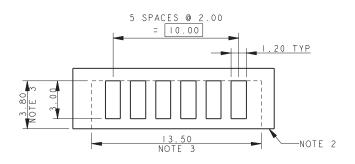
3 WAY - MATING PADS



5 WAY - MATING PADS



6 WAY – MATING PADS



NOTES:

1. SUGGESTED MATING PADS FOR RIGHT ANGLE BATTERY CONNECTORS.

2. TOP SURFACE OF HORIZONTAL PCB/BASE OF CONNECTOR.

3. PREFERED PLATING ON PADS, GOLD OVER NICKEL.